Special Features: Telecomputing On VIC & 64

# COMPUTE'S \$2.00 September 1983 Issue 3 Vol. 1, No. 3 63380 \$2.50 in Canada COMPUTE S \$2.00 September 1983 Issue 3 Vol. 1, No. 3 63380 \$2.50 in Canada

For Owners And Users Of Commodore VIC-20" And 64" Personal Computers

### **POTHOLES**

A game of skill and action for the VIC and 64



Only the very best drivers can maneuver their car through the potholed streets while being chased by the relentless Street Commissioner.

### 2 Great Games In This Issue!



### News From The Summer Consumer Electronics Show: More Software, Lower Prices

### **How To Use Function Keys**

By themselves, they do nothing. But they can be made to do almost anything — with a few simple programming techniques. Here's how to put those four special function keys for VIC and 64 to work.


### States And Capitals Tutor:

A Complete Educational Program For Youngsters – VIC-20 And 64 Versions Is Bangor the capital of Maine? Or is it Augusta? Then again, Augusta could

be the capital of South Carolina...or is that Columbio? With "States & Capitals Tutor" you can learn to be sure.

Also In This Issue
Inside View: The
Programmer Behind
Temple of Apshai
Simple Answers To
Common Questions
HOTWARE: This
Month's Best Sellers
Machine Language
For Beginners

# Broderbund AMERICA'S FAVORITE COMPUTER GAMES



### **Now for the Commodore 64**



CHOPLIFTER!™ It's the best selling game ever for the Apple. In its Atari 400/800 version, it zoomed to the top of the charts. Now CHOP-LIFTER!™ is available for the Commodore 64.

Your challenge is to rescue peace-conference delegates held hostage behind enemy lines. Amid heavy fire from

tanks, missiles and planes, you heroically maneuver your daredevil chopper. You'll need all your courage and skill to survive against treacherous odds. The game's remarkable graphics and realistic joystick control won't let you give up. After all, world peace rests in your hands!

Ask your nearest Brøderbund dealer for a sneak preview of Choplifter!™ and our other Commodore 64 games; David's Midnight Magic,™ Seafox,™ and Serpentine.™

### And for VIC-20 owners, too.



A.E.™ A runaway best-seller for the Apple II and the Atari 400/800, is a winner for VIC-20.

Giant robot stingrays designed to fight pollution have run amok and are attacking in waves from the sky. A.E.™ ("stingray" in Japanese) is a graphic masterpiece, with screen after screen of

spectacular 3-D effects. The arcade-style action is masterful too, as you launch your remotely-triggered missiles and detonate them precisely to coincide with the swooping, diving, constantly changing flight patterns of the deadly A.E.'s!

Ask your nearest Brøderbund dealer for a sneak preview of A.E.™ and our other VIC-20 games: Martian Raider,™ Multi-Sound Synthesizer,™ Seafox,™ Shark Trap,™ and Sky Blazer.™



Brøderbund Software 1938 Fourth Street San Rafael, CA 94901



trademarks of Afail, Inc., Apple Computer Inc., Commodore Electronics, Ltd., and International Business Machines Corp. respectively.

(carridge versions shown)



# Professional Quality Checkbook: CILCULATED SECTION OF THE PROPERTY OF THE PRO

Now you have the power of a professional quality Check Register System. Maintain multiple checking accounts, complete with full checkbook reconciliation and 16 budget categories. Change or delete any check, check or deposit amount, or deduction and CheckEase! will automatically update all balance figures. Review checks forward, backward or by check number. Configure for RS232 or compatable Commodore printer. Post checks as they clear the bank. Upgrade data from cassette to disk. Print by check number, category or if item is tax deductable. Commodore 64 and VIC-20 users can even save months worth of check data in a format compatable with Commodore's Personal Finance package for later analyzation.

**\$24.95** cassette (VIC-20 min. 8K)

**\$29.95** cassette: Commodore 64, \*Atari 400<sup>®</sup>/800<sup>®</sup>/1200 XL<sup>®</sup>

**\$34.95** disk: Commodore 64, \*Atari 400®/800®/1200 XL®, \*IBM PC, \*APPLE II/IIplus/IIe®



**Available at finer Software Stores everywhere.** Available fourth quarter 1983. Or Call (213) 501-5845 for the name of your local dealer or distributor.



T&F Software Company 10902 Riverside Drive / North Hollywood, California 91602. (213)501-5845


\*COPYRIGHT 1983 BY GMS SYSTEMS. CHECKEASE! IS A TRADEMARK OF GMS SYSTEMS LICENCED TO T&F SOFTWARE. VIC.20, COMMODORE 61, PERSONAL FINANCE, ATARI 400, ATARI 800, ATARI 1200 XL., APPLE II, APPLE II PLUS, APPLE II E, AND IBM PC ARE REGISTERED TRADEMARKS OF THEIR RESPECTIVE COMPANIES.

# SPINNAKER'S LINE OF EARLY LEARNING GAMES IS GROWING AS FAST AS YOUR CHILD'S MIND.

Watching your kids grow up is a lot of fun. But making sure their minds grow as fast as their bodies is even more rewarding. That's where we can help. With a growing line of Early Learning Programs that are not only lots of fun to play, but also educational.

Some of the games you see on these two pages help exercise your child's creativity. Others help improve vocabulary and spelling skills. While others improve your child's writing and reading abilities. And all of them help your child understand how to use the computer.

So if you're looking for computer programs that do more than just "babysit" for your kids, read on. You'll find that our Early Learning Programs are not only compatible with Apple, Atari, IBM and Commodore 64<sup>TM</sup> computers, but also with kids who like to have fun.





### RHYMES& RIDDLES™ come to life. Ages 5 to 9.

RHYMES & RIDDLES
will delight your children. Because when
they successfully complete the rhymes,
riddles, and famous
sayings on the
screen,they'll see
them come to life-with music



and colorful pictures.

And RHYMES & RIDDLES not only teaches children the correct lyrics to nursery rhymes and famous sayings. It also helps kids learn to read and spell while they're having fun! That's why

parents like RHYMES & RIDDLES, too!

### KINDERCOMP.™ Numbers, shapes, letters, words and drawings make fun. Ages 3 to 8.

KINDERCOMP is a game that allows very young children to start learning on the computer. It's a collection of learning exercises that ask your children to match

shapes and letters, write their names, draw pictures, or fill in missing numbers. And KINDER-COMP will delight kids with color-



ful rewards, as the screen comes to life when correct answers are given.

As a parent, you can enjoy the fact that

your children are having fun while improving their reading readiness and counting skills.





### FACEMAKER™ makes faces fun. Ages 4 to 12.

FACEMAKER lets children create their own funny faces on the screen. Once a face is completed, your children will giggle with delight as they make it do all kinds

> of neat things: wink, smile, wiggle its ears, or whatever their imagination desires.




Plus, FACEMAKER helps children become comfortable with computer fundamentals such as: menus, cursors, the return key, the space bar, simple programs, and graphics. FACEMAKER


won't make parents frown because their children will have fun making friends with the computer.





### CREATIVE SOFTWARE

- the #1\* independent VIC-20 full-line software publisher in the U.S. – is proud to announce 4 new Game Cartridges & 5 Home Applications for the COMMODORE 64.














THIS GAME IS ALSO AVAILABLE FOR THE VIC-20.

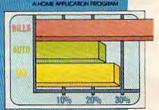
\*Based on survey of distributors and retailers. Copyright 1983 by Creative Software. All rights reserved. "VIC-20," "COMMODORE" and "COMMODORE 64" are trademarks of COMMODORE ELECTRONICS, LTD.

### CAR COSTS






### HOUSEHOUD FUR



### HOME INVENTORY





These Home Application Programs are also available for the VIC-20.

ment start and design in an installar start after	
FEATURES	
Telecomputing Today Tom R. Halfhill  Telecomputing Glossary  Commodore's Nationwide Party Line John Blackford  Commodore Bulletin Boards Compiled By Kathy Yakal  News From The Summer Consumer Electronics Show:	*
More Software, Lower Prices Tom R. Halfhill	*
GAMES	
Demon Star For VIC And 64 Stan McDaniel	V/64 V/64
REVIEWS	
Terminal-40 For VIC Harvey B. Herman         92           VICmodem For VIC And 64 Harvey B. Herman         94	V V/64
EDUCATION/HOME APPLICATIONS	
Computing For Kids: A Robot Inside Your Computer Fred D'Ignazio 74 Checkbook Reporter Glen E. Sparks 80 States & Capitals Tutor For VIC And 64 Enoch L. Moser 82 MiniTerm-20 Donald L. Stoner 86 TeleTerm 64 Gregg Peele 89	* V/64 V/64 V
PROGRAMMING	
The Beginner's Corner: POKEing Graphics C. Regena38Machine Language For Beginners Richard Mansfield44Power BASIC: 64 Searcher David W. Martin102Hints & Tips: Better Commodore INPUT Mark Walsh104Using The Function Keys: A BASIC Tutorial Charles Brannon106	V/64 V/64 64 V/64 V/64
DEPARTMENTS	
The Editor's Notes Robert Lock6Gazette Feedback Editors & Readers10Simple Answers To Common Questions Tom R. Halfhill18HOTWARE: This Month's Best Sellers Kathy Yakal58VICreations: Understanding Random Numbers Dan Carmichael7864 Explorer: Single-Drive Disk Copying, Part 2 Larry Isaacs96	* * * V 64
PROGRAM LISTINGS	
A Beginner's Guide To Typing In Programs 110 How To Type In COMPUTE!'s Gazette Programs 111 Program Listings 113 Bug Swatter: Modifications & Corrections 125	* *
Product Mart         126           Advertisers Index         128	
*- Convert N=VIC 20 AA = Convert date 44	

<sup>\*=</sup> General, **V**=VIC-20, **64**= Commodore 64.

COMPUTE!'s Gazette is published twelve times each year by COMPUTE! Publications, Inc., Post Office Box 5406, Greensboro, NC 27403 USA. Phone (919)275-9809. Editorial offices are located at 505 Edwardia Drive, Greensboro, NC 27409. Domestic subscriptions: 12 issues, \$20. Send subscription orders or change of address (P.O. Form 3579) to Circulation Dept., COMPUTE!'s Gazette, P.O. Box 5406, Greensboro, NC 27403. Second class application pending at Greensboro, NC 27403 and additional mailing offices. Entire contents copyright € 1983 by COMPUTE! Publications, Inc. All rights reserved. ISSN 0737-3716.

### THE EDITOR'S

### notes

We're off and growing! This issue our press run exceeds 200,000, and a strong fall selling season looms ahead. Our initial newsstand sales have been extremely gratifying, and we want to thank all of you who have participated in the first three issues as writers and readers.

Commodore's recent pricing moves in the area of software will escalate the current marketing battle between TI and Commodore. At the Consumer Electronics Show, Commodore introduced some significant new software and announced substantial price cuts in their software library. Watch for the continued availability of more and better software at more consumer-oriented price levels from both Commodore and outside vendors.

Elsewhere in this issue, Editor Tom Halfhill has an excellent report of the new products and strategies revealed at the CES.

Telecommunications today? This issue our featured theme explores the world of communication among computer users. We're quite interested in hearing from readers, on an ongoing basis, about your participation and projections for the future. Who knows, in the not too distant future, you may be able to dial up the current issue of *Gazette* programs and have them ready to run.

Now that many of you have had a two- or three-month exposure to COMPUTE!'s Gazette, we'd like to ask a few questions. Please use the Editor's Feedback card for your answers, or if you wish, drop us a letter. Are you happy with the mix of articles and programs we're presenting? Are the tutorials tutoring enough? Are you finding the applications useful? Finally, what do you feel about the placement of program listings in the back of the magazine? We'd certainly appreciate your input on some or all of these questions. Your feedback really is quite useful to us, and our in-house staff of superb writers and editors is helped by your comments.

Bits and Pieces: Management changes loom at Commodore? Software Division expands considerably. Outside vendors, well-known in other areas, now moving quickly to support Commodore VIC and 64 computers. Pre-Christmas season projects more and more higher end sophisticated applications software, especially for 64.

One last note: In order to accommodate several full-length feature articles this issue, we decided to omit the News and Products section. News and Products will resume in the October issue. Next month – The Anatomy of Computers, Telegaming, and a great deal more.

Robert Jock

**Editor In Chief** 



# "YOU WON'T BELIEVE YOUR EYES"




THRESHOLD,™



LUNAR LEEPER,TM



**CROSSFIRETM** 



CANNONBALL BLITZIM

### **ACTUAL VIC 20 SCREENS**

They said it couldn't be done. Boy, were they wrong!



You'll find the best graphics ever available for the Vic 20 in games that are already hits on the Apple and Atari. Think of it! Brilliant graphics and the fastest action this side of reality.

Survive wave after wave - 24 different levels - of intruding aliens in THRESHOLD. Rescue your space pals from the hungry LUNAR LEEPER™ and head for the eye. Save

your city from reincarnating invaders in CROSSFIRE.™ Evade a CANNON-BALL BLITZ™ to climb through three stages of action to defeat the Redcoats.

Sierra On-Line's assortment of the best, the brightest and the fastest. Believe it!

THRESHOLD,™ LUNAR LEEPER,™ CROSSFIRE™ and CANNONBALL BLITZ™: A whole new look for the Vic 20! Available at your local dealer.



### **COMPUTE!** Publications, Inc.

Editor in Chief/Publisher Robert C. Lock Publisher's Assistant Alice S. Wolfe Senior Editor Richard Mansfield Managing Editor Kathleen E. Martinek Art/Design Director Georgia Papadopoulos

### Editorial

Tom R. Halfhill, Gazette Editor; Orson Scott Card, Editor, COMPUTE! Books Division; Gail Walker, Production Editor; Ottis R. Cowper, Technical Editor; Charles Brannon, Program Editor; Tony Roberts, Assistant Managing Editor

### **Assistant Editors**

Dan Carmichael (Publications), John Blackford (Features), Stephen Levy (Books); Lance Elko (Publications), Kathy Yakal, Editorial Assistant (Features)

### **Programming Assistants**

Patrick Parrish, Gregg Peele, Jonathan Byrd

### Copy Editing/Proofreading

Juanita Lewis (Assistant), Becky Hall, Sarah Johnston, Linda Shaw

### **Administrative Staff**

Vicki Jennings, Laura MacFadden, Carol Eddy, Julia Fleming

### **Associate Editors**

Jim Butterfield (Toronto), Harvey Herman (Greensboro), Fred D'Ignazio (Roanoke), David Thornburg (Los Altos), Bill Wilkinson (Cupertino)

### Production

Irma Swain, Assistant Production Manager; De Potter, Mechanical Art Supervisor; Terry Cash, Typesetting

### **Artists**

Leslie Jessup, Cindy Mitchell (Publications), Janice Fary (Books); Todd Heimarck, Promotions Assistant; Harry Blair, Illustrator

### **Operations/Customer Service**

Carol Lock, Manager; Assistants: Patty Jones, Shannon Meyer; Dealer Coordinator, Fran Lyons; Assistants: Gail Jones, Sharon Minor

### **Customer Service Staff**

Chris Gordon, Dorothy Bogan, Cassandra Robinson, Chris Patty, Rhonda Savage, Lisa Flaharty, Anita Roop, Mary Sprague, Carol Dickerson, Sharon Sebastian, Jim Coward (Warehouse Manager), Larry O'Connor, Chris Cain, Dai Rees, Jack McConnell

### **Data Processing**

Leon Stokes, Manager; Joan Compton, Assistant

### Accounting

W. Jerry Day, Manager; Ellen Day, Bookkeeper; Assistants: Linda Miller, Doris Hall; Staff: Ruth Granger, Anna Harris, Emilie Covil, Anne Ferguson

### **Advertising Sales**

Andy Meehan, National Sales Manager; Patti Williams, Production Coordinator; Bonnie Valentino, Accounting Coordinator; Rosemarie Davis, Sales Assistant

### Sales Representatives

 Jerry Thompson
 415-348-8222

 Phoebe Thompson
 408-354-5553

 JoAnn Sullivan
 619-941-2313

 Ed Winchell
 213-378-8361

 Harry Blair
 919-275-9809

Jules E. Thompson, Inc. National and Canadian Sales Representatives 1290 Howard Avenue, Suite 303 Burlingame, CA 94010

Address all advertising materials to: Patti Williams, COMPUTE!'s Gazette, 505 Edwardia Drive, Greensboro, NC 27409

### Sales Offices, The Thompson Company

New England	617-720-1888
Mid-Atlantic	212-772-0933
Southeast	919-275-9809
Midwest	312-726-6047
Texas	713-731-2605
Northwest	408-354-5553
Northern CA	415-348-8222 or 408-354-5553
Southern CA	619-941-2313 or 213-378-8361
Nevada, Arizona	619-941-2313
New Mexico	213-378-8361
Colorado	303-595-9299

### COMPUTE! Publications, Inc. publishes

COMPUTE! COMPUTE! Books COMPUTE!'s Gazette

### **Corporate Office:**

505 Edwardia Drive, Greensboro, NC 27409

### **Mailing Address**

Post Office Box 5406, Greensboro, NC 27403

Telephone: 919-275-9809

Office Hours: 8:30 AM to 4:30 PM Monday-Friday

### President/Chief Executive Officer Robert C. Lock

Vice President of Finance W. Jerry Day Comptroller James M. Hurst

### Vice President and General Counsel

E. Norman Graham

**Executive Assistant Sonja Whitesell** 

Assistant Debi Nash

### **Subscription Information**

COMPUTE!'s Gazette Circulation Dept. P.O. Box 5406, Greensboro, NC 27403

### TOLL FREE Subscription Order Line 800-334-0868


800-334-0868 In NC 919-275-9809

### COMPUTE!'s Gazette Subscription Rates

(12 Issue Year): US (one year) \$20. Canada, Mexico and Foreign Surface Mail \$25. Foreign Air Mail \$45.

Authors of manuscripts warrant that all materials submitted to COMPUTEI's Gazette are original materials with full ownership rights resident in said authors. By submitting articles to COMPUTEI's Gazette, authors acknowledge that such materials, upon acceptance for publication, become the exclusive property of COMPUTE! Publications, Inc. No portion of this magazine may be reproduced in any form without written permission from the publisher. Entire contents copyright © 1983, COMPUTE! Publications, Inc. Rights to program developed and submitted by authors are explained in our author contract. Unsolicited materials not accepted for publication will be returned if author provides a self-addressed, stamped envelope. Where programs are included in an article submission, a tape or disk must accompany the submission. Printed listings are optional, but helpful. Articles should be furnished as typed copy (upper and lowercase, please) with double spacing. Each article page should bear the title of the article, date, and name of the author. COMPUTE! Publications, Inc., assumes no liability for errors in articles or advertisements. Opinions expressed by authors are not necessarily those of COMPUTE! Publications, Inc.

PET, CBM, VIC-20, and Commodore 64 are trademarks of Commodore Business Machines, Inc., and/or Commodore Electronics Limited. Other than as an independent supplier of quality information and services to owners and users of Commodore products, COMPUTE! Publications, Inc., is in no way associated with Commodore Business Machines, Inc., or any of its subsidiaries.



When choosing a Word Processor for your Commodore 64 computer, there's no reason to settle for anything but the best—in a word....WordPro™.

With over 30,000 happy WordPro clients churning out letters and documents all over the world, the WordPro Plus<sup>TM</sup> Series is unquestionably the #1 selling software package on Commodore computers! So when you choose WordPro, you know you're investing in a trial-tested program that's a real winner. And Word-Pro 3 Plus/64 is NOW available for your Commodore 64 computer at prices as low as \$89.95.

Designed for the novice user with no computer or word processing experience whatsoever, WordPro 3 Plus/64 brings a whole new dimension to the term "user-friendly." More than just easy to use, WordPro 3 Plus/64 is a commercial level word processor loaded with powerful features including: Auto Page Numbering,

Headers and Footers, Math Functions, Global Search and Replace, the Ability to Create Multiple Personalized Letters and Documents, Underlining, Boldface, Super and Subscripts and much, much, more.

Best of all, WordPro 3 Plus/64's powerful arsenal of features can be put to use almost immediately—by even the novice user. So whether you're a writer, in business, education, or just a hobbyist, you'll quickly become a WordPro Pro!

Invest in the best...WordPro Plus. In a class by itself.

Call us today for the name of the WordPro 3 Plus/64 dealer nearest you.

### Professional Software Inc.

51 Fremont Street Needham, MA 02194 (617) 444-5224 Telex: 951579

WordPro 3 Plus/64<sup>TM</sup> is a trademark of Professional Software Inc.

The WordPro Plus Series was designed and written by Steve Punter of Pro-Micro Software Ltd.

Some printers may not support certain WordPro 3 Plus/64 functions and/or require an interface. Please check with your dealer.

Commodore 64<sup>TM</sup> is a trademark of Commodore Electronics Ltd.

Dealer and Distributor inquiries are invited.

### GAZETTE FEEDBACK

**EDITORS AND READERS** 

Do you have a question or a problem? Or have you discovered something that could help other VIC-20 and Commodore 64 users? Do you have a comment about something you've read in COMPUTE!'s Gazette for Commodore? "Gazette Feedback" wants to hear from you.

### **Blank Screen Problems**

I own a Commodore 64. Lately I have been having problems with the screen. Sometimes when I use the tape cassette or the SYS statement, the screen becomes totally unreadable. The background turns white, all the letters turn to blank spaces, and the screen shows rows of dark blue spaces at random locations. Not even SYS 64730 (system cold start) is safe.

What causes this, and what am I to do?

Travis Miland

When loading programs from the tape recorder on the Commodore 64, the screen is supposed to turn blank. Because the 64's screen display is so much larger than the VIC-20's (40 columns by 25 lines), a lot of computer time is needed to produce and maintain the screen. As a matter of fact, the VIC-II chip (the microchip in the Commodore 64 that creates the screen display) needs about 8 to 10 percent of the computer's time just to "draw" the screen. That's why Commodore has designed the 64 to blank out the screen during tape loads. This helps to improve not only the speed, but also the accuracy of the tape loads.

As for your problem with the blank screen while using the SYS command (a command used to start a machine language routine), or the random blue lines, we have no answer. Because we do not know which memory location you are SYSing to, we can only guess

at the problems you are encountering.

However, the random blue lines sound like a problem that might be specific to your computer, a hardware problem. We recommend that you return your Commodore 64 to the dealer and have it checked out.

### **Built-In DOS**

I have had my VIC-20 for about four months now. I work for my dad's company writing data files.

All I have is a cassette recorder right now. How much memory must you have on a VIC-20 to operate a single disk drive? I am going to buy a disk drive and more memory. How much do I need? I am only 12 years old, and I need all the help I can get.

Brandon Knight

The Commodore VIC-1540 disk drive, designed for the VIC-20 only, and the VIC-1541 disk drive, designed for use with either the VIC-20 or the Commodore 64, are both self-contained units. Because both have a builtin DOS (Disk Operating System - the program that tells the disk drive what to do), they are "intelligent" devices and do not need any of the computer's memory. Either disk drive will work successfully with the unexpanded or the expanded VIC. This is not true with some other personal computer systems, which require computer memory to load DOS.

### Disk Drive Woes

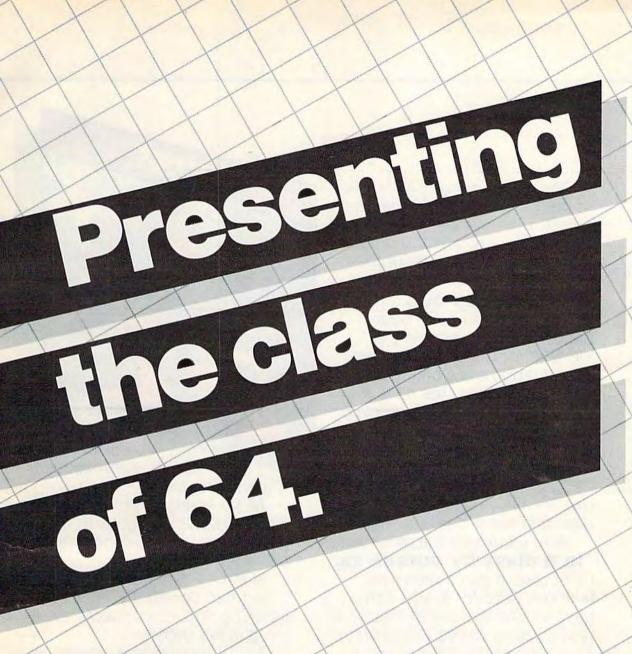
A month or two ago, I purchased a VIC-1541 Floppy Disk Drive for my Commodore 64. After about 15 to 30 minutes of "playing" with it, I started getting read errors on the demo disk. Thinking I had a bad demo disk, I went out and bought a box of 3M Floppy Diskettes. To my dismay, I could initialize, with great difficulty, only three out of the ten diskettes in the box. Using one of the initialized diskettes, I tried saving one of my programs I had on tape, but I got read errors again.

Then I had the drive exchanged for another. My experiences with the second drive were like those of the first: frustrating! The second drive

was returned for a full refund.

Later, I purchased a VIC-1541 from another source, and guess what happened 30 minutes after the drive was taken out of the box? More read errors.

Is it me, or is there an inherent flaw in the design of the 1541? I know that it's not my computer because the year-old 1541 that I borrowed from a friend works like a champ on my 64, and he doesn't have any problems with it on his VIC-20.





The Commodore 64™ is one of the most exciting home computers in memory.

But memory isn't the only thing that's exciting about the 64.
Because Tronix is here.

### Class act.

The people who have been bringing out the best in the VIC 20™ (and Atari,® too) have graduated to the Commodore 64.

Which means that now you can enjoy fast action, complex strategies, interesting characters, superior sound effects and challenging, play patterns.


Just like VIC 20 and Atari owners. Only faster, more complex, and more challenging, too.

More memorable, in other words.

### In a class by ourselves.

Of course, if you'd rather not take our word for it, you don't have to. The experts at Electronic Games have called *Kid Grid* for Atari "one of the most compulsive, utterly addictive contests in the world of computer gaming."

They haven't seen anything yet.



kinetic android, leads a frustrating life.


All he wants to do is build his circuit boards and go with the flow. But things keep getting in the way.

Nohms—a negative influence—bug him constantly. Flash, the lightning dolt, disconnects everything in his path.

And the cunning Killerwatt is out to fry poor Edison's brains.

You'll get a charge out of this one. And a few jolts, too!

(Suggested retail \$34.95)




dots on our colorful grid should be easy, right?
Wrong. Because the bullies are in hot pursuit!

Squashface, Thuggy, Muggy and Moose are their names.
And you are their game. And what's more, they're faster than you are.

But you're smarter. And you control the stun button.

So keep your eyes peeled for the mysterious question mark and don't slow down at corners!

(Suggested retail: \$34.95)



risked their lives to find the enemy's secret headquarters.

Now you're risking yours to destroy it.

And they know you're coming.

As you fly over water and across hundreds of miles of unfriendly territory, the action is thick, fast and three-dimensional.

Fighter aircraft. Surface-to-air missiles. Helicopter gunships. The attacks come from every direction.

Even from behind.

(Suggested retail: \$34.95)



8295 South La Cienega Blvd., Inglewood, CA 90301

VIC 20" and Commodore 64" are trademarks of Commodore Electronics Ltd.

Atari is a registered trademark of Atari, Inc.

I did notice that if I shut off the drive for about an hour and then start it up, it'll work fine for about 15 to 30 minutes before reverting back to its old self again.

Leo Aguino

The 1540/1541 disk drives do not have any "inherent flaw" we are aware of that would cause consistent read errors. There are a number of things that may be causing your problems. Here are a few hints that may be of help.

First, you mentioned that with much difficulty you managed to initialize only three of ten new diskettes. Are you formatting your blank diskettes properly? All new blank disks must be formatted – that is, they must be "readied for use." As explained in the VIC-1541 User's Manual, this is accomplished with a few easy commands. After switching on your system in the proper sequence (computer last), place a new, blank disk in the drive, type the following, and press RETURN:

OPEN 15,8,15:PRINT#15,"NEW0:name,id".

For name you can use any label up to 16 characters long, and for id you can use any two-digit number. Never format a disk that already has wanted data on it, because the NEW command will erase it all.

Second, make sure your disk drive is resting on a level surface. Because of the way the disk is supported and spins within the drive, an uneven surface could cause read errors.

Third, watch your ventilation. Place your drive in an open, well-ventilated area. Never block the cooling slots by piling papers, books, etc., on top of the drive, and avoid excessive weight on the drive. As is true with all electronic equipment, heat can be very destructive, so keep it cool.

Fourth, move the drive as far away from the TV as possible. The TV's magnetic field also is a common source of read errors.

### **Piqued By PEEK**

I would like you to tell me just how a PEEK statement works. I have a Commodore VIC-20 and I have tried many ways to just see how it works, but nothing happens. I have used PEEK statements in programs, but when I try to use one outside a program, I get: SYNTAX ERROR, READY.

John L. Parker

The PEEK command is used to display the contents of one memory location, or byte. When you PEEK a location, you are asking the computer to tell you what is in that single byte. It will return a value between 0 and 255. The format for the PEEK command is PEEK (x), where x is the number of the byte you wish to PEEK. X must always be a number from 0 to 65535. For example, if you type PRINT PEEK (1), the computer will display the number in memory location 1. (If you leave off the

PRINT, the PEEK still works but the computer will not display the result.)

The POKE command is just the opposite of PEEK. It will POKE, or place, any number into the memory location you wish. For example, entering POKE 828,255 will place the number 255 into location 828. Verify this by entering PRINT PEEK(828) afterward.

### What Are Arrays?

I have owned my VIC-20 for over nine months now, and I still can't find a good definition of arrays. I have looked in the *Personal Computing Guide* and the *VIC-20 Programmer's Reference Guide*, and I still can't find anything. Could you tell me what arrays are and what they are used for?

Erik Fontaine

Arrays, although sometimes confusing, are one of the more useful programming tools you have and are well worth learning.

Arrays are a method of storing information within a computer in such a manner that data retrieval is fast and easy to reference. For more information on arrays and their structures, refer to "States & Capitals Tutor" in this issue.

**BREAK-Proof Programming** 

I am a proud owner of a VIC-20. I've been learning BASIC for about a year now. I would like to know how to protect VIC programs. When I say protect, I mean that if someone presses the RUN/STOP - RESTORE keys, the program would continue without breaking. Also, how can I protect programs from being copied or listed?

Paul Bekeris

First, for those who may be unfamiliar with the RUN/ STOP - RESTORE keys, a quick explanation. The RUN/STOP - RESTORE keys can be found on both the VIC-20 and the Commodore 64 computers. By pressing the RESTORE key while simultaneously holding down the RUN/STOP key, you can initiate a system "warm start" (a system reset that will not destroy or erase the BASIC program that is in memory). This warm start can be a useful tool if, for instance, a running program hangs up or "freezes" the system. By pressing RUN/ STOP - RESTORE, you can interrupt the program and regain control of the computer.

Although there are many ways to protect programs, there is one way it can be done with two easy POKEs. To disable the RUN/STOP - RESTORE keys on the VIC, POKE 808, 100. To restore them to normal, POKE 808,112. On the 64, POKE 808,225 to disable and POKE 808,237 to reset. (These POKEs also turn the listings into "garbage.") To protect your program from being listed or saved once it is running, you can disable the entire keyboard. To disable the keyboard. POKE

### When it comes to superior performance, we study our lines very carefully.

Superior printer performance is not a fluke. It evolves from analyzing printed line after printed line. Taking the time to test and retest. After 30 years of manufacturing precision parts, we know that there are no shortcuts.

And so we took the Gemini-10X and methodically put it through its 120 cps pace. We achieved a print head life of over 100 million characters with an extremely precise dot alignment creating each crisp character.

So far so good.

Next, sophisticated performance demanded versatility. A wide choice of character sets, a buffer expandable to 8K, and the ability to interface with all popular personal computers. We added macro

instruction, giving Gemini-10X the capability to perform up to 16 operations with one command. We included as standard a paper feed system that has a friction and fully adjustable tractor feed. Then we even built in the dexterity to print graphics and text on the same line.

Done.

And, of course, staying the best means constant reviewing and fine-tuning. Keeping the Gemini easy to find, easy to afford and so reliable it can be warranted for up to twice as long as its major competitors.

Only the most careful engineering has built the new hard-working Gemini-10X. You'll applaud its performance.

THE POWER BEHIND THE PRINTED WORD.

Computer Peripherals Division 2803 N.W. 12th Street, Dallas/Ft. Worth Airport, TX 75261



649,0 on either the VIC or 64. To return the keyboard to its normal status, POKE 649,10. There are many useful memory locations inside your VIC-20. This and more information can be found in COMPUTE!'s First Book Of VIC.

### No Such Luck

Every time I type POKE 56, PEEK (56) +2 into my VIC-20 and then type PRINT FRE(0), the amount of K (memory) goes up. Is this real, usable memory or just a mistake made by my VIC-20? If this is real memory, will it damage my computer in any way?

Richard Rutiglia

No, this is not real memory. In the VIC-20 there are a number of memory locations (bytes) that tell the operating system, or computer, how much memory is available for use. A couple of these are locations 43 and 44, which tell the computer where the bottom of BASIC programming memory is, and 55 and 56, which tell the computer where the top of memory is. These locations are usually controlled automatically by the computer, but they can also be controlled (POKEd, for instance) by the user. When you POKE a value into location 56, you fool the computer into thinking it has more or less memory available than it actually does. POKEing a higher number does not create any usable extra memory. However, some programmers POKE lower numbers here to protect memory from BASIC for other purposes.

POKEing values other than normal into these locations will not in any way hurt your computer, but it can harm any BASIC programs that might already be in memory, or any BASIC programs that are loaded after the POKEs are made. If these locations accidentally get POKEd with bad values and you lose your BASIC program, the easiest way to reset the computer to normal is to simply turn it off and then back on again. @

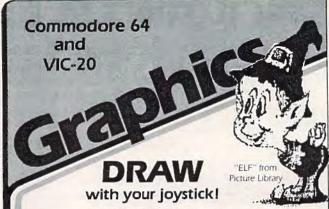
### FOXSOFT Presents..... Upryte Byter™

For the Commodore 64" The user affectionate sprite development program, Menudriven, mono/multicolor sprites, joystick/keyboard, tape/disk. 20K w/FAST machine language routines. Over 60 commands: ROTATE (any angle 0 - 360), INVERT/OBVERT, SHIFT, SYM-METRY, AND/OR, REVERSE, REVIEW, MOVIE (animation). Create and edit up to 128 sprites per file. For programming efficiency and FUN! Includes the Game Maker - automatically prepares a base for game development.

Cassette \$29.95 (U.S. Funds) \$34.95

FOXSOFT" P.O. Box 507 Deer Park, Texas 77536 (713) 473-6723

A Division of Foxfire Systems, Inc.



Now, you can create high-resolution pictures on-screen with your joystick as a "pen." Design critters, objects, pie-charts — whatever your imagination wishes! SAVE your creations to tape or disk, and PRINT them on a VIC printer. Educational and fun!

Draw narrow or wide lines, curvy or straight; set points; add captions; create background patterns; change picture, background, and border colors, reverse colors for a negative; even connect dots with straight lines automatically! You control every dot on the screen.

A large "Picture Library" is included to get you started, plus a 20-page instruction manual. Joystick required. VIC printer and disk drive optional. On cassette.



For the Commodore 64.

'64 Panorama . . . . \$29.95

For the VIC-20:

VIC-PICS ..... \$29.95

(Full features need 8K mem exp. reduced version included for unexpanded VIC.)

"FLY" from Picture Library

### PRINT (the unprintable)... with Smart ASCII Plus-\$59.95

Now, print the unprintable Commodore graphics on your dot-addressable printer\* with Smart ASCII Plus. This powerful, low-cost software interface converts your USER PORT into a fast, intelligent port for "Centronics" protocol parallel printers.

Six flexible print modes: GRAPHICS, TRANSLATE, DaisyTRANSLATE, CBM ASCII, True ASCII, PIPELINE GRAPHICS mode creates actual VIC/64 keyboard graphics. TRANSLATE converts normally unprintable control-codes into text: (CLR), (RVS), (BLU), etc., with an extended mode for Daisywheel printers. Convenient set-up menu and simplified operation.

Smart ASCII Plus is compatible with most application programs: WordPro 3+, EasyScript, Quick Brown Fox (for the VIC), Writer's Assistant, etc.

Complete with connecting cable for printer and instruction manual. On cassette. Copy to your disk for quick loading. (Upgrades available for original Smart ASCII owners.)

\*Requires dot-addressable printer such as Epson FX-80 or MX-80/100 with Graftrax: Okidata Microline 84; C. Itoh Prowriter 1 & 2; Star Micronics Gemini-10 or 15

(816) 333-7200



Send for a free brochure.

MAIL ORDER: Add \$1.50 shipping and handling (\$3.50 for C.O.D.); VISA/Mastercard accepted (card# and exp. date). MO residents MICRO Inc. add 5.625% sales tax. Foreign orders payable U.S.\$, U.S. Bank ONLY, add \$5 shp/hndig.

311 WEST 72nd ST. • KANSAS CITY • MO • 64114



### SIMPLE ANSWERS TO COMMON QUESTIONS

TOM R. HALFHILL, EDITOR



Each month, COMPUTE!'s Gazette will tackle some questions commonly asked by new VIC-20/Commodore 64 owners and by people shopping for their first home computer.

What exactly does "high-resolution graphics" mean? Is there such a thing as "low-resolution graphics"?

Graphics resolution refers to the degree of detail with which a picture can be drawn by a computer on the TV screen. The higher the resolution, the greater the degree of detail.

Computer resolution is measured in numbers of *pixels* – picture elements. A pixel is a screen dot. Everything a computer puts on a TV screen is composed of these pixels, very much like the way a photograph is reproduced in a newspaper or magazine. Even the characters are formed of pixels. If you look closely at your screen, you may be able to see the pixels, although many TV sets lack the clarity to display each dot sharply.

There is no standard size for pixels. On a "high-resolution" screen, the pixels are very small. On a "low-resolution" screen, the pixels may be so large that they appear not as dots, but as small boxes or rectangles. Naturally, when the pixels are smaller, more will fit on the screen, so pictures can be drawn in finer detail.

The Commodore 64 has a high-resolution graphics mode with 64,000 pixels. This breaks down into 320 pixels horizontally by 200 vertically This is comparable to "hi-res" screens on other computers, such as the Apple (280 by 192) and the Atari (320 by 192). Also like these computers, the 64 has a "medium-resolution" graphics mode of 200 by 160 pixels.

The VIC-20 lacks such graphics modes. However, with clever programming, the VIC screen can be filled with characters which are redefined "on the fly," so to speak, to simulate a medium-res mode of 160 by 96 pixels.

Sometimes when playing a game that I've just loaded from cassette tape, the joystick controls don't respond right. When I move the joystick in a certain direction, nothing happens. I know I typed in the program correctly, but the problem still crops up sometimes. What could be wrong?

Often these kinds of problems are caused by mistakes in the program. If you're absolutely positive there are no typos, it's possible that your joystick is showing signs of wear. A worn cord, or a broken or damaged contact within the joystick itself, can cause erratic responses that are hard to isolate.

There's something else you might check first, though. If you left the PLAY button on the cassette recorder pressed after loading the program, release it with the STOP button and then see if the joystick responds properly. Often this will solve the problem.

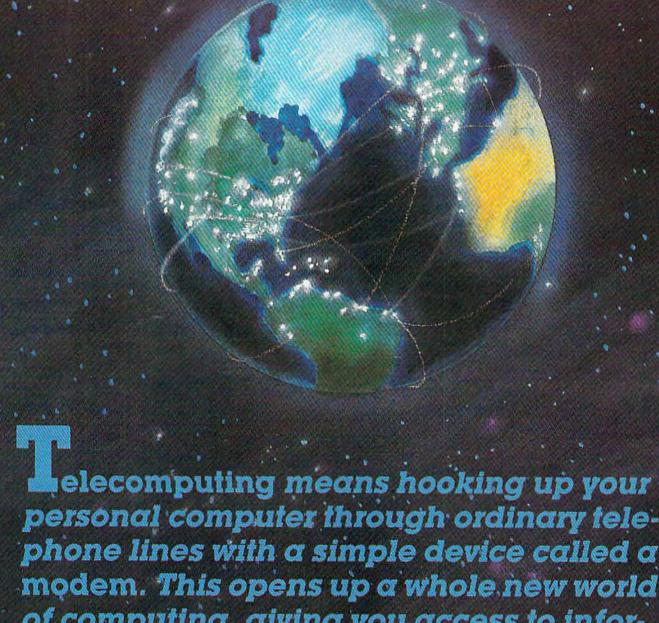
Why? Because of a memory conflict within the computer. The memory locations which are used to control the joystick serve double-duty – they also detect if buttons are pressed on the cassette recorder. Therefore, if you leave the PLAY button locked down after loading a program, it can interfere with the joystick. Always press STOP after the program is loaded. This is a good habit to develop in any case, because leaving the PLAY button pressed for long periods of time when the tape is not moving deforms the rubber roller which maintains pressure on the capstan. A pinched roller can cause the tape speed to vary, leading to bad SAVEs and LOADs.

### **EXPLORE NEW HORIZONS** with TRI MICRO In a world bound by A's and Z's, TRI MICRO software guides inquiring minds to explore realms beyond "Zebra." In Commodore 64 and other machine formats, the learning series challenges thinkers and fires the imagination. TRI MICRO integrated learning systems ... where young minds are encouraged to reach beyond their grasp.

Home and Business Applications Also — Inguire. Dealer Inquiries Invited:

Pacific TriMicro 904 West Cypress Drive Arlington Heights, IL 60005 (312) 394-2322 Pacific TriMicro 58 Plaza Square, Suite J Orange, CA 92666 (714) 771-4038 Pacific TriMicro 901 Summit Hill Dr. Knoxville, TN 37915 (615) 522-4824





personal computer through ordinary telephone lines with a simple device called a modem. This opens up a whole new world of computing, giving you access to information services, electronic newspapers and magazines, computerized "bulletin boards," and fellow hobbyists – next door or across the country. Interested? Here's what you'll need to know to get started.

# TELECOMPUTING TODAY

Tom R. Halfhill, Editor

### Telecomputing Articles In This Issue:

Telecomputing Glossary
Commodore's
Nationwide Party Line
Commodore
Bulletin Boards
MiniTerm-20
TeleTerm 64
Review: VICmodem
For VIC And 64

Review: Terminal 40 For VIC

> Coming Next Month

Telegaming Today
And Tomorrow
Downloading Games:
A Step Toward
Telegaming

any futurists believe that someday telecomputing will be the primary use for home computers – an integral part of every modern household.

You've probably already heard the predictions about home banking, home shopping, "electronic newspapers," telegames, and on-line encyclopedias and data bases. Actually, all of these services are available today, though perhaps not in all areas, or in an affordable or mature form. But times are changing fast.

All of our electronics/
communications technologies
seem to be merging, moving
together toward a common center. Think about it: telephones,
television, cable systems, satellite receivers, video cassette
recorders, videodiscs, video
motion and still cameras, home
computers ... everything is
evolving toward some kind of
"telectronic" supersystem that
someday will fuse these nowseparate parts into an integrated
whole.

Will it really happen within our lifetimes? There are strong indications.

TV sets are starting to come equipped with cable tuners and extra jacks for home computers, videogames, and other accessories. Wide-ranging information services aimed at personal computer users already are accessible with a local phone call in every major city of the United States. Similar systems in Europe are even more advanced. Some cable TV networks and banks in the United States are testmarketing interactive systems using low-cost home computers as terminals. A few of the latest personal computers to be introduced, including those from Atari, Radio Shack, and Osborne, offer built-in phone modems as a standard feature. A new division of Atari, Ataritel, is working on a secret project that will unite home telephone and computer technology in a new way. Some people, instead of commuting to the city, work at home with personal computers or remote terminals tied into their employer's computer over the phone lines. Video cameras are overtaking Super-8 movie cameras in popularity. Still cameras that replace film with magnetic disks and which display their photos on TV sets

### Telecomputing Glossary

acoustic-coupled: a type of modem that attaches to a telephone handset with tightly fitting rubber cups over the earpiece and mouthpiece.

ASCII (American Standard Code for Information Interchange): a standardized method of encoding characters (letters, numbers, punctuation, special symbols) into numbers. In telecomputing, all computer output is converted to ASCII numbers for transmission. ASCII translation is a main task of the terminal software.

auto-answer: a feature available on some modems. When hooked up to a phone line and a computer system which is left switched on, an autoanswer modem automatically answers the phone when someone calls and establishes a communications link with the other modem.

auto-dial: another special feature which allows the modem to automatically dial the phone.

baud rate: a measure of transmission/reception speed of a modem. A baud is approximately one bit (binary digit) per second. Eight bits are required for one character. Most home computer modems work at 300 baud, which is about 30 characters per second. A few more expensive modems work at 1200 baud.

BBS (bulletin board system): a computer system with an auto-answer modem that is left switched on during certain hours for public access. The BBS provides some sort of service to callers, such as a message center or a library of programs available for downloading.

will be available in a few months.

Soon, it seems, the entire household will function around this emerging video/computer/telecommunications supersystem – what one futurist has dubbed the "electronic hearth."

For certain, there are social, as well as technological, trends which must be considered. So we'll have to wait and see exactly how things develop. In the meantime, though, this exciting frontier is open to pioneers. It's similar to the groundbreaking days of personal computing five or six years ago.

Telecomputing today is still young. And you can help it grow.

If you're new to the field of telecomputing, you'll quickly discover that it shares something unfortunate with personal computing in general – telecomputing consists of a few easily understood concepts obscured by thickets of thorny terminology.

We'll sort out the terminology in a moment (note the glossary accompanying this article). First, let's review the basic concepts:

- 1. Two or more computers can be hooked up to each other with wires.
- 2. With the proper programming, virtually any computers hooked up in this way can exchange virtually any kind of information.

That's it. Does it seem too simple? Believe it or not, practically everything else you'll ever read or hear about telecomputing consists of extensions (complications) of these two basic concepts.

The "wires" which connect the computers together are usually ordinary telephone lines, just like the ones in your home. (But they don't have to be: it's possible to hook up two computers across a room or within a building using ordinary wires with the right plugs on the end.)

The "proper programming" is often the hard part. The computers may not be normally

compatible with each other. However, you probably won't have to worry about this. Programs to cover all the standard situations you're likely to encounter are already written. These programs act as interpreters. They even make it possible for seemingly incompatible computers, such as Commodores, Ataris, Apples, TRS-80s, and others, to communicate as easily as United Nations diplomats.

Now, let's enlarge upon these concepts.

To communicate through ordinary telephone lines, a computer requires a device called a modem. "Modem" (rhymes with "load 'em") means "modulator-demodulator." When two or more computers are communicating over the phone, each computer requires its own modem at its end of the line. The modem is connected between the computer and the phone line, and it allows the computer to send/receive information to/from the other computer.

When you are sending, the modem takes the data in the form of electronic signals from the computer and converts it into audio tones. Then the modem sends the tones through the phone line. These tones, if you hear them, sound like very fast Morse code.

When you are receiving, the modem takes the audio tones sent by the other computer's modem and converts them back into the electronic signals that are understood as data by your computer.

This process may sound familiar. That's because it's very similar to the way the computer saves programs and other data on the cassette recorder. During a SAVE, the computer's output is converted to audio tones which are sent to the recorder and recorded on tape. During a LOAD, the audio tones received from

## BUSINESS SYSTEMS... for Commodore 64 Computers\*

A series of seven easy-to-use Management Information Reports flexibly designed to accommodate all small and medium size business accounting requirements.


W from TIMEWOR

- INVENTORY MANAGEMENT
- SALES ANALYSIS MANAGEMENT
- ACCOUNTS RECEIVABLE MANAGEMENT and INVOICING
- ACCOUNTS PAYABLE MANAGEMENT and CHECKWRITING
- PAYROLL MANAGEMENT
- CASH FLOW MANAGEMENT
- GENERAL LEDGER

### OBJECTIVE OF TIMEWORKS BUSINESS SYSTEMS:

Each Timeworks Business System is designed to be extremely easy to use by anyone, familiar or unfamiliar with computers, or even the principles of accounting.

Our easy-to-understand "cookbook" style of prompting heralds a breakthrough in simplicity for every computer user who arrives at the conclusion that computerization offers invaluable assistance in helping their business to operate more effectively and efficiently.



### **GENERAL OVERVIEW:**

Each system includes:

- A Menu-driven program, sophisticated enough to provide complete Management and Product information, yet requires no prior computer or accounting knowledge to operate.
- A unique method of creating your own, unlimited array of reports easily and quickly. YOU select the information you want, and YOU determine the sequence of the report column headings.
- A program which can be used by itself (stand-alone), or can be interfaced, one at a time, with other TIMEWORKS MANAGEMENT INFORMATION programs into a fully integrated accounting system.

- A Manual written in easy-tounderstand, people-friendly English, abundantly illustrated to provide further clarity and eliminate guesswork.
- Password Protection, to prevent unauthorized access to confidential data.
   Suggested Retail List at \$99.00 each.


TIMEWORKS provides a broad range of software for Commodore 64 computers in five categories: Education, Entertainment, Programming, Home Management and Business Systems.

### CUSTOMER SUPPORT PLAN

Timeworks Telephone Consulting Service is available to all users at no charge to support your installation and ongoing operations.

For further details, contact your local Dealer or TIMEWORKS, INC. Choose from a host of COMMODORE 64 programs

WRITE FOR FREE ILLUSTRATED CATALOG



### TIMEWORKS

TIMEWORKS, INC. P. O. Box 321 405 Lake Cook Road Deerfield, IL 60015 (312) 291-9200

\*Registered Trademark of Commodore 64 Computer Systems

Bell 103 standard: a communications standard for modems. It refers to modems which can both transmit and receive at rates up to 300 baud. Home computer modems are generally of this type.

buffer: sometimes called a "text buffer" or "file buffer," this is an area of the computer's memory reserved by the terminal program for uploading or downloading files. The buffer must be at least as large as the file being uploaded or downloaded. Can also be used to "capture" any text received from the other computer.

carrier detection: modems indicate they are ready to establish a communications link by transmitting a "carrier signal" over the line. Some modems have an indicator light or beeper which signals the reception of a carrier signal.

direct-connect: a type of modem that attaches directly to a telephone with a modular phone cord, bypassing the handset and avoiding the need of rubber cups.

downloading: opposite of uploading. A terminal software feature which allows receiving a file from another computer with the modem.

duplexing: some modems and terminal programs can be adjusted for "half-duplex" or "full-duplex." This allows you to adjust your system for computers which confirm reception by "echoing" back to your computer all the characters received. Change the duplex adjustment if your screen does not display characters you type, or if it displays two characters for each one you type.

electronic mail: also known as "E-mail." A method of delivering a message to someone via a computer and modem.



An example of an acoustic modem, with its rubber cups fitting tightly on the telephone handset.

the recorder are converted back into the original information. A modem works the same way, except the tones and speed of transmission are different. And, of course, the information is being sent not to a nearby cassette recorder, but to another computer which can be as far away as the furthest telephone.

There are two general types of modems for personal computers: acoustic and direct-connect. Acoustic modems are easy to spot because they have two rubber cups which fit over the telephone handset's earpiece and mouthpiece (see photo). The rubber cups must fit tightly to keep outside room noises from interfering with the audio tones.

Direct-connect modems do not use rubber cups. Instead, they bypass the handset altogether and connect directly into the telephone. Commodore's VICmodem, the most popular modem for the Commodore 64 and VIC-20, is of this



The VICmodem is an example of a directconnect modem – it bypasses the telephone handset.

type. The VICmodem is a cartridge that plugs into the rear of the computer, and a cord links it with the telephone (see photo).

Direct-connect modems are often preferred to acoustic modems because they are less vulnerable to noise interference. They are the best choice when the modem is operated in a less-than-quiet environment. Until recently, acoustic modems were more popular because of their lower cost. But new technology has made some direct-connect modems less costly than many acoustic models. The VIC modem is widely available for under \$100 (see review in this issue).

equipped with a modem plugged into a telephone, a computer needs only one more thing to be ready for telecommunicating: the "proper programming" mentioned above.

This program is usually referred to as terminal software. In effect, it turns your computer into a remote terminal of the distant computer. Your computer is more or less "disabled" as an independent computer and becomes a peripheral or external device of the other computer. Everything you type on your keyboard appears not only on your screen, but on the other computer's screen as well. And everything typed on the other computer's keyboard likewise appears on your screen.

Terminal software completes the communications link established by the hardware – the computers and the modems. It works with the modem to translate the data which is sent and received. If the two computers are normally incompatible with each other – say, if a Commodore is attempting to communicate with an Atari – the terminal program acts as an interpreter to resolve the differences.

With the right terminal software, you can communicate

### THE CUTTING EDGE

### THE CONCEPT

A series of computer games in which players become characters of their own design, characters who must grow in skill and wisdom to survive the challenges presented them. Characters developed in the simpler of the games would be transferrable to the more difficult as their abilities increase. Rather than offering one fixed goal in one set maze, the softabilities increase. Rather than offering one fixed goal in one set maze, the soft-ware would have to contain thousands of potential goals and thousands of possible pitfalls, for thousands of hours of amuse-ment. The concept, in short, was for the creation of a series of games unlike any available in the microcomputer market.

### THE GAMES

demanded by such a concept would be unlike common software. They would require machine-language speed, and dungeon-master complexity. Graphics would have to be an integral part of the adventure, rather than pretty but static pictures with no real-time connection to action. They would have both a game-save and character-save feature. And, on whatever machine they were implemented, the software would have to have the same great graphics, the same speed of command interpretation, the same complexity and mind-bending challenge.

A stiff challenge. But ScreenPlay<sup>1M</sup> found an author up to it.

### THE SERIE

Called The Warrior of RAS. The programs in the series are DUNZHIN, WYLDE, KAIV and ZIGGURAT. DUNZHIN is the simplest of the series, and gives the beginning warrior a chance to learn the technical series. niques necessary for success in the others. **DUNZHIN** is set in a massive dungeon. WYLDE takes place in a trackless WYLDE takes place in a trackless wilderness. Subterranean adventures are presented in KAIV, and ZIGGURAT takes place in a giant pyramid, with an adventure so complex and challenging even the author wonders if he can ever complete it.

The Warrior of RAS series. From Randall Don Masteller and ScreenPlay. The choice is simple. You can play the Warrior of RAS games, or something not quite as good.

quite as good.

DUNZHIN	\$29.95
KAIV	
WYLDE	
ZICCIR AT	\$29.95

Available in cassette versions for Atari 400/800, Radio Shack Model I/III, and Commodore 64. Available in diskette versions for Atari 400/800, Radio Shack Model I/III, Apple II+/IIe, IBM Personal Computer, and Commodore 64.

All versions require 48K.

### THE AUTHOR

Randall Don Masteller. Well-known within the close-knit fraternity of non-computer fantasy role-players, Masteller combines years of professional programming experience with an awe-inspiring imagination and dedication to fantasy gaming. No other fantasy role-playing game author has skills comparable to Masteller's. And Masteller's software demonstrates that skill.

# Only From ScreenPlay.

### ScreenPlay.

A Division of Intelligent Statements, Inc. P.O. Box 3558, Chapel Hill, NC 27514

At dealers everywhere or call 1-800-334-5470

Subscribers to information services can write letters to each other; the letters are delivered to "mailboxes" – computer memory reserved for this purpose – and retrieved the next time the person signs onto the service.

information service: a very large, commercially operated BBS which offers many services to subscribers for an hourly connection fee. Some of these information utilities are aimed at personal computer users.

logging on: the act of establishing a communications link between two computers equipped with modems. Usually, "logging on" refers to linking up with a large mainframe computer, such as those used by universities, businesses, or information services. The opposite of "logging off."

modem (modulator-demodulator): a device which connects between a computer and a telephone to allow the computer to transmit and receive data over ordinary phone lines.

modular phone connections: a standard system of malefemale plugs and jacks found on most modern telephone equipment. Direct-connect modems generally require modular connections. If your telephone or wall jacks are more than several years old, you may have to replace them or buy adapters.

remote data base: usually a specialized information service which offers specific types of information to subscribers for an hourly connection fee. Most of these are aimed at professionals instead of personal computer users.

RS-232C interface: a serialtype interface required by some modems to attach to a computer. If the computer with almost any computer. This includes not only other personal computers, but much larger machines as well. College students can program the university's mainframe or minicomputer from their dormitory room, using an inexpensive home computer and modem as a remote terminal. Employees can work at home, accessing their business's computer in the same way. This makes some of the great speed and power of mainframe computers available almost anywhere.

All terminal software is not programmed equally, however. Some terminal programs have features which allow you to do more than others.

One of the most powerful features is *upload/download* capability. This permits you to send and receive files. Files can be anything from written letters to actual programs.

For instance, let's say you want to share a new program you've written with a friend across town or across the country. You could mail the friend a cassette or disk. Or, if you both have modems and the proper terminal software, you could send it by phone. You would call up your friend, establish the telecomputing link by activating your modems, and "upload," or send, the program.

At the other end of the phone line, your friend's computer and modem would be "downloading" the file. Upload/download is like overpass/underpass; it depends upon your point of view. The sender uploads as the receiver downloads.

Usually, the terminal software loads the file off disk at the uploading end before sending it through the modem. At the downloading end, the file is then saved on disk also. It's possible to use a cassette recorder at one or both ends, but the relative slowness of cassettes becomes a big disadvantage, especially when a long-distance phone link is involved. Exchanging files also requires lots of memory. Each computer must have enough memory to hold both the terminal program and the file. This should be no problem with the Commodore 64, but the VIC-20 needs memory expansion.

Note that even two computers which are normally incompatible can exchange files in this way. An Apple user could upload a message or a program to a Commodore user, for example. But remember, only the phone link has been standardized; the programs remain incompatible. Still, you might be able to modify the program to work, and it would save lots of typing.

What else can you do with a modem?

One popular activity is calling up bulletin board systems (BBS). A BBS is a computer with an auto-answer modem that offers some sort of service, either to anyone who calls, or to a select group of people who know the password.

Most bulletin boards are operated by user groups, individual hobbyists, computer shops, or other organizations. A computer is equipped with an auto-answer modem and is left on during certain hours, sometimes 24 hours a day. When you call, the modem automatically answers the phone and sends a steady tone. This signals you to activate your own modem, setting up the link.

Once "on-line," the BBS usually displays a welcoming message and menu of choices on your screen. The choices depend on the BBS. It may be a local user group BBS that offers members the latest news and library programs for downloading. Or it could be a machine-specific BBS with news and programs for users of that particular computer. Some bulletin boards cater to other special interests, such as

# Tired of chasing your tail? If you're looking for Commodore 64 or VIC-20 software, look no further than Synapse!



you train yourself and or your

fiendish defenses? Encounter

5221 Central Avenue, Richmond, CA 94804 · (415) 527-7751

lacks a built-in interface for a particular modem, a separate interface will have to be purchased to make them compatible.

self-testing: a modem feature which determines if the computer, modem, and telephone are hooked up and communicating correctly. Some modems come with a short program for this purpose.

terminal software: a program necessary to operate a modem with a personal computer. The program makes the computer appear as a remote terminal of the distant computer. Like other software, terminal programs vary widely in the features they incorporate.

uploading: a special feature of some terminal software which allows sending a file from one computer to another with the modem.

amateur radio or science fiction. Many allow you to leave messages for other callers to read. There are even dating services and "X-rated" bulletin boards.

There are also a number of Commodore-oriented bulletin boards. For a listing of phone numbers and hours, see "Commodore Bulletin Boards" in this issue.

Almost all of these bulletin boards are open to virtually anyone. A few, however, require passwords known only to members of a certain organization.

Besides these privately operated boards, there are also commercial information utilities which, in effect, are giant bulletin boards themselves. Instead of operating their systems with small personal computers, these utilities use vast banks of minicomputers and mainframes which allow hundreds of callers

to be on-line at a time. They offer wide varieties of services to their subscribers, who pay an hourly connect fee.

Many of these utilities are specialized data bases aimed at business people and professionals such as scientists and lawyers. They can be quite expensive – up to \$300 an hour.

The most popular telecomputing utilities for personal computer users are the CompuServe Information Service and The Source. Some others are the Dow Jones Information Service, Delphi (run by General Videotex Corporation), and the Dialog Information Service. Connect fees for these utilities start at about \$5 an hour if you call in the evenings or on weekends and holidays. "Prime time" (business hours) costs more.

If you live in a major metropolitan area within the United States, you can usually reach these utilities with a local phone call. The utility leases longdistance phone lines from each area to its central computers, and the phone charges are included in the hourly connect fee. In some smaller cities and rural areas, you'll have to reach the utility through a long-distance network such as Tymnet, whose charges (about \$2-\$3/hour) are added to the hourly fee.

It would take a whole magazine to list the services offered by the information utilities. There are encyclopedias, newspapers from all over the country, business news and stock reports, Associated Press dispatches, the latest sports scores, marine and aviation weather reports, electronic mail, special interest groups, and even party lines and telegames (see related articles in this issue).

Some modems or terminal programs include a free subscription and some free connect time on one or more of the information utilities (the VICmodem comes with these bonuses). This is an excellent way to find your

way around and get acquainted with what's available.

Here are some hints for those who want to get started in telecomputing:

- •When choosing a modem and terminal program, be certain they will be compatible with each other and with your computer. Even if the salesperson assures you the combination will work, make sure you can return everything if it doesn't. (The VICmodem comes with its own terminal software for the Commodore 64 and VIC-20.)
- If you want features such as upload/download, check before you buy. VIC-20 users; especially, should be sure they have enough memory to run the proper terminal software.
- Phone lines can be temperamental. The telephone system is a marvelous thing, but remember, it's a 19th-century invention that was originally designed for voice transmission, not data communications. A good connection is essential for telecomputing. Interference which is unimportant for voice purposes can easily confuse a modem. Unfortunately, telephone companies can be difficult to deal with on these matters. If you suspect a phone line problem, bolster your case by verifying that your computer/modem/ software combination works on another line.
- Sometimes you can solve an interference problem by moving the TV away from the modem and telephone. TV sets generate strong magnetic fields.
- If your computer is not near a telephone, you'll have to install an additional phone jack or use a phone extension cord. Try the extension cord first; it's cheaper. But if the additional wire causes interference problems, you may have to resort to another jack.



### ...with a wing load of Quality Software for the Commodore 64™ and VIC 20™

Once you've compared our programs, their features and prices, you'll agree there's no competition in sight. You'll also discover another important reason to go TOTL...Customer Assistance After You Buy...Something nearly unknown in the low cost software field.

### some features

Menu driven, Easy to use ■ Available on tape or disk ■ Compatible With Most Column Expansion Hardware ■ Built-in ASCII Translation for Non Commodore Hardware ■ Color Variables for Easy Modification ■ Machine language speed for Word Processing and Mailing List & Label software.

### and there are 5 unique programs to choose from

- WORD PROCESSING has the speed and versatility to produce documents, forms and letters in a straightforward approach that is easily and quickly learned.
- MAILING LIST AND LABEL lets you organize your mailing lists, collection catalogs, menus, recipes and anything that demands listing or sorting.
- TOTL TIME MANAGER helps you plan schedules and analyze events and activities by persons, project catagory and date. Ideal for project planning in the home or business.
- RESEARCH ASSISTANT turns your computer into an advanced, automated indexing and cross reference system.
   A must for the student, educator or the research professional.
- SMALL BUSINESS ACCOUNTING is a set of straightforward accounting programs. Frees the salesman, entrepreneur or service professional from time consuming record keeping tasks.



### ARE YOU A SMART BUYER?

For \$89.95 this is a smart buy if you're looking for a place to store your computer, peripherals, and accessories without spending a fortune.





The CS 1632 computer storage cabinets compact yet functional design fits almost anywhere while housing your computer monitor, joysticks, software, books and peripherals all for only \$89.95. The slide out shelf puts the computer at the right height and position for easy comfortable operation.

The fold up locking door keeps unwanted fingers off the key board when not in use. To store joysticks just turn them upside down and slide them into the inverted storage rack.

Twist tabs on the back of center panel allow for neat concealed grouping of wires, while power packs rest hidden behind center panel on shelf.

The slide out software tray has room for 14 cartridges or cassettes and up to 30 diskettes. Most brands of software will fit between the adjustable partitions with a convenient hook for the spare key at rear. Stand fits Atari 400 & 800, Commodore 64 & VIC 20, Ti 99/4A and TRS-80.

Cabinet dimensions overall 36" high x 33-7/8" wide x 16" deep.
Cabinet comes unassembled. Assembly requires only a screwdriver, hammer, and a few minutes of your time.

Choice in simulated woodgrain, of warm golden oak or rich natural walnut finish.

Name		
Address		
City	_State	Zip
☐ Golden oak finish	Natur	al walnut finish
My personal check, cashier	s check or m	oney order is enclosed.
Bill my VISA #	Exp. Date	
☐ Bill my Mastercard #		Exp. Date
Card Holders Signature		

2 cartons. Ships UPS frt. collect FOB Portland, Oregon.

### Commodore's Nationwide Party Line

# Reaching Out And Touching Someone In The Computer Age

John Blackford, Assistant Features Editor

Personal computer users love to share ideas, and one way to get together is by telecomputing (see "Telecomputing Today," also in this issue). The latest rage is computerized "bulletin boards," through which users can "talk" with each other and leave messages by hooking their computers together over phone lines. Especially popular is a bulletin board sponsored by Commodore on the CompuServe Information Service. It lets Commodore users from all over the country join together in a modern version of the old-fashioned party line.

o get a feel for the Commodore Special Interest Group bulletin board on Compu-Serve, I signed on for a few evenings and weekends with a Commodore 64 and VICmodem. Unfamiliar with CompuServe, I at first waded through a number of menus that list possible options on the information service. But using the menus to get around is sometimes like taking a slow boat to China – and since you pay by the hour on CompuServe, it saves both time and money to go directly to the section you want. Now when I sign on, I type GO CBM 6 to jump straight to the Commodore "board." After

specifying my computer type (CBM, 64, or VIC), I'm on-line.

There are several options to choose from. You can record a message or read messages already on the board. Some people even leave an address and phone number so others can contact them directly. I left a message that I was writing about the bulletin board and would like to hear from other people.

Within an hour, user Chris Scott had fired off an answer: "How seductive and addictive the SIGs (Special Interest Groups) and bulletin boards are...I'm developing friendships across the nation..."

There's a fine sense of camaraderie on the boards, and users seem more than willing to help each other out with problems. In addition, the bulletin board's system operator (sysop), who goes by the name of "Betty Knight," will answer questions, too. You leave messages for the sysop on the Hotline section of the bulletin board. The operator responds by leaving another message, usually within 24 hours.

If anyone responds to your message, the system tells you. This permits long chains of discussion to grow on a particular topic. One user wants to know how to connect a certain type of printer to his Commodore 64, and over the course of a few days a mini-seminar on printers develops,



SOFTWARE

### ARCADE STYLE GAMES

- Supercuda \*
- Pegasus Odyssev \*
- Ape Craze \*
- Escape MCP \*
- Maelstrom \*
- Firing Line \*
- Pakacuda \*

### OTHER GAMES

- Street Maze v
- Caves of Annod v
- Dragons & Treasure v
- Cribbage Partner †

### **EDUCATIONAL**

- Toddler Tutor \*
- Primary Math Tutor \*
- Math Tutor \*
- English Invaders Games \*
- Gotcha Math Games \*

### **POTPOURRI**

- Basic Tools †
- Sketch & Paint \*
- Multi-Level Marketing Manager (Direct Selling) †

On Shelves Everywhere -Ask For Comm\*Data

Dealer Inquiries Welcome.

- † Commodore 64 v VIC 20





320 Summit Avenue Milford, Michigan 48042 (313) 685-0113

Arcade Style Games are High Res Full Machine Code. Commodore 64 and VIC 20 are Registered Trademarks of Commodore Business Machines, Inc.

COMMODORE 86AT

each message linked to the one before it. Sometimes these discussions remain between two individuals, but often a number of people from all

over the country join the circle.

There are plenty of new VIC-20 and Commodore 64 owners looking for help, and many of them are using the bulletin board to compare notes. They are talking about everything: hardware, software, and even whether to visit someone they met on the board. For those who can't wait for a reply, there's even the "realtime" Conference Area that's like a cross-country party line. People talk to each other through their keyboards and screens, forming a nationwide telecomputing "community."

So how can you get on-line with the Commodore "board"? All you need is a modem and a subscription to CompuServe. You get both with the inexpensive VICmodem, which works with the VIC-20 and Commodore 64 (see review in this issue).

A few hints:

First, plug the VICmodem into your computer while the power is off to avoid the possibility of damage. Then power up and load the VIC-TERM software that comes with the VICmodem, or one of the terminal programs included in this issue ("MiniTerm-20" for the VIC; "TeleTerm 64" for the Commodore 64). All of these allow you to communicate with CompuServe, The Source, Delphi, other computers equipped with modems, and the scores of other remote bulletin board systems scattered around the continent (a list of some Commodore-oriented bulletin boards follows this article).

Now, dial the CompuServe phone number. This is a local call in most metropolitan areas. In other places, you may have to tie into CompuServe through an intermediate long-distance network such as Tymnet, which adds a surcharge. You can find out if CompuServe has a local number in your area by calling 1-800-848-8199.

When the CompuServe computer answers the phone, you'll hear a high-pitched tone. Unplug the coiled phone cord from the handset (the part you talk into), and plug it into the socket at the back of the modem. Make sure your modem is set to "O" for originate. (If your coiled phone cord doesn't unplug, you'll need a telephone with modular jacks.)

Immediately type a "CONTROL-C" (by holding down the CTRL key while pressing C). VIC-TERM and MiniTerm-20 allow you to do the same thing by pressing the f1 special function key. The CompuServe computer should now request your user ID and password, allowing you

to log on. The ID and password are part of the VICmodem package, along with an hour of free time on CompuServe. If you don't see the "User ID" prompt within a minute or two, recheck your connections and call again. If you still can't sign on, phone CompuServe's toll-free number for help.

If you've done everything correctly and made the connection, the next thing you'll see is Compu-Serve's main menu. The main menu gives Compu-Serve's primary options. Each option leads to further menus, so to reach your destination you follow what's called a "tree" of choices. The main menu is like the trunk, and each additional menu takes you to ever more distant branches.


The Commodore SIG bulletin board – as with all parts of CompuServe – can be reached through the menus (choose the "Personal Computing" option from the main menu and follow the instructions). Or, as mentioned before, you can jump right to the Commodore bulletin board with the GO CBM-6 command. CompuServe is organized into "pages" of screens, and CBM-6 is page 6 of the Commodore SIG – the menu page for the three types of Commodore computers.

When you first enter the SIG of your choice (CBM, 64, or VIC), you'll be greeted with a menu that allows you to leave a message, respond to a message, or read messages. If you elect to read messages, the system will say there are messages numbered, say, 1386 through 3404. You can either page through them one at a time, begin at a certain number, or go to a specific message number.

It's fun the first time on the SIG to page through the list, perusing every message regardless of category. But this does take time, since the information is coming in at only 300 baud (about 30 characters per second, slower than most people can read). Also, when CompuServe is busy, response time slows noticeably – despite the system's powerful mainframe computers, which run simultaneously to handle the load.

To speed things up, you need to learn a little more about the SIG. You can order manuals on the SIGs from CompuServe, and they are worth getting. But while you are on-line, it's easy to find your way through the system by using the instructions on file there, and by using the Help function. For a mini-course on the Commodore SIG, type G CBM 1 if you are already on the SIG, or GO CBM 1 when you first sign onto CompuServe. You will see the main CBM menu – which includes the "Introduction to the SIG," a "Survival Kit" on using SIG commands, and the Hotline.

First select option 1 from the menu for the Introduction. When you have a grasp of the basics,



Our newest magazine, COMPUTE!'s Gazette for Commodore, is written for the beginning consumer of personal computing. Each monthly issue will bring you interesting features, exciting news, intriguing new products, and more.

You'll find software news, best seller rankings in the recreational and educa-

tional areas, and interviews, overviews, and industry views.

Tutorials for beginners, advanced games for non-programmers, and introductory help for fledgling computer users.

And best of all you'll still find COMPUTE!, our monthly resource and appli-

cations magazine for intermediate and advanced users.

COMPUTE!'s Gazette for Commodore and COMPUTE!. We won't outgrow you... we'll grow with you.

Use the attached post card or call Toll Free 800-334-0868 today to reserve

your premiere issue of COMPUTE!'s Gazette for Commodore.

12 monthly issues, Charter Subscription Price \$15 US, \$20 US in Canada, elsewhere, Air Mail, \$45 US.

Other than as an independent supplier of quality products regarding the Committone personal computer systems, **COMPUTE!** Publications is in no way associated with Commodore Business Machines, Inc.

Commodore, VIC-20, and Commodore 64 are trademarks of Commodore Business Machines, Inc., and/or Commodore Electronics Limited.

### **Commodore Bulletin Boards**

Compiled by Kathy Yakal, Editorial Assistant

There are hundreds of computer bulletin board systems (BBS) in North America. Most of them are operated by user groups or hobbyists who hook up a personal computer to an autoanswer modem. When you call the BBS, the modem answers with a tone, signaling you to switch your own computer "on-line." Then, depending on the BBS, there are all kinds of things you can do. Some bulletin boards offer the latest news or gossip on a certain topic; others even make it possible for callers to download programs for free. There is a BBS for almost any interest.

By using a modem with your Commodore 64 or VIC-20, you can gain access to most of these bulletin boards. In addition, there are many Commodore-oriented bulletin boards. They allow you to download programs for Commodore computers and to distribute news and information of special interest to Commodore owners. Here is a list of some of them. If you know of a Commodore BBS that has been omitted, or of one which is just starting up, please let us know. They will be listed in a future issue.

### COLORADO

Front Range Bulletin Board (Ft. Collins) (303) 223-4305 24 hours a day, 7 days a week.

### ILLINOIS

Commodore Public Bulletin Board System (Chicago) (312) 397-0871 24 hours a day, 7 days a week. Video King (Chicago)

(312) 674-6502 24 hours a day, 7 days a week.

### **INDIANA**

AVC Computer Center Bulletin Board (Indianapolis) (317) 255-5435 24 hours a day, 7 days a week.

### MASSACHUSETTS

MASSPET Bulletin Board (Boston) (617) 824-4878 7 p.m. – 9 a.m. Monday through Friday, 24 hours on weekends.

### MISSOURI

Commodore Communications (St. Louis) (314) 625-4576 24 hours a day, 7 days a week.

Kansas City PET User Group Bulletin Board (816) 257-2502 24 hours a day, 7 days a week.

### TEXAS

RPCC (214) 996-6808 24 hours a day, 7 days a week.

### UTAH

Commodore Utah Bulletin Board (Salt Lake City) (801) 277-3913 24 hours a day, 7 days a week.

### WASHINGTON

Northwest Commodore User Group Bulletin Board (Edmonds) (206) 743-6021 24 hours a day, 7 days a week.

### WISCONSIN

C.U.S.S.H. (Racine) (414) 554-9520 24 hours a day, 7 days a week.

### WYOMING

Southeast Wyoming Commodore Bulletin Board (307) 637-6045 24 hours a day, 7 days a week.

### CANADA

ASC Microsystems Bulletin Board (Thunder Bay, Ontario) (807) 345-7199

6 p.m. – 8:30 a.m. Monday through Wednesday; 9 p.m. – 8:30 a.m. Thursday through Friday; 24 hours on weekends and holidays.

Nortek Bulletin Board (416) 487-2593 24 hours a day, 7 days a week.

PSI Word Pro Bulletin Board (Toronto, Ontario) (416) 624-5431

7 p.m. – 9 a.m. Monday through Friday, 24 hours on weekends.

TPUG Bulletin Board (Toronto) (416) 223-2625 24 hours a day, 7 days a week.

## PROGRAMS WITH THE WORKS



#### COMMODORE 64, VIC 20,

Writing good programs is not an easy task. Introducing INSIDE BASIC, a series of well documented programs which include: program overviews, suggested changes, line-by-line descriptions, listings, and variable charts. Learn the workings of a well-designed program in order to create your own. There's something for everyone—games, business applications, and educational programs.

**KENTUCKY DERBY—\$19.95:** All the fun of a day at the roces including hi-resolution graphics. You and your friends can have hours of enjoyment betting on your favorite horses and winning big bucks! You can even change the names of the horses for more fun.

**FORM GENERATOR—\$19.95**: The preparation of forms can be a mess. With this easy-to-use program you can generate anything from labels to invoices.

TASK ORGANIZER—\$24.95: This useful program keeps you on top of your work schedule. Enter new tasks and projects with deadlines and track them through completion. Automatically lists jobs in priority order.

QUIZ ME—\$14.95: This is the ideal program to demonstrate the computer's ability to present materials, ask questions, and score you. After learning this one, you can make a quiz for any subject.

ASK YOUR DEALER OR ORDER DIRECT: Specify program, brand of computer, cassette or disk (add \$5,00 for disk). Send check or money order—add \$2,00 shipping and handling. C.O.D. and credit card orders call (215) 825-4250 (add \$1.50 service charge). PA, NJ residents add 6% sales tax.

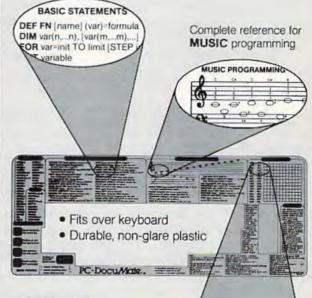
Commodore 64 and VIC 20 are registered trademarks of Commodore Business Machines. Atari 400/800/1200 are trademarks of Atari, Inc.



## **PLAYFUL MADE USEFUL**

Stop playing games and start programming your Commodore® with **PC-DocuMate™**, the keyboard template designed with the new programmer in mind. **PC-DocuMate™** surrounds the keyboard with logically formatted, comprehensive reference data. The essential information you need is at your fingertips. Programming your VIC-20® or Commodore 64® has never been easier. Order your **PC-DocuMate™** today for only \$12.95!

BASIC statements and options are documented



#### **FEATURES**

- · Control keys defined
- BASIC language reference (Commands/Statements/ Functions)
- Music programming guide
- Screen memory map
- · Color graphics reference
- VIC-20® and CBM-64® versions

SCREEN MEMORY MAP COLOR CHAR 0 1 2 3 4 38400 7680 38422 7702

Color and character SCREEN map defined

#### PC-DOCUMATE TM IS ONLY \$12.95 (includes shipping)

Please send personal check, money order, or credit card information. Specify VIC-20® or Commodore-64® version. Foreign orders add \$5.00 (except Canada). No COD's please. Telephone orders: Call 919/787-7703. NC residents add 4% sales tax.

No-Risk, Moneyback Offer: If you are not completely satisfied, return your PC-DocuMate™ to us (undamaged) within 10 days for a full refund.

Systems Management Associates 3700 Computer Drive

P.O. Box 20025, Dept. H-1 Raleigh, N.C. 27619



return to the menu and choose option 2, Survival Kit, which is another menu. Select option 3 from that menu for an explanation of the bulletin board. You can run through these sections in about half an hour, and you'll save many times that after

only a session or two.

One of the first things you'll notice when using the system is that there are two sets of commands, one for the main area of CompuServe and another for the Commodore SIG. CompuServe prompts you to enter a command with an exclamation point (!), while the SIG prompts you by printing *Function*: on your screen. You don't need the CompuServe commands to use the bulletin board, other than the *GO* command to get to the SIG.

Once you are on the SIG, you can get additional help as you proceed by entering a question mark (?) at the *Function:* prompt. The system will then list options available to you at that point. You can also get specific information about commands by typing "?" followed by the command – for example "?R" will tell you about the Retrieve command.

When you can move around the SIG easily, you're ready to streamline your technique. Instead of paging through the messages one by one, for example, you can search them selectively by typing SF for Search Forward. When the system prompts Search Field:, you respond with either F (From), T (To), or S (Subject). Every message begins with those three categories, so you'll be able to search every message. Next, the system prompts Search String, to which you respond by typing a word. CompuServe's computer then searches the category you choose, looking for the desired word.

When the computer finds a match, it shows you the heading in question and asks if you want to continue or reply. When the search is complete, you will have a chance to look at the entire message. A similar command is RS, Retrieve Selectively – but instead of getting only the headers, you'll get the entire message each time the computer finds a match. With these two commands, you can retrieve messages of interest to you without having to waste a lot of time looking through the entire list.

The CompuServe subscription that comes with the VICmodem is only temporary, and you can use up your free hour of connect time pretty fast if you spend much time exploring the Commodore bulletin board and other CompuServe offerings.

When your free hour on CompuServe is used up, you can subscribe permanently at no extra charge. When you first log onto CompuServe, you'll be asked either to sign up permanently (option 1) or go directly to the main menu (option

2). Option 1 immediately gives you two more hours with your current password – at the normal charge of \$5 per hour. After signing up, you'll get a new password and ID number in a couple of weeks.

At \$5 an hour, you can run up a sizable bill if you lose track of time. But it's lots of fun – like having an electronic mailbox with hundreds of pen pals at your fingertips, plus a static-free CB radio with a range of 3000 miles.

As Chris Scott says, "You've just got to return to see your friends."







Vic 20 and Commodore 64 are trademarks of Commodore Electronics Ltd.





## ITH SOFTWARE FROM ABACUS



#### **SCREEN GRAPHICS 64**

- Adds 24 commands to BASIC.
- Plot points, lines, boxes, circles and fill in hires and multicolor.
- Define and animate sprites easily.
- Includes demos tutorial and manual.
- \$24.95 FOR TAPE
- \$27.95 FOR DISK



#### SYNTHY 64

- Full featured music and sound synthesizer.
- Easy entry and editing of notes and commands.
- Control ASDR, filters, waveforms etc.
- Includes sample music and manual.
- \$29.95 FOR TAPE \$32.95 FOR DISK



#### **CHARTPAK 64**

- Create Pie, Bar and Line charts in high resolution.
- Enter, edit, save and recall to/from disc.
- Choose any of 8 chart formats and design charts interactively.
- Produce hard copy onto 1515, 1525 or Epson printer.
- \$42.95 DISK ONLY



#### **ULTRABASIC 64**

- Turtle, hires. multicolor and sprite graphics.
- Sound and sound effects.
- Screen copy to 1515, 1525 or Epson printers.
- Includes demos. tutorial, manual,
- \$39.95 FOR TAPE \$42.95 FOR DISK



## TO ORDER NOW

PLEASE WRITE: ABACUS SOFTWARE P.O. BOX 7211, Grand Rapids, MI 49510

For postage & handling, add \$1.50 (U.S. and Canada) ,add \$3.00 for foreign. Make payment in U.S. dollars by check, money order or charge card. FOR IMMEDIATE SERVICE PHONE 616/241-5510

## FREE CATALOG

Ask for a listing of other software for your Commodore-64 or VIC-20.



## THE BEGINNER'S CORNER

C. REGENA

## POKEing Graphics

In my first column, I discussed PRINTing graphics. Another way to put graphics or text on the screen is to use the POKE command. This method is especially useful in animation.

The format for the POKE command is POKE n1,n2 where n1 is a memory address and n2 is a numeric value. Some POKE commands are used for music and sound, as discussed last month. If we use different address numbers, the POKE will not create sound but will have another function.

First, let's try POKE 36879,n2 where n2 can be a number from 8 to 255 (with a few missing numbers in between). This POKE command will change the screen and border colors on the VIC-20. The chart on page 134 in your manual, *Personal Computing on the VIC-20*, tells what value to POKE to get different results. On the Commodore 64, you type POKE 53280,n2 to change the border color, and POKE 53281,n2 to change the screen color, where n2 is any number from 0 to 15.

Let's try a few:

For the VIC 20 For the 64

POKE 36879,78 POKE 53281,12

POKE 36879,15 POKE 53280,1

To get back to normal, just press RUN/STOP and RESTORE, or type POKE 36879,27 on the VIC. On the 64, POKE 53280,14 and POKE 53281,6.

Here is a program to see all the combinations:

#### **VIC Version**

10 FOR I=8 TO 248 STEP 16

12 FOR J=I TO I+7

14 POKE 36879,J

16 FOR D=1 TO 200:NEXT D

18 NEXT J, I

2Ø POKE 36879,27

#### 64 Version

10 FOR I=0 TO 15

15 POKE 53281, I : REM SET SCREEN COLOR

20 FOR J=0 TO 15

30 POKE 53280,J : REM SET BORDER COLOR

40 FOR D=1 TO 200:NEXT D

50 NEXT J, I

### Simple Graphics

Now let's put some graphics on the screen. You'll have to have your manual handy. For the VIC, look at page 144. For the 64, turn to page 138.

For the VIC, the upper rectangle represents the screen of 23 rows by 22 columns; for the 64, the block represents the screen of 25 rows by 40 columns. Each location number is obtained by adding the row and column numbers. This is the n1 number you need for the POKE location. For example, to POKE to row 10, column 4, we would use an n1 of 7878+4=7882 for the VIC, and an n1 of 1384+4=1388 for the 64.

Refer to pages 141-142 in the VIC-20 manual, or pages 132-134 in the 64 manual for a chart of character codes for the n2 number in the POKE command. Look under the SET1 column heading for a symbol you want to print. Find the corresponding number in the POKE column. For example, to draw a spade, the number is 65.

You now have the parameters for a POKE command in graphics. Let's put a spade in row 10, column 4. We know that the command on the VIC is POKE 7882,65 and on the 64 it is POKE 1388,65.

The only problem is that when you draw graphics this way, you won't be able to see them (except on a small number of 64s). This is because the graphics character you POKEd in is the same color as the screen "background," which makes the character impossible to see. One solution is to



change the screen color after POKEing in the graphics.

For example:

#### **VIC Version**

```
10 PRINT" [CLR]"
20 POKE 7882,65 : REM DRAWS WHITE SPADE
  POKE 36879,47 : REM CHANGES SCREEN CO
   LOR TO RED
40 GOTO 40
```

#### 64 Version

```
10 PRINT" {CLR}"
20 POKE 1388,65 : REM DRAWS SPADE
30 POKE 53281,1 : REM CHANGES SCREEN COL
   OR TO WHITE
40 GOTO 40
```

Press the RUN/STOP key to stop the program. Press RUN/STOP and RESTORE at the same time to return to the "normal" screen colors.

## Changing Colors

Suppose you like your regular colored screen and want to draw graphics. You can change the color of your character by POKEing a memory location with a color code. Refer to your manual again bottom of page 144 for the VIC, bottom of page 139 for the 64. You will find a color codes memory map. Each screen location has a number (obtained by adding the row and column numbers shown) for keeping track of color; this will be our n1 number for our color POKE. The color codes are listed on page 143 for the VIC, and at the top of page 139 for the 64. This color code will be our n2 number for our color POKE.

For example, let's use our same spade on row 10, column 4. Find the color memory number corresponding with screen location 7882 on the VIC, and 1388 on the 64. Counting 10 rows down, you should see a 38598 in the VIC-20 manual and a 55656 in the 64 guide. Adding 4, we get 38602 for the VIC, and 55660 for the 64. Note that the difference between corresponding screen and color locations will always be 30720 and 54272 for the VIC and 64 respectively.

So, to put a red spade on the screen, we could use this program:

#### **VIC Version**

```
10 PRINT" [CLR]"
2Ø POKE 7882,65
30 POKE 38602,2
```

#### 64 Version

```
10 PRINT"[CLR]"
20 POKE 1388,65
30 POKE 55660,2
```

You can flash an object by changing the color codes. Try the following program:

#### **VIC Version**

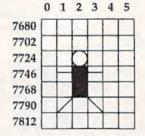
```
10 PRINT" [CLR]"
20 POKE 7882,65
25 FOR C=1 TO 20
26 FOR D=1 TO 100: NEXT D
28 POKE 38602,1
29 FOR D=1 TO 100: NEXT D
3Ø POKE 38602,2
35 NEXT C
```

#### 64 Version

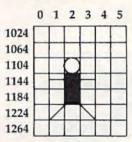
```
10 PRINT" {CLR}"
20 POKE 1388,65
25 FOR C=1 TO 20
26 POKE 55660,6
27 FOR D=1 TO 100:NEXT D
28 POKE 55660,1
29 FOR D=1 TO 100:NEXT D
35 NEXT C
```

You are now ready to sketch a design of your own and then POKE values to draw your picture. Here is a sample program:

#### **VIC Version**



#### 64 Version



#### VIC Version

```
10 PRINT" [CLR]"
12 L = 30720
14 POKE 7726,87:POKE7726+L,2
16 POKE 7748, 102: POKE7748+L, 6
18 POKE 7770,102:POKE7770+L,6
20 POKE 7747,64:POKE7747+L,6
22 POKE 7749,64:POKE7749+L,6
24 POKE 7791,78:POKE7791+L,6
26 POKE 7793,77:POKE7793+L,6
28 GOTO 28
```

#### 64 Version

```
5 POKE 53281,1:REM WHITE SCREEN
10 PRINT" {CLR}"
12 L = 54272
14 POKE 1106,87:POKE1106+L,2
16 POKE 1146,102:POKE1146+L,6
18 POKE 1186,102:POKE1186+L,6
20 POKE 1145,64:POKE1145+L,6
22 POKE 1147,64:POKE1147+L,6
24 POKE 1225,78:POKE1225+L,6
26 POKE 1227,77:POKE1227+L,6
28 GOTO 28
```

To try animation, change the graphics by POKEing different characters or by drawing and erasing characters to move the graphics. Change the above program by adding the following lines can our guy fly?

# Totally Radical!

Your VIC-20 never played like this before.

COME HOW THE

SCORE DEPOSITO IL DIDZ-12

The earth is directly in the path of a speeding asteroid. Fearless Raider Rick has just stepped onto the alien Rick has just stepped onto the alien Rick has just stepped onto the asteroid surface with orders from Captain Rick own with orders from Captain Rick own asteroid surface before it smashes out of existance before it smashes out of existance Rick over the world.

The world Rick over the asteroid surface. He must leap not asteroid surface. And do it all without craters. And do it all without neteorites. And do you may somb. It in the end, you may somb. It is not place his bid for the swill and nerve necessary to get him fiery death awaits him if you get him skill and nerve necessary to gwesome skill and nerve necessary to back to his ship before the awesome black to his ship before the sill and nerve necessary to get him the place in the skill and nerve necessary to get him the place in the plac

Calling all future fighter pilots.
Calling all future fighter pilots.
Captain Fargo needs youl if you can
Captain Fargo needs youl if you can
defend your ship against the aff the
of enemy star-cruisers, control of the
sky is yours. But bewarel Creaturall
sky is yours. But bewarel Creaturall
sky is yours. But bewarel Creaturall
sky is yours at you with light
sides · · · firing at you with or rays.
sides · · · firing at you with or rays.
sides · · · firing at you with or rays
insides · · · firing at you with or rays
wissles and white-heat few hits or
missles and white-heat few hits or
you can take only a few hits or
you'll be destroyed. Only a steady
you'll be destroyed. Factions can say
you'll be destroyed. The challenge is
eye and rapid-fire reactions.

You and your ship. The challenge is
you and your ship.
You'll be destroyed.

Created by Alan Pavilsh

Hold on to your joysticks.
 The Game Brains™ at Boone have just broken through with two red-hot space cases. We call 'em Cyclon™ and Crater Raider™. But you'll call 'em the finest, most radically intense video games that you've ever stuck into your VIC-20.

lenging. The sound's rad. The color and smooth animation will blow you away.

• And when you buy a Boone you get more than just the game. We offer free posters.

Memberships to Captain Fargo's Fan Club. And updates on all new releases. • Cyclon™ and

Crater Raider™ are at your dealers now! Demand the best. Go get 'em!

BCCME

28	FOR :	I=1 TO 50	28	FOR	I=1 TO 50	5
30	POKE	7747,99	30	POKE	1145,99	
32	POKE	7749,99	32	POKE	1147,99	
34	POKE	7747,64	34	POKE	1145,64	
36	POKE	7749,64	36	POKE	1147,64	
38	NEXT	I	38	NEXT	I	
40	GOTO	40	40	GOTO	40	

64 Version

#### The Character Sets

VIC Version

Two character sets are available for graphics, but only one set can be on the screen at a time. You probably have discovered that if you have some printing on the screen and you press the COMMODORE key and the SHIFT key at the same time, all capital letters change to lowercase letters. The first condition is Character Set 1, and the second condition is Character Set 2.

Before you start drawing your graphics, POKE 36869,242 will change to the lowercase mode, or Set 2 on the VIC. To return to Set 1, use POKE 36869,240. On the 64, POKE 53272,23 will put you in Set 2, and POKE 53272,21 will put you back in Set 1. Note that the values to do this that are listed on page 132 of the 64 manual are not correct.

Reverse characters are also available. The reverse of any character on the chart is calculated by adding 128 to the number in the chart.

You can use the PEEK command to see what character is in a particular location or what the color is. You can use the PEEK command to detect a barrier or to detect a crash in a game. PEEK(n) will return the value in memory location n. Some valid commands are:

PRINT PEEK(7911) 200 IF PEEK(A) = 32 THEN 350

At first, PEEK doesn't seem to work with color memory, since when you PEEK it, you get a different number than you POKEd in. To fix this just use:

X=PEEK(n) AND 15

instead of:

X = PEEK(n)

You only have to do this when n is in color memory.

To further demonstrate POKEing graphics, let's look at a couple of sample programs. In Programs 1 and 2, I and J are coordinates to determine the location of the ball. The ball bounces within the boundaries.

## **Graphics In A Game**

Programs 3 and 4 illustrate how you can POKE graphics and create moving graphics for a game.

"Defend" is a shooting game for one person. You are positioned on the left of the screen and need to defend your territory – don't let the invader coming from the right of the screen get to your border.

Line up horizontally with an invader by pressing † to move up and CRSR † to go down, then shoot by pressing either the space bar or the F7 key. You score ten points for each invader you successfully shoot, but you lose five points if you miss.

After you have played this game once or twice, change it into your own game. Use different graphics and colors. Change the motion to vertical instead of horizontal. Change the scoring. After you reach certain scores, perhaps you could change the shapes of the invaders and vary their speed.

The following description is for the VIC version of the program. It is almost perfectly accurate for the 64 version as well: the major differences are that all sound commands have been removed from the 64 version, and that certain POKEs to color memory have been added that are required by the 64, but not by the VIC.

#### **VIC Program Description**

Lines	Explanation
1	Turn on the volume for sound; initialize TS for the top score.
2	Define function R(X) to calculate the location numbe for a random row; branch to line 200.
10	Clear screen; set screen and border color. Initialize variables. N is the location of your ship, SC is the score, and D is difficulty level.
20	Place defending ship on screen.
22-25	Randomly place invaders, making sure invaders are not on the same row as the player.
30	Detect which key is pressed. If it is one of the firing keys, branch to line 60.
32-34	If arrow keys are pressed, move up or down.
35	Increment L to determine speed of invaders.
36	Increment invaders' positions; move one spot to the left.
37-42	If an invader reaches left side of screen, branch to line 100 to end game.
44-50	Move invaders; branch back to receive next key press.
60	Make firing noise and blink defender.
62-68	Check positions of invaders to see if one was shot.
70	Decrease score by five if shot missed.
72-78	Procedure if invader is shot; choose new invader position.
80	Increase score by ten; clear invader; stop noise.
82-84	Print score and branch back for next key press.
90-94	Check boundary position of defender, then draw defender on screen in new position.
100-110	Procedure at game's end.
120-160	Print ending message, score, and high score.
170-190	Print option to try again and branch appropriately.

See program listings on page 120.


200-280 Print instruction screen.

# ARCADE-GAME FEVER?

MICRODIGITAL offers 4-WAY RELIEF for your VIC 20!



Exciting Colorful! Definitely ARCADE-STYLE games that run on the VIC 20 without memory expansion using joystick or keyboard!



#### WATCH OUT!

Your mission, should you decide to accept it, is to capture tokens and keep a sharp eye peeled for the gremlins that are chasing you. A fast, action-packed maze-and-chase game with high-resolution graphics and excitement-building sound.



#### JUST LIKE THE REAL THING!

An action-packed pinball game featuring 1 or 2 players, realistic gravity, flippers, high-resolution graphics, and super pinball sounds. You pull the plunger, flip the flippers, light the lights, and rack up the points. But watch out, you can TILT!



#### FANTASTIC! THRILLING!

A space game filled with exciting graphics and life-like sound! You've got to land your galactic fighter craft beyond the defenses of a hostile enemy while lasering and bombing through tunnels, caverns, and a city maze, and outmaneuvering rockets, wiggies, and meteor showers.




CASSETTE for VIC 20"

#### EXCITING! JOYSTICK-CRUNCHING!

CASSETTE for VIC 20"

A new generation of grid game with super color graphics and arcade-like sound. You are a lonely little painter who must completely paint increasingly complex grids before the nasty grid chasers catch you!

A fast machine-language program with 256 different grids to challenge you.



VIC 20" is a trademark of Commodore Business Machines, Inc.

## MACHINE LANGUAGE FOR BEGINNERS

RICHARD MANSFIELD, SENIOR EDITOR

## DISASSEMBLING

Program 1, a disassembler, is one of two major tools you'll be using when you work with machine language. In order to understand what it does, we'll first need to look briefly at the other major tool, an assembler.

An assembler is used to write an ML (machine language) program in the same way that BASIC is used to write a BASIC program. An assembler lets you type in ML instructions like LDA #8 and then translates the instruction into numbers and POKEs them into memory for you. Take a look at Program 3. The first line, numbered 884, says LDA (LoaD the Accumulator) with the number eight. This same instruction appears in different form in line 882 of Program 2: DATA 169,8. An assembler would translate your LDA instruction into the number 169. If you're just starting out with ML, these instructions won't mean much to you yet, but for now all we want to do is get a feel for the broad concepts of ML.

To look at "assembling" another way, it helps to realize that there's a similar process going on when you write a BASIC program. After you type in a BASIC command, the BASIC interpreter translates it into a "token," a single-byte representation of the command, and stores the token in memory. So, a line of BASIC is stored inside the computer in a different form than you would see on the screen when you type it in. The word "LIST" would be stored in four bytes, but the command LIST would be crunched down by BASIC into only one byte. Similarly, an assembler takes your LDA and turns it into the number 169, which can be stored in a single byte. These words – LDA and LIST – are for our convenience. They are easier for us to work with. The computer only needs numbers and so BASIC and its ML equivalent, an assembler, accepts the words, but stores numbers.

### An Understandable Version

Of course, you need to go the opposite way sometimes, to go from the numbers back to the words. If the computer stores, interprets, and executes programs as pure numbers, how can we examine or modify a program? We don't want to study a list of numbers, however efficient they are for the

computer's internal use (see Program 2). Program 1, a disassembler, does for ML what the LIST command does for BASIC programs. It takes a look at a compressed, numeric, machine-readable program in memory and prints out an understandable, human-readable version.

Last month we created a short ML program, RAMtest, which put every possible number (0 through 255) into every memory cell in your computer's RAM memory. A fragment of that program appears in Programs 2 and 3 here. If you type in and SAVE Program 1, then type in and RUN Program 2, you can LOAD in Program 1 again and, when the disassembler asks you for START AD-DRESS, type 884. That's the address where the fragment starts in RAM memory. You'll then see your screen fill with the disassembly of the ML fragment (Program 3).

At this point, you will probably find it difficult to understand this disassembly listing. As you begin to learn the meaning of ML instructions, however, the purpose of this fragment will become clear. As a quick explanation: line 898 copies a number from the "accumulator" into a cell in RAM memory. Then line 900 compares the RAM memory cell against the accumulator. If they are the same (BEQ means Branch if EQual), then we are sent down to lines 925 and 926 where the number in the accumulator is raised by one. We go back and test the same cell over and over, raising the number each time so we can see if that cell will hold all the possible numbers.

Just the way that IF/THEN tests in BASIC, if we had a bad memory cell and the number was found to be not equal in line 900, we would "fall through" the BEQ to line 904 which would print out an error message on the screen to alert us about the bad memory. By the way, we've been calling the numbers on the left side of Program 3 "line numbers." In fact, they're memory addresses where the instructions were found in RAM. It's useful, though, to think of them as similar to BASIC's line numbers. They serve the same purpose.

Don't be concerned if this is difficult to follow. We're jumping into ML to get our feet wet. It's

OPPY DISK DRIVE FOR VIC-20 AND COMMODORE 64

## **EXPANSION PRODUCTS FOR** YOUR MICROCOMPUTER

Super Disk is a Commodore compatible disk drive designed to interface to the various Commodore computers such as the PET, VIC-20, and the Commodore 64. The disk drive is compatible to the model 4040, 2031, 1540, and 1541 disk drives and recognizes programs generated on any of these disk drives. The capacities are comparable to those found on the Commodore drives, and Super Disk recognizes the full instruction set of the Commodore drives. Super Disk offers 8K RAM area within the disk unit, and a serial and an IEEE bus interface. The following technical specifications apply to Super Disk.

Disk Parameters: 5.25 inch single-sided, double density diskette media; number of tracks -35; number of sectors per track — 17 to 21 (variable); sector size — 256 bytes; number of sectors per disk — 683.

Capacities: User sectors per disk — 667; disk capacity — 174,848; data capacity — 168,656; relative data capacity — 167,132; program capacity — 168,656; directory capacity — 144 Filenames.

Electrical Interface: Power requirements - input voltage — 110/220 volts +/- 10%; frequency — 50 or 60 Hertz; power — 30 watts. Computer interface — Commodore type SERIAL bus or Commodore type IEEE bus.

System Features: 16K ROM based operating system; 8K RAM area; 6511Q Microprocessor; Power on self test diagnostics.



Win a FREE trip to Hawaii Join our "Grow With Us" Club The more you buy the better are your chances. Details at your Dealer

Ask for us by name MSD



(214) 241-3743

MSD also makes Port Expanders, RAM cartridges, Games, Audio Cassette Interface, Monitor Cables and Terminal Emulation Software.

> **Dealer Inquiries:** 1-800-527-5285

PET, VIC-20, and Commodore 64 are trademarks of Commodore Business Machines, Inc. Super Disk is a copyright of Micro Systems Development, Inc.

11105 Shady Trail . Suite 104 . Dallas, Texas 75229

likely that you learned BASIC the way I did: by working with the language and making lots of mistakes and not fully understanding what was going on at first. So we'll plunge into ML by starting off with the main tools, the assembler and the disassembler. You won't be able to use them with very much skill to begin with, but just working with them is probably the fastest way to learn. After we've explored disassembling a bit, we'll go on to work with an assembler in an upcoming issue.

## Trying It Out

We can conclude with a few comments about the disassembler. There are several graphics features of this disassembler which can make it easier to visualize the programs it disassembles. All branching instructions (like BEQ), JSRs, and JMPs (the equivalents of GOSUB and JUMP) are offset on the screen to indicate that the flow of the program might be taking a new course at that point. Likewise, the RTS instruction (ReTurn from Subroutine, the equivalent of BASIC's RETURN) causes a line to be drawn, marking the end of a subroutine.

Line 210 PEEKs the ML command from memory. If it cannot make a match against the array containing all legal ML instructions (lines 820-960), a "?" is printed on screen in line 230. When you

Immediate shipment if in stock. If personal check is sent, allow additional 2 weeks.

Prices subject to change Shipment subject to availability. Ships UPS Int collect Commodore 64 and VIC-20 are registered frademarks of Commodore Electronics, Ltd.

see a series of question marks during a disassembly, it means that you are not disassembling an ML program, but rather have come across a "data table." This would be a list of names or words which might be used by an ML program, but is not actually ML code.

You can use the disassembler to look into the heart of your BASIC language. Just give an address between 40960-49151 as the START ADDRESS for the 64 (between 49152-57343 for the VIC), and you can see the insides of one of the most complex ML programs ever written: your BASIC. Next month we'll learn how to go directly into BASIC and access some of its ML subroutines.

See program listings on page 121. 🔀



PHONE: (212) 796-6200



# Connect your computer to the air! MICROLOG

The "AIRWAVES" that is, they're literally crackling with interesting things to listen to. Did you know that you can get local and overseas news a day ahead of your daily paper's publication? Weather stations, news services, ships and "HAM" radio operators all use the SHORT-WAVE radio bands daily for radio-teleprinter and Morse code communication. The Microlog AIR-1 plugs into your computer just like a "game cartridge." The single board AIR-1 contains both program in ROM AND radio interface circuit. All you need is a typical short-wave receiver, with CW capability (BFO). Connect your radio speaker and off you go . . . tuning in the world of digital communications. Instead of "COSMIC BLIVETTES" on your video screen, you'll be watching text readout from all sorts of stations around the world ... free for the listening ... a whole new use for your home computer . . . SHORT-WAVE DXing on RTTY and Morse. The manual lists some suggested times and frequencies, and your standard printer can provide a permanent record of copy. The AIR-1 will even tell you what Morse speed you're copying and provide built-in send/receive code practice! For HAM radio use the AIR-1 will also send and receive RTTY/CW with AFSK/PTT and CW keying outputs. Convenient plug-in jacks make connection to your radio a snap. "On-Screen" tuning indicator and versatile program make it easy to use. The simple, one board design makes it inexpensive. And Microlog know how makes it best! If you've been looking for something to spice-up your computing, try the ultimate "peripheral" and connect your computer to the AIR-1.

The complete AIR-1 for the VIC-20 is \$199. ("64" soon) See it at your local dealer or call Microlog Corporation, 18713 Mooney Drive, Gaithersburg, Maryland 20879. TEL (301) 258-8400. TELEX 908153.

Note: VIC-20 is a trademark of Commodore Electronics, Ltd.

## MICROLOG

INNOVATORS IN DIGITAL COMMUNICATION

# News From The Summer CES

## More Software, Lower Prices

Tom R. Halfhill, Editor

The Summer Consumer Electronics Show (CES) is one of the largest trade shows in the world. A showplace for everything from video recorders and stereos to videogames and personal computers, it annually attracts about 100,000 industry retailers and distributors who try to decide what the public wants to buy in the coming year. Here's a report on the latest developments that affect owners and users of Commodore computers.

his summer's Consumer Electronics Show, held in Chicago in June, was the biggest ever for the personal computer industry.

It was so big, in fact, that almost all of the videogame and computer exhibits had to be housed in their own building down the street from the main convention hall. Floor space was as dear as Manhattan real estate. And many of the elaborate exhibits cost as much as Silicon Valley housing.

During the four-day show, nearly a score of new personal computers selling for under \$1000 were introduced. Coleco shook up the industry by announcing a package that includes a computer with 80K of memory, detachable keyboard, high-speed tape drive for mass storage, letter-quality printer, game controllers with numeric keypads, word processing software, and an arcade-style game – complete for \$600. What's more, it plays all ColecoVision game machine cartridges and will be available in a version that costs only \$450 for those who already have a ColecoVision to plug it into.

Atari, Inc., also attracted attention with its completely new line of four XL series computers, ranging from \$199 for a 16K model to about \$1000

for a 64K machine with built-in modem, speech synthesizer, and double-sided/double-density disk drive.

But although shiny new hardware wins the most glamour appeal, some really significant news at the show was related to software – especially for Commodore users.

Commodore showed no new computers at CES, but did announce the largest single software introduction in the history of the company: more than 70 programs for the Commodore 64 and VIC-20. The bulk of these programs are the result of a recently formed software division at Commodore which has been charged with strengthening the company's software support, often exploited as a weakness by competitors.

Of even greater significance, Commodore is beginning to push home computer software in the same way it has succeeded in mass-marketing home computer hardware – by drastically slashing retail prices. Cuts of up to 50 percent were announced.

"We broke price barriers with the VIC-20 and Commodore 64, and now we're doing the same thing with software," said Sig Hartmann, president of the new division. "We want everyone to know that Commodore's in the software business."

They're not alone, however. In another important move, Atari formed a new subsidiary, Atari Publishing, to sell hit Atari computer games for competing computers – including the VIC-20 and Commodore 64.

Taken together, these developments mean that software for the industry's most popular home computers – the VIC and 64 – should be increasingly plentiful and affordable. The summer of 1983 may mark the turning point in home computer software, much as the summer of 1982 did for hardware.

## GYPSUM CAVES



## **Daylight Never Felt So Good.**

Gypsum Caves is the new computer challenge from AdVENTURES. More than just another 2 minute shoot-'em-up, Gypsum Caves requires timing, common sense, and concentration. One game may last hours or even days.

The player attempts to negotiate the twists and turns of the caves, using objects found along the way to traverse the obstacles and solve the riddles leading to the mysterious final room. Color graphics and sound complete the experience.

Gypsum Caves by Brian Wagner

C64 or VIC 20 Introductory Price

Cassette.....\$14.95 Disk..... \$16.95



CALL TOLL FREE

1-800-835-2222

In Washington D.C. area call (703)360-0301

of all the software introduced at the Summer CES by Commodore, perhaps the most interesting was the first edition of the new *Magic Desk* series for the Commodore 64.

Magic Desk I – Type and File is a cartridge described by one Commodore representative as "Commodore's answer to Apple's Lisa." Lisa, of course, is Apple's \$10,000 business computer that comes with a series of

programs integrated to an unprecedented degree, controlled by a tabletop "mouse" device that reduces keystrokes to a minimum. Magic Desk is an economy version of the same concept, designed and priced for home users instead of well-heeled

businessmen.

When the computer is switched on, the main screen displays a "menu" of choices, as do thousands of other programs – except the Magic Desk menu is a color picture of an office. Inside the office is a desk with a typewriter, index file, telephone, calculator, and financial journal. Beneath the desk is a wastebasket. There's also an artist's easel sitting nearby, and a vertical file cabinet with a digital clock on top. Floating in the air above all this is a hand with a pointing finger. The hand can be moved all over the screen with a joystick.

To select a menu option, you point to the corresponding object with the finger. Pressing the joystick trigger button then loads the appro-

priate program off disk.

For example, pointing to the typewriter selects a typewriter-like word processing program. The screen clears to a white sheet of "paper," and a typewriter carriage with paper guides, margin stops, and a moving striker for a cursor appears. (The word processor is so much like a typewriter that you must even hit RETURN at the end of each screen line.) After writing a document, you can return to the main screen by pointing the finger at another symbol. Once back at the desk, you can delete a file by throwing it in the wastebasket, or store it away for future reference by pointing to the file index or cabinet. You can retrieve files from the cabinet with the floating hand, stick them in the typewriter, and edit or rewrite them. By opening a file drawer, you can search through files, sort them, rearrange them, and so on.

While Magic Desk I supports the typing and filing functions, additional programs in the series would have to be purchased to take advantage of all the features portrayed by symbols in the "office." The next cartridge will include calculating and home budgeting. The telephone and artist's easel raise some fascinating possibilities – maybe



Magic Desk I, the Commodore 64's answer to Apple's Lisa.

it will be possible to transfer files over phone lines using Magic Desk and the VICmodem, and perhaps a graphics drawing subprogram will be added in the future. Interestingly, the symbols themselves can be redefined to provide even more functions. For example, the file index could be reprogrammed as alphabet blocks to symbolize an educational program, or as a guitar to represent a music program.

The Magic Desk cartridge, which contains 32K of Read Only Memory (ROM), will be priced at under \$100. Commodore says it is scheduled for delivery by early fall.

Like Magic Desk, most of the other new Commodore software also is for the 64, though the VIC-20 wasn't ignored, either. The 64 software is priced substantially under \$100, and the VIC software under \$30. All of it was promised for delivery within 60 days, which means it should be available

by the time this issue appears.

As an indicator of the new low prices, each package in the "Easy Software Series" for the 64 will sell for under \$50. This includes EasyScript 64, the long-awaited word processor which incorporates the best features of Professional Software's WordPro; EasyCalc 64, a cartridge-based spreadsheet; EasyFinance I through EasyFinance V, a series of small business programs; and Easy Codewriter, a utility that allows nonprogrammers to generate their own filing programs.

Other programs shown for the Commodore 64:

• Seven business programs on disk, including The Manager (a data base system), MultiPlan (a spreadsheet for CP/M), General Ledger, Accounts Receivable/Billing, Accounts Payable/Checkwriting, Inventory Management, and Payroll. Selling these packages for under \$100 is a real breakthrough, especially since programs such as MultiPlan cost several times that much on competing systems.

 Six adventure games on disk, including the popular Zork series, plus Starcross, Suspended, and

Deadline.

 Wizard of Wor on cartridge, the first talking game for the speech module introduced at the Winter CES.

- Eighteen entertainment cartridges, including Avenger, Blueprint, Clowns, Jupiter Lander, Kickman, Lazarian, LeMans, Number Nabber/Shape Grabber, Omega Race, Pinball Spectacular, Radar Ratrace, Seawolf, Speed Bingo Math, Starpost, Star Ranger, Supersmash, Tooth Invaders, and The Visible Solar System.
  - Two music programs on cartridge, Music

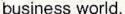
## \$40 Can Make A Home Computer A Business Computer

#### If you own a VIC-20™ or Commodore 64%

someday you may consider getting a more sophisticated computer for your business.


That could cost you thousands of dollars. Or just \$40. (\$50 for PractiCalc 64.)

Forty dollars will buy a PractiCalc software program for your VIC-20 and suddenly your VIC will be able to do many business tasks that have made Apple® and IBM® computers so popular in the



With PractiCalc and a VIC, you can devise

budgets, and make business projections instantly!



## See what PractiCalc can do for you.

You can keep track of expenses, investments and inventory.

Maintain and instantly search\* files of customers.

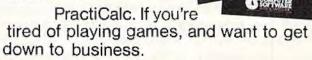


long rows of numbers - instantly.

Even turn numbers into graphs.\*

PractiCalc makes it practical to play with numbers, in a way you never could with pencil and paper. Sit down at your VIC. put in PractiCalc, and tasks that would

normally take hours, take minutes.



## COMPUTER SOFTWARE ASSOCIATES

+ C+ + C+:

\*Denotes leatures available only on PractiCalc 64 and PractiCalc Plus C-64" and VIC-20" are trademarks of Commodore Business Machines, Inc. Apple\* is a registered trademark of Apple Computers, Inc.: IBM\* is a registered trademark of International Business Machines, Inc.



Machine and Music Composer, for the plug-in synthesizer keyboard first shown at the Winter CES.

Super Expander 64, a cartridge which adds

graphics and sound commands.

 Two new programming languages on disk, PILOT and Logo.

Ten new programs were introduced for the VIC-20, including VICwriter, a word processor (disk); SimpliCalc, a spreadsheet (disk); VICfile, a data base manager (disk); Know Your Personality (tape); Know Your Own I.Q. (tape); Know Your Child's I.Q. (tape); Robert Carrier's Menu Planner (tape); Quizmaster, a quiz-writing tool (tape); Starpost, an arcade game (cartridge); and Number Nabber/Shape Grabber, an educational game (cartridge).

Commodore also released the third edition of the Commodore Software Encyclopedia, an 800-page directory of nearly 2000 programs for all Commodore computers, including independent software. The book sells for \$19.95 and is available from

Commodore dealers.

Although Commodore announced no new computers at the Summer CES, there was a little news on the hardware front.

Firing another shot in the ongoing price war with Texas Instruments and Atari, Commodore chopped the wholesale cost of the 64 from \$360 to about \$200, effective immediately. Since mass retailers can qualify for even lower wholesale prices, this means the 64 will be selling for under \$200 retail by the time this issue appears. It seems like only yesterday that the 5K VIC-20 was a tre-

mendous bargain at \$299.

Some people - including TI and Atari, you can bet - are wondering just how much lower Commodore can drop the price of the 64. Partly it depends on how long TI and Atari can afford to stay in the race. Both companies are suffering huge losses, ironically because they're selling too many computers at prices which are too low. If the price war gets even rougher, it's considered possible that the 64 might bottom out in the \$125 range - perhaps even as low as \$100. If this point is reached, Commodore probably would have to upgrade the VIC to keep it competitive, maybe by expanding memory to 16K and packaging it with software. Wait and see.

A few products announced at the Winter CES were shown again at the summer show, and release dates generally were pushed back to the fall. These include the Commodore Speech Module, the Digi-Drums, and the plug-in synthesizer keyboard for the 64. Commodore also showed an updated prototype of the portable Commodore 64, first shown at the Winter CES as the SX-100. It's been renamed the Executive 64 and now has a



Commodore's Executive 64, a portable version of the 64 home computer.

single built-in disk drive (second drive optional), built-in six-inch color monitor, and a tentative retail price of \$995. All other features are identical to the Commodore 64. Of course, some of these details could change again before the computer finally hits the market.

One computer that wasn't shown was the P Series announced at last summer's CES. Also known as the P128 or P-500, this was planned to be a souped-up version of the 64. It was to include 128K of Random Access Memory (RAM) expandable to 896K, a much larger keyboard, the more advanced 4.0 BASIC, and the same color graphics and sound features as the 64. Initially announced at \$995, it was later lowered to \$795.

Unfortunately, it appears the P128 has suffered the same fate as the Max Machine, the lowend game machine/computer also announced last summer. On the verge of delivery, the P128 has been canceled.

There was no official explanation. Unofficially, Commodore sources say the company preferred to concentrate efforts on projects deemed more worthwhile, such as keeping up with demand and strengthening software support for the other computers.

Instead, the P128 has been redesigned as the B128/256-80, a business computer. Gone are the Commodore 64-style color graphics (although the sound chip was retained). It is still planned to have 128K RAM expandable to 960K, 4.0 BASIC, the large keyboard, and the 6509 microprocessor chip (compatible with the VIC's 6502 and 64's

## NEW Software VICTM

CRICKET - From the company that brought you Asteroidz, Munchman and a host of other





CRICKET



PARATROOPER



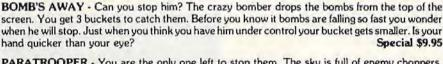
MOW



ALIEN INVASION



will love and hate. All you have to do is get Cherp from one side of the road to the river and then across the river. Not so fast though. First you have to figure out how to dodge the traffic and get to the center. Then how are you going to get across the river? Look here comes a log — even a turtle. Hitch a ride across the river and jump from one to the other. Keep a sharp eye out for Ade the Gator. He loves to have crickets for lunch. How many times can you get across the road and river. You will have to work as fast as you can. Time limit and bonus. You will find this game addictive and challenging and it will entertain you with hours of fun and enjoyment. BUG BLAST - If you think Centipede was fun — look out for BUG BLAST. A new and fast action arcade game with realistic smooth action, quality hi-res graphics and trouble. Its very calm as the first wave attacks. Only a few bugs to kill. Just shoot thru the cactus and wipe them out. After a few attacks you feel you have everything under control. Now the attacks really start. Those protection areas have to go. Blast away. Will they ever stop? OK - the BUGS got me this time. Now its my turn. Just one more time - BUG BLAST - Now its your turn to get even.



PARATROOPER - You are the only one left to stop them. The sky is full of enemy choppers. Paratroopers keep dropping into your area with non-stop barrage of enemy troops. They are out to destroy you. This new game is an unbeatable blend of arcade action and quick thinking strategy. You must make every shot count — don't be to fast on the trigger. Every time you hit a chopper or paratrooper you get extra points. Wait until you see the climax of this game — you won't believe it! This is a multiple skill level game with razor-sharp graphics and sound.

MOW - Get ready for the fast and furious action of the craziest mower you have ever seen. How much grass can you cut? Joystick moves your mower around as fast as you dare. Watch out for granny's dafodils and grandpa's radio antenna.

COSMIC CRUZER - Bring the coin-op game into your VIC. 3 Scenarios. Your Cruzer moves over a mountainous landscape & into a tunnel of surface · to · air missle, silos and ground · to · air weapons. If you can make it in and out of the tunnel you fly into the asteroid field. Drop bombs and fire missiles at the fuel dumps to keep your fuel supply up. If you are really good you can get to the base and try, to destroy it. We don't know of any one that has hit the base yet. Maybe you will be the 1st. Cosmic Cruzer is a fun filled magnificently rendered home video game that will last for months of challenge, Highly addicting, Hi-Res Graphics, Color & Sound. SPECIAL PRICE - \$14.95

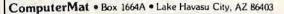
SPACE PAK - Can you survive? 3 space games with the sights and sounds of arcade games. The excitement builds as the action is un-ending. Blast away at everything in sight. The alien attacks will stop at nothing to destroy you. Prepare for battle, there is no escape, unless you can help. Can you survive? Hi-Res, Color, Graphic & Sound. Joystick or keyboard.

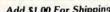
ALIEN INVASION - Invaders from space are attacking your home planet. Hurry and man your lasers and prepare your robot forces for the inevitable attack of the Alien Invaders. The excitment builds as you command a battery of missile bases in a bunker. Each invader has a laser aimed right at you. Will they ever stop. Only you can save the Galaxy. You can compete with 4 people in the solar system. There are 20 levels of play. If you destroy the Aliens in the correct order you will receive bonus points. Can you get the top score?

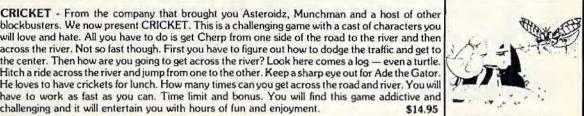
TARGET COMMAND - The whole West Coast is being bombarded and only you can save it. You are at the controls of the missile launcher and hold the destiny of our country in your hands. It takes a cool head, not hand and fast reflexes to zap those missiles right out of the air. Get ready to pulverize — atomize and vaporize them. Oh, my God, those warheads are heading right for our ammo dumps. They are everywhere. NO ONE CAN SAVE US — EXCEPT YOU. You must move your laser into position and fire as fast as you dare. Time limit with arcade style excitement. Protect your ammo at all costs. 10 levels of play.

SNAKEOUT - Slip your snake into position and score by chomping the blocks. Watch the way you slither because your escape routes get smaller. 2 Bonus games included.

HEAD-ON - Please do not buy this game if you are the type that says "I'll play it just one more time". Players have been known to start playing HEAD ON at 8:30 p.m. and at 2 a.m., wonder where the time went? Have you ever tried to explain to someone why you played a game for five and a half hours. We know of no remedy for the addiction to HEAD ON except to beat the VIC on level 9. No one has done it, YET, will you? We think not. Move your car as fast as you can dare around the tracks. You get 3 cars and MUST avoid the computer car. Points for the most dots covered. Bonus cars, nine levels of play. \$14.95







**BUG BLAST** 



TARGET COMMAND



COSMIC CRUZER



SPACE PAK



**HEAD ON** 



A prototype of the B128/256-80, a business computer that is replacing the canceled P128.

6510). However, screen size has been expanded from 40 columns to 80. Other features planned at this writing include an IEEE-488 slot (as on the Commodore PET computers), an RS-232C serial interface, a user port, and the capability to add co-processors to make it compatible with popular business-oriented operating systems, such as a Z80 chip for CP/M, or an 8088 chip for CP/M-86 and MSDOS (used by the IBM Personal Computer). The B128/256-80 should be available in 1984.

Commodore wasn't the only company showing interesting products for Commodore computers. Independent companies had some new offerings, too.

Maxtron, of Montebello, California, was exhibiting a speech synthesizer for the VIC called the Chatterbox. It's a standard cartridge with a DIN plug that attaches between the computer and the TV. Almost anything typed on the keyboard is pronounced through the TV speaker. It even says "run" when you RUN a program and "ready" when it's done. The retail price was not yet determined, but should be under \$75.

Mosaic Electronics, of Oregon City, Oregon, introduced the RAMMASTER 32 for the VIC, a memory expander that brings the computer up to 37K and adds a pause switch, expansion port, write-protect switch, and a disabler switch that allows cartridges to be safely unplugged without turning off the computer. The price is under \$150.

Cardco, Inc., of Wichita, Kansas, introduced eight new products for both the VIC and 64. There was the Cardprinter/LQ1, a letter-quality daisywheel printer (\$599); the Cardprinter/DM1, a 40-column dot matrix printer that uses standard 2¾-inch adding machine paper (\$149); the Cardboard/5, a five-slot expansion interface for the 64 (\$69.95); Cardkey/1, a 16-key numeric keypad for the VIC and 64 (\$39.95); Printer Utility Programs, software that allows screen dumps and other tricks with the VIC and 64 (\$19.95); Mail Now, a mailing list program for the 64 (\$39.95); and Write Now, a car-

tridge word processor for both the 64 (\$49.95) and VIC (\$39.95). Write Now, incidentally, appeared to be a very sophisticated word processor at a bargain price. A chaining feature allows book-length files even on an unexpanded VIC.

Unitronics, of Oakland, California, besides introducing a new computer of its own at CES, also exhibited the Waferdrive Module for the VIC and 64. This is a high-speed mass storage device that uses Exatron Stringy Floppy technology (see "Review: Exatron Stringy Floppy For VIC And 64," COMPUTE!'s Gazette, July 1983). The Waferdrive Module plugs into the computer's expansion slot and allows you to save and load programs on small endless-loop tape cartridges called "wafers." In some cases a Waferdrive is as fast as a disk drive. Unitronics says the Waferdrive Module will be available this fall for under \$100. That price



The Unitronics Waferdrive Module, a low-cost mass storage device for the VIC and 64.

includes two blank wafers and a game, *Miner* 2049er, recorded on a third wafer. In addition, the VIC version includes 8K of memory expansion, plus 2K for the Waferdrive Module's operating system. Unitronics hopes to have 30 to 40 commercial programs available on wafers this fall, too.

Alphacom, Inc., of Campbell, California, introduced two low-cost printers that will work with the VIC and 64. The Alphacom 42 is a 40-column dot matrix printer that has dot-graphics capability for printing finely detailed pictures. It is a thermal printer that uses heat-sensitive paper and a hot-wire print head instead of ink ribbons. The price is \$169, including an interface cable for the VIC and 64.

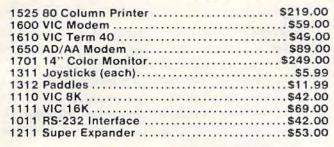
The Alphacom 81 is an 80-column dot matrix printer that also uses thermal paper. It, too, has



## CK commodore

## COMMODORE 64.

## DWARE





1541 SINGLE DISK DRIVE

\$249

1530 DATASETTE 69°°



1520 COLOR PRINTER/PLOTTER

### SOFTWARE

169

commodore	ARTWORX C-64 Cassettes	HES VIC 20 Cassettes	MICROSPEC
906 Super Alien \$12.00	Bridge 3.0\$14.95	TorgS14.00	VIC 20 Cassettes
910 Radar Rat Race \$12.00	C-64/VIC 20 Cassettes	Skier	Spelling Bee-Grades 2,3,4,5 or 6\$8.0
917 VooDoo Castle\$15.00	Teacher's Pet\$11.95	Tank Wars\$14.95	Math Drill
922 Cosmic Cruncher \$15.00	BRODERBUND	The state of the s	Portfolio Manager\$16.0
923 Gorf\$15.00	VIC 20 Cassettes	Pak Bomber	Data Manager
924 Omega Race\$15.00		Dam Bomber\$12.95	VIC 20 Disks
10 VIC Reference Guide\$15.00	Shark Trap	Maze of Mikor\$14.95	General Ledger
BM 64 Reference Guide \$18.00	Multisound Synthesizer\$16.00	Laser Blitz	Mailing List Manager\$35.0
ASY BUSINESS SERIES		Pinball	Inventory Package \$69.0
C-64 Disks	VIC 20 Cassettes	Tank Trap	Payroll\$69,0 Oata Base\$49.0
asy File\$39.00	Motor Mouse\$23.00	VIC Forth\$47.95	C-64 Cassettes
asy Finance\$15.00	Centipode\$23.00	HES Mon\$29.00	
asy Mail\$15.00	Froggee\$23.00	HES Writer\$29.00	Black Box
asy Script\$39.00	C-64 Cassettes	Aggressor\$31.95	Color Sketch\$20.00
Vord/Name Machine \$12.00	Froggee\$23.00	Synthesound\$47.95	Match Maker\$16.00
PROGRAMMER SERIES	CREATIVE SOFTWARE	Shamus\$29.00	C-64 Disks
C-64 Disks	VIC 20 Cassettes	Protector\$32.00	Mailing List Manager\$45.0
ssembler\$15.00	Home Finance	Turtle Graphics	Inventory Package
.000	Home Inventory\$16.00	C-64 Cartridges	General Ledger
liot	VIC 20 Cartridges	HES Mon\$29.00	Data Base\$69.00
et Emulator\$15.00	Astro Blitz\$29.00	HES Writer \$35.00	Black Box\$16.00
creen Editor \$15.00	Black Hole \$29.00	NUFEKOP	Color Sketch \$22.00
ideo/Music Support \$15.00			Match Maker\$20.00
ART & MUSIC SERIES	Choplifter\$29.00	VIC 20 Cassettes	TRONIX
	EPYX	Alien Panic\$10.00	VIC 20 Cassettes
C-64 Disks	VIC 20 Cassettes	Race Fun-Orag Race\$16.00	Galactic Blitz\$19.9
Ausic Machine \$12.00	Sword of Fargoal\$24.00	The Catup	Swarm
fusic Composer	Rescue at Rigel	Exterminator	Sidewinder
Meta Music I	Ricochet	C-64 Cassettes	VICTORY
FLOPPY DISKS	QUICK BROWN FOX	3-D Man\$16.00	C-64/VIC 20 Cassettes
Maxell	VIC 20 Cartridge		
/erbatum\$26.00	Word Processor	ROMOX	Adventure Pack I (3 games),\$12.0
lephant \$18.95	UMI	VIC 20 Cartridges	Adventure Pack II (3 games) \$12.00
	VIC 20 Cartridges	Princess and Frog\$24.00	Annihilation\$16.00
CARDCO.	Amok\$30.00	Anteater\$26.00	Grave Robber
ight Pen\$32.00		Туро\$26.00	Kongo Kong\$16.00
assette Interface\$29.00		RAINBOW	Trek\$11.00
Parallel Printer Interface \$69.00		C·64 Disks	PROFESSIONAL
minute of the second se	Viterm A		SOFTWARE
		Writer's Assistant\$95.00	

#### computer mail order €ast WEST No risk, no deposit on C.O.D. orders. Pre-paid orders receive

Dept., 906A, In PA Call (717)327-9575 477 E. Third St. Williamsport, PA 17701 free shipping within the UPS Continental United States with no waiting period for certified checks or money orders. Add 3% (minimum \$3.00)shipping and handling on all C.O.D. orders and credit card orders. Larger shipments may require additional charges. NV and PA residents add sales tax. All items subject to availability and price change. Call today for our new catalog.

800-648-3311

Dept. 906A, In NV Call (702)588-5654 P.O. Box 6689, Stateline, NV 89449

dot-graphics capability. An interface cable for the VIC and 64 allows the Alphacom 81 to reproduce the full Commodore character set, including graphics – normally possible only with Commodore printers. It will sell for about \$200, interface included. Alphacom says both printers should be available by fall.

he biggest news at CES regarding independent software for Commodore computers was Atari's landmark decision to become a "third-party"

supplier.

The newly formed Atari Publishing subsidiary will sell hit Atari games for the VIC, 64, TI-99/4A, Apple II, and IBM PC. For those who have been following the home computer price wars, this move might come as a surprise. It would seem to undercut one of Atari's frequently cited selling points for its own computers: namely, that competitors – particularly Commodore – lack a good selection of software, especially popular arcade games. Why would Atari want to boost the software support for competitors by selling versions of its best games?

In a word, profits. Because of the aggressive price-cutting of the past 12 months, no one is making much money selling home computers. This is despite record-breaking sales figures. In fact, Atari and TI are losing money. So far, Commodore is making money, but not as much as it could without the competition. Instead, all the companies believe that the true profits are in follow-up sales – peripherals and software. Especially software.

That explains their strategy of the past year – cut computer prices to the bone to get as many machines into the hands of consumers as possible. The companies hope to create "captive markets," so to speak, for their accessories and software.

Therefore, Atari apparently reasoned, why not convert our most popular games to work on other computers and reap some benefits from our

competitors' success?

The result is Atari Publishing. Among its first products will be seven hit arcade games for the VIC and 64: Pac-Man, Centipede, Defender, Dig Dug, Donkey Kong, Stargate, and Robotron. All will be sold on cartridges at a suggested retail of \$44.95.

Will the other computer manufacturers, including Commodore, follow this line of reasoning and also begin selling software for other computers? This question was put to a Commodore spokesman at a CES press party. Interestingly, he did not rule it out as a future possibility. But for now, Commodore is fully occupied with its push to make enough programs for its own machines, let alone anyone else's. Instead, Commodore seems to be retaliating by cutting its software

prices – making "outside" software seem less attractive. However, if this ignites a price war over software as it has over hardware, all the home computer manufacturers will be forced to rethink their strategy. The profits have to come from somewhere.

**B**esides Atari, other outside suppliers of software for Commodore computers were showing new wares at CES, too. Here are some highlights:

Creative Software, of Sunnyvale, California, was showing four new games. *Moondust* and *Save New York* are for the 64, *Rat Hotel* is for the VIC, and *Pipes* will be available for both computers. All will sell for \$39.95.

Pipes won a prize at the show as the best educational program for the home market. Designed for youngsters between 6 and 14, it requires players to maneuver a plumber to install a costeffective and efficient water network. The trick is to fit together certain lengths of pipe, joints, and valves without ending up with any leaks.

Human Engineered Software (HES), now selling its titles under the name HesWare, announced more than a dozen programs for the VIC and 64. Some are licensed from other companies which sell primarily to the Apple and Atari markets.

For the VIC-20, HesWare has licensed Spinnaker Software's Kindercomp, Story Machine, and Facemaker (educational games very popular among Apple, Atari, and IBM users); Synapse Software's Necromancer, Slime, and The Pharaoh's Curse (graphic adventures); and ISA Software's Benji series of educational games.

For the 64, HesWare will sell Turtle Trainer and Turtle Tutor, introductory programming packages; Synthesound 64, a polyphonic music program;

and Maze Master, a fantasy adventure.

For both computers, HesWare has acquired rights to six popular Japanese arcade games: Rally X, The Pit, Chameleon, Mr. Jong, Mr. TNT, and Rootin' Tootin'. All will be released this fall on cartridges.

HesWare also exhibited a new VIC game, Laser Zone, and another program for both computers, Attack of the Mutant Camels. The latter is a sequel to HesWare's hit game Gridrunner (see "Inside View: Programmer Jeff Minter," COM-

PUTE!'s Gazette, August 1983).

Overall, the Summer CES was good news for software-hungry Commodore users. As more and more Commodores are sold, the market becomes harder and harder for programmers to ignore, so the software outlook should brighten considerably in the next few months. Coupled with Commodore's own trend toward lower prices, VIC and 64 users have something to look forward to.

#### COMMADORE 64 VIC-20

8 Expansion Connectors

Each Switched Individually

**Fully Enclosed** Chassis

Master Power Switch with 2 110v AC OUTLETS for computer

and accessories RIBBON CABLE

Connection for convenient placement

LED DISPLAY RESET Button

h

0

4

U

endo

0

n

a

N

XO

o

120 day chassis 1 yr power supply WARRANTIES

> finger tip selection of

game and other Cartridges

Optional 5 volt **Power Supply** removes power load from your computer

THE SOFT-AWARE BOX the most advanced expansion chassis

> \$149.00 each Power Supply \$35.00 each



### SOFT-AWARE

OCCUPUTED PERIPHERALS AND BOFTWARE (714) 594-8205

P.O. Box 725, Glendora, CA 91740

VIC-20 and CBM 84 are trademarks of Commodore Business Machines



DATA TRAC / C-06, C-12, C-24

From the leading supplier of Computer Grade Cassettes, new, longer length C-12's (6 minutes per side) provide the extra few feet for some 16K programs.



Premium 5-screw shell with leader - BASF tape



Internationally acclaimed. Thousands of repeat users.



Error Free . Money back Guarantee

	C-06	C-12	C-24	Hard Bx
1 Dozen				
2 Dozen	13.00	14.00	17.00	4.00



orde

of

hours

48

within

pedd

Ī

SPECIAL 500 C-12's 38¢ each Shipping \$17.00/500
w/labels add 4¢ w/boxes add 13¢



TRACTOR FEED . DIE-CUT **BLANK CASSETTE LABELS** \$3.00/100 \$20.00/1000

#### CASSETTE STORAGE CADDY

Holds 12 cassettes w/o boxes Includes edge labels \$295 EACH and Index card



#### BASF QUALIMETRIC



FLEXI-DISC

514" SSDD, Soft Sect. Lifetime warranty:

\$26,95/10 \$120.00/50 \$215.00/100

#### MICRO CASSETTES in convenient short lengths

	MC-10	MC-20	MC-30
1 Doz	16.50	18.00	19.00
2 Doz	32.50	34.50	36.00



premium shell with leaders. Includes box.

#### SHIPPING/HANDLING \$3.50 Any quantity (except 500 special)

NOTE: Outside 48 Contin. States shipping \$3.50 PLUS \$1 per caddy; per dozen cassettes or dozen boxes; per 10 discs

In Cont. U.S. shipments are by UPS unless Parcel Post requested.

California residents add Sales Tax

#### WRITE FOR FREE BROCHURE ASK FOR QUANTITY DISCOUNTS



**YORK 10** Computerware 24573 Killridge St. # G. Canoga Park. CA 91307

## COMMODORE 64" and VIC-20 Programs

## Microfe M

VIC-20™ (cassette)

Chimp Chase . Blasteroids Cosmic Crusader • Allied Defense VIC Amortization • VIC Twist Trip & Party Planner . Alphabet Soup Cribbage . Tronic Cycle Fire! Fire! • Ultimate Tank (8K) Cosmic Crystals . Mail It 20 (8K) Mail It 20 (Disk) • Rebel Defender (8K) Pro Football (BK) . Space Fox I & II Carnac Caverns (16K) Stock Master 20 (8K)

#### Commodore 64™ (cassette)

Trip & Party Planner . Cribbage Twist 64 • Tronic Cycle 64 Carnac Caverns . Mail It 64 Super Sprite . Stock Master Ultimate Tank 64

#### Commodore 64<sup>th</sup> (disk)

Cribbage 64 • Carnac Caverns Mail It 64 . Super Sprite Stock Master • Ultimate Tank 64 Microtext (Word Processor) Micro Checking • Micro Data (Data Mgmt.) . Tronic Cycle 64

#### Available from these Distributors:

U.S.A.

Kapri International 7419 Clybourn Ave. Sun Valley, CA 91352 213-765-2774

Software Distribution Services 1280 Main Street Buffalo, NY 14209 800-828-7250

M. Weingrod Co. 219 N. Milwaukee St. Milwaukee, WI 53202 414-271-8855

Excel Dist. Inc. 10132 Dupon St. Plainview, NY 11803 516-349-9235

CANADA

Cybertech Trading Corp. 3rd Floor 800 W. Pender St. Vancouver, BC V6C 2V8 800-663-9767 in Canada 504-278-4848

Hobbycraft Canada 24 Ronson Dr Rexdale, Ontano M9W 1B4 416-241-2661

Multimiero 9200 Claveau St Anjou, Quebec H1J 1Z4 514-354-3810 Canadian Video Wholesalers 5475 Pare' St. Suite #200 Montreal Quebec H4P 1P7 514-735-1109

Softsource Dist of Canada 3870 Chesswood Dr Downsview, Ontano **M3J 5M6** 416-630-7712

#### INTERNATIONAL

International Trade & Indus. P.O. Box 100-Jeddah Saudi Arabia 6421930

Dzisott 123 Clarence St. Sydney, Australia 2000 295330

Direct Software P.O. Box 68548 Auckland 2, New Zealand 7755882

> Little Wizard Manufacturing P.O. Box 152 Milwaukee, WI 53201 414-968-2558

"Commodore" & "VIC-20" are trademarks of Commodore Electronics Ltd

## HOTWARE

## A Look At This Month's Best Sellers And The Software Industry

Kothy Yokol, Editorial Assistant

Thi Mon		Last Month	Thi Mon		Last Monti
Co	mmodore 64 Entertain	ment	-	VIC-20 Entertainment	
1	Jumpman (Epyx)	=	1	Choplifter (Creative Software)	1
2 3	Zork I (Infocom)	5	2	Shamus (HesWare)	-
	Temple of Apshai (Epyx)	1	3	Gridrunner (HesWare)	7
4	Robbers of the Lost Tomb	_	4	Turmoil (Sirius)	-
	(Timeworks)	7	5	Demon Attack (Imagic)	-
5	Suspended (Infocom)	4	6	Sea Wolf (Commodore)	=
6	Wall Street (Timeworks)	-	7	Gorf (Commodore)	3
7	Squish 'Em (Sirius)	-	8	Snackman (Microdigital)	8
8	Centrapods (Commdata)	-	9	Adventure Pack II (Victory)	- <del>-</del> = -
9	Fast Eddie (Sirius)	= =	10	Rat Hotel (Creative Software)	100 m
10	Zork III (Infocom)	8	***	a aa	
	Commodore 64		Λī	C-20 Home/Business/Uti	шү
		<u> Andrews and a second a second and a second</u>	1	Turtle Graphics (HesWare)	7
	Home/Business/Utility		2	Home Office (Creative Software)	_
1	Word Pro 3 +	3	3	HES Writer (HesWare)	2 5
	(Professional Software)		4	Totl Text (Totl)	5
2	Money Manager (Timeworks)	-	5	Household Finance	<u> </u>
	(tie) Data Manager (Timeworks)	-		(Creative Software)	
3	Turtle Graphics (HesWare)	-	6	VIC Forth (HesWare)	-
4	Dome Business (Computhings)	<u> </u>	7	6502 Professional Development System	-
5	Totl Text (Totl)	5		(HesWare)	
6	HES Writer (HesWare)	1			
7	Totl Label (Totl)	6		VIC-20 Educational	
8	Easy Script (Commodore)	-	1	Pipes (Creative Software)	
9	Calc Result (Handic)	2	2	Spills and Frills (Creative Software)	
0	ommodore 64 Educatio	nal	3	Touch Typing Tutor (Taylormade)	_
100		1101	4	Coco 2 (HesWare)	_
1	Coco (HesWare)	-	5	Flash 'n Spell (Qumax)	_
2	Kinder Comp (Spinnaker)	_		The state of the s	
3	Facemaker (Spinnaker)	- 1			
4	Hey Diddle Diddle (Spinnaker)	-			
5	Touch Typing Tutor (Taylormade)	- 1 <del>-</del> - 1			

## Dry Spell?

What we've heard consistently this month from retailers is that overall sales are slow. "Dismal," as one retailer in Idaho put it. "The longest dry spell we've seen," according to another. Speculation about why this is happening ran from "summer activities" to "the economy" to what is probably the biggest factor: competition from discount stores.

Since we started HOTWARE last month, we have lost two of our sources for the last reason. Many discount stores can sell Commodore 64s, VIC-20s, and software at a lower price than typical computer shops because they can buy their stock in larger quantities at greater discounts. The smaller computer stores usually offer more personalized service and more knowledgeable salespeople, which means greater overhead. Because of the price competition, however, some of these specialized shops are dropping products which they cannot sell.

That's why some retailers who helped usher in the microcomputer revolution by selling those first machines are now discontinuing them. The discounters, though, are contributing in their own way; their aggressive pricing is making computers more attainable by more people. This does tend to throw some business back to the computer stores. Many retailers are emphasizing their differences from the discounters by offering computer classes and by serving as consultants for first-time computer owners.

Still, this "dry spell" certainly does not mean that software sales as a whole are going down—they are just not living up to certain expectations. Long-awaited new software for the Commodore 64 is doing well.

### **Commodore 64 HOTWARE**

The Commodore 64 hotware list seems to change greatly each month. Several factors may contribute to this: the capabilities and newness of the computer itself (which means that programmers are only beginning to explore its potential), the rapidly declining price of the 64 (which means thousands of new owners are entering the software market each month), and the recent flood of Commodore 64 software.

There were lots of changes in the entertainment category. Infocom continues to dominate the list: it holds positions two, five, and ten with its Zork I, Suspended, and Zork III. The Epyx game Temple of Apshai fell to third place, but it was replaced by Jumpman, another Epyx game. Timeworks made its debut on our HOTWARE list with games in fourth and sixth place: Robbers of the Lost Tomb, which sends you on an adventure in search of sacred tablets in ancient Egypt; and

Wall Street, which makes you a Wall Street investor with a million dollars to spend. Sirius also appears for the first time with Fast Eddie and Squish Em, adventure games that pit you against various critters and "sneakers" as you try to obtain treasure.

Not many changes in the home/business/ utility category. Popular programs *Turtle Graphics*, *Totl Text*, and *Totl Label* remain best sellers. They are joined by two new programs from Timeworks, *Money Manager* and *Data Manager*, which tied for second place because many retailers sell them as a package. *Dome Business* by Computhings and *Easy Script* by Commodore appear for the first time in fourth and eighth place.

In educational software, second, third, and fourth place were taken by Spinnaker with Kinder Comp, Facemaker, and Hey Diddle Diddle. HesWare (formerly HES) claimed first place with Coco (watch for Coco 2 to appear here soon), and Taylormade's Touch Typing Tutor again appears on the list this month in fifth place.

#### **VIC-20 HOTWARE**

VIC-20 software sales seem a bit more stable than those of the Commodore 64, though there are a number of new entries in the entertainment category this month.

Creative Software and HesWare dominate the list in all three categories. Creative Software takes first and tenth place in entertainment with Choplifter and Rat Hotel; second and fifth in business with Home Office and Household Finance; and first and second in education with Pipes and Spills and Frills. All of these Creative Software programs, with the exception of Choplifter, are new to the list this month.

HesWare's Gridrunner moved up a few notches to be the third best-selling game. Shamus, licensed from Synapse by HesWare, is a scrolling maze adventure originally written for the Atari that landed in second place in its first month on the list. Turtle Graphics, HES Writer, VIC Forth, and the 6502 Professional Development System (a cassette-based 6502 assembler package) are HesWare's best-selling business programs this month, while Coco 2 made its debut in the No. 4 slot in educational programs.

Imagic's *Demon Attack* premières in fifth position in the entertainment category, followed by two from Commodore: *Sea Wolf* and *Gorf. Adventure Pack II* from Victory Software appears in ninth place in its first month on the list.

COMPUTE!'s Gazette
Toll Free Subscription Order Line

800-334-0868 In NC 919-275-9809

## Demon Star

FOR VIC AND 64

Stan McDaniel

Packing arcade-style quality into the unexpanded 5K VIC-20 is a tough BASIC programming challenge, but I think you'll find that "Demon Star" comes through with flying colors (plus sound and custom graphics). Your universe is being invaded by Demon Stars, which appear at unpredictable intervals and can destroy all life forms in their vicinity. A defense shield protects your home area, but vast amounts of energy are needed to maintain it.

Your mission: to penetrate lifeless areas already devastated by Demon Stars and to transmit energy units back to your home planet.

Your starship moves horizontally, vertically, and diagonally, controlled by a joystick. The joystick fire button shoots matter conversion torpedoes. When you are not busy defending yourself from Demon Stars or chasing dangerous Quasars, you convert celestial objects into valuable energy units by scoring direct hits with your torpedoes. Nebulae net you five energy units, single-spiral galaxies ten units, stars 15, and double-spiral galaxies 20.

Blasting Quasars

Quasars appear frequently, accompanied by a deep-pitched warning sound. If you do not destroy a Quasar before it disappears, you lose 500 energy units. An energy drop below zero destroys your ship, as does a collision with any celestial object. Demon Stars show up less frequently than Quasars, but they are far more dangerous. Their negative energy field restricts the range of your torpedoes, and failing to hit a Demon Star within

When you shoot down

a Quasar, you receive 100 energy units. A Demon Star gains you a whopping 500 units. In addition, you receive a 100-unit bonus every time you manage to collect 1000 units on your own. But watch out! When your energy store exceeds 3000, your ship will begin moving to a more densely populated area of the universe, and Demon Stars will appear with greater frequency. To help you keep track, your total accumulated energy units are displayed continuously. A timer also appears whenever a Quasar or Demon Star enters your area.

## Preparing Demon Star – **VIC Version**

The VIC-20 version of Demon Star consists of two programs: the main program, and a second program which records a special data file on the cassette tape following the main program. Turn on your VIC, type NEW, and then type in the main program (Program 1). It is fairly long and very compact, so you must type with care. If possible, have a friend read back the program from the screen

> check the printed version. Many errors can be caught

after you have typed it, while you

this way.

After the main program has been typed and proofread, copy it to cassette with a SAVE "DEMON STAR" command, then rewind the tape and issue a VERIFY "DEMON STAR" command. When the verification is complete, press the STOP button on the recorder. Now clear memory with NEW and type in the "DATA" program (Program 2). When this is completed accurately, type RUN. You will be prompted to press PLAY and RECORD on the recorder. When

60 COMPUTEI's Gazette September 1983

the allotted time costs

you your ship.



## VIC 20 and 64 Software in Our Stores or By Mail



HES WRITER

HES WRITER HES WRITER HES WRITER HES WRITER HES WRITER



From Synapse Software It's the 21st century, and you're the SHAMUS, looking for your arch-enemy, the Shadow, to destroy him. You're armed with Ion-Shivs, the most powerful weapons in the galaxy. Can you handle the Shadow's henchmen: Robo-Droids, Whirling Drones and Snap-Jumpers, all armed and evil? Can you find the Shadow in his lair of 4 levels with 32 rooms each ... every one of them dangerous? Intensive arcade action, requires joysticks

COM 64 TAPE OR DISK \$34.95



Ten explosive battles! An incredibly fast and challenging game where players out-maneuver deadly Battle pods. dodge destructive Stalker bombs and go head-to-head with alien Oblitoiets

43557 VIC20 16K Tape \$29.95 \$23.96 20% off till

Sept. 10



81 Best Sellert

Can you rescue the hostages captured by the Bungelings? First you'll have to make careful plans for your helicopter rescue mission. But hurry — every minute counts! Who knows what the Bungelings have in mind? Requires joystick.

42332 VIC 20 ROM \$44.95 \$35.96 20% off till Sept. 10

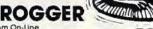


Atari Edition By Sally Larson from Creative

The BASIC programming manual written for kids from flowcharts to color graphics, including the sure-to-please program, "Scare Mom with an Elephant." Detailed instructions and sketches plus glossary of statements and commands. With lesson plans and tips for parents and

34524 Softcover, \$5.95

## FROGGER




One of the most popular arcade games ever - now available for your home computer! Just as in the arcade game, you must dodge heavy traffic and jump the moving logs in the stream to get home. Fantastic graphics! Requires Joystick

COM 64 TAPE OR DISK \$34.95

## MUTANT

Save the powerhouse from hoarders of plutonium crazed mutants swarming out of burrows. In two action packed parts, for one or two players, the ruthless mutant slayer manipulates laser barriers to find the mouth of the burrow. The challenge is to descend while dodging falling rocks, destroy the mutant eggs with an explosive charge and climb to the surface to detonate it - all with the risk that you may be eaten alive!

VIC 20 Rom, \$39.95



by John Paulson from Early Games Co. Nine, colorful, non-aggressive, interactive games de-

velop basic skills and creativity as they entertain young children 21/2 to 6 years old. Includes numbers, letters. shapes, and names plus a drawing option. No adult assistance needed!

34287 VIC20 **TAPE \$29.95** 




TURTLE GRAPHICS by David Malmberg from HES

Fun, easy-to-use computer language lets even beginners create colorful artistic pictures while painlessly learning all the basics of programming. Thirty commands include those for color, sound, motion, logical conditions, calculating, brancing and subroutines. Menu driven program with trace mode makes it easy to follow the logic.

42152 VIC 20 ROM \$39.95

## by Jerry Bailey from HES

HES



42118 VIC 20 ROM \$39.95 \$31.96 COM 64 ROM \$44.95 \$35.96 20% off till Sept. 10

VICALC

A handy calculator program! ViCalc's ten memory regis ters and four data registers are visible at all times on the screen. You get arithmatic and math functions, percentages, random numbers and compound interest tables with a single keystroke, then store the answers.

Precision with 0 to 9 places. 42422 VIC 20 Tape \$14.95





#### The Program Store NOW OPEN IN Greensburg, PA Business Sheraton District Route 30 Westmoreland Mall ★ Rte. 30 East Greensburg, PA 15601 (412) 838-1604

## VIC 20 **PROGRAMMERS**

by Commodore from SAMS

This comprehensive 300 page manual is the complete reference guide. Provides vocabulary, programming tips, suggestions on how to improve your skills and a special section on I/O operations. For Vic 20 users, it's indispensable!

41735 Softcover book \$16.95

#### Over 2500 Programs for TRS-80,

OR KIDS

Visit our other stores: 829 Bethel Rd., Columbus, OH Seven Corners Center, Fall Church, VA W. Bell Plaza, 6600 Security Blvd., Baltimore, MD White Flint Mall, Rockville Pike, Rockville, MD Harvard Square, 13 Dunster St., Cambridge, MA Westmoreland Mall, Rte. 30 East, Greensburg, PA Coming soon to Philadelphia

PROGRAM JTORE

Franchise openings available in selected cities

For Information Call 202-363-9797

ATARI 400/800, APPLE, IBM & VIC 20.

To Order Call Toll-Free 800-424-2738

In Virginia call (703) 556-9778

MAIL ORDERS: Send check or M.O. for total purchase price, plus \$2.00 postage & handling. VA.: add sales tax. Charge cards: Include all embossed information.

© 1983 The Program Store, Inc.

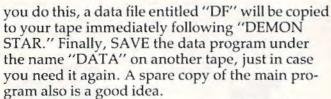




Item	Tape/Disk/Book	Postage				
					State	
		☐ MASTER	RCARD	Card #		Exp



In "Demon Star," the spaceship (center) must avoid crashing into celestial objects while hunting explosive Quasars. (VIC-20 version.)




To play the game, plug a joystick into the VIC game port. Insert the Demon Star tape into the cassette player, rewind it, and issue a LOAD command. You will be prompted to press PLAY on the recorder. When the program completes loading, leave the PLAY button down and enter a RUN command. The screen color will change and a WAIT message will appear.

Wait patiently while the program loads the data from the data file. You will see the tape stop and start several times. Do not interfere with this process. The loading is complete when a screen prompt, "LEVEL?," asks you for your choice of skill levels (there are ten levels of play). Press STOP on the recorder, type a number (the skill level you want) between 1 and 10, and press RETURN.

I prefer to start at level four, but a first-time player might want to pick level two or three. As soon as the level is entered, the screen color will shift to deep blue, and after a few moments the Demon Star universe will scroll majestically into view. Your starship will be resting at the bottom left of the screen. After a brief pause (giving you time to look things over), the ship will take off, bent upon its energy-gathering mission.

## Demon Star Strategy

If there are any celestial objects immediately in front of the ship which might interfere with your takeoff, press the fire button immediately and hold it down. The obstructing objects will be destroyed as your ship gets under way. Yellow double-spiral galaxies are worth the most, so head



"Demon Star" for the Commodore 64.

for them (controlling direction with the joystick) and start firing. Your normal firing range is about one-third of the screen width. When a Demon Star is on the screen, the range drops to slightly less than one-fourth of the screen width.

When a Quasar appears, you must find your way to it and fire your torpedo within the time limit, making some split-second decisions about the shortest path through the maze of objects. You will have time to blast one or two objects out of your way, if necessary. An unvanquished Quasar drains 500 energy units, so you will want to accumulate more than 500 units as soon as you can to keep from blowing up (which happens, remember, anytime your energy drops below zero). The best way to insure survival is to destroy five Quasars right away.

When you reach higher levels of play, blast strategically placed objects out of your way quickly, carving out paths which give your ship easier access to all areas of the screen. Your ship and your torpedoes can move across the screen border and come back on the other side; do not forget this when you are in a tight spot!

The entry of a Demon Star is heralded by a blinding flash, followed by the roaring of pure negative energy. Keep calm enough during this nerve-rattling display to find the Demon Star, get into firing position, and destroy it before your time runs out. Demon Stars are the same color as regular stars, so even though they have a different shape, you have to be sharp-eyed to spot them in time.

The skill levels automatically advance as you score more points. A beginning player starting at skill level four will find it difficult, but not impossible, to reach a score of 1000. If you manage to accumulate more than 6000 energy units, you will be playing at level eight. An expert will reach 10,000 units at this level. Master players will be

able to play at skill levels nine and ten. The game will not advance automatically to these highest levels, so the player must select them when the game starts.

If your ship is destroyed, your total score will be displayed, and you will be asked if you want to play another round. Typing Y will start a new round, and typing N will exit the program. If you exit the program by accident and you want to play again, type RUN 7, not just RUN.

### **Customizing The VIC Program**

For those who would like to change some of the characteristics of play, the following information will prove helpful. To make changes in the program, follow the editing procedures in the first two chapters of *Personal Computing on the VIC-20* (the manual that came with your computer).

Lines 12-16 lower the screen out of visible range, print the game universe on the screen, and scroll the screen up again. The expression (3\*SK) in line 13 determines the number of celestial objects which will appear on the screen for any selected skill level (SK). If you want to make the game easier you can change this to (2\*SK). Note the FOR/NEXT loop at the end of line 16; it is important, because the delay it creates gives the player time to look over the situation before the action begins. To create a longer delay, make the loop maximum greater than 1000.

The main program loop is in lines 17-33. The IF statement at the end of line 17 sends the program (at random intervals) to the Quasar/Demon Star routine at lines 63-66. If you want the Quasars and Demon Stars to appear with greater frequency, decrease the argument of the function FNR. For example, change FNR(10) to FNR(8). Increasing the value will decrease the frequency.

If a player runs out of time when a Quasar or Demon Star is on the screen, the IF statement at the end of line 18 sends the program to a "time out" routine at lines 72-74. As the program stands, a player has about 12 seconds before running out of time. To increase the amount of time, increase the figure 700 in line 18.

As you know, the torpedo firing range is inhibited by the appearance of a Demon Star. This is accomplished in line 63 by the expression RG = 5, lowering the range (RG) to five screen locations or about one-fourth of the screen width. Changing the value of RG at this point will change the Demon Star's effect upon the range.

The normal range of the torpedo is set by RG=8 in line 8. The current value of eight screen locations seems just right. The longer you make the range, the easier the game will be. If you decide to try out a different range, you must change the value of RG not only in line 8, but also in line 46

(this is where the range is reset to normal after a Demon Star has been destroyed).

Scoring for objects hit is accomplished by lines 46-48. The formula PT = PT + ((L-41\*5) in line 47 sets the point scores 5, 10, 15, and 20 for each of the four types of objects. Changing the "5" to "6" here would change the scores to 6, 12, 18, and 24. Line 48 sets the value of a Quasar, and line 46 establishes the 500-point value of the Demon Star. The bonus points are controlled by lines 67-69.


Another scoring control appears in line 73, where PT=PT-500 decreases the score when a Quasar "times out." To vary the amount of decrease, change the figure 500 in this line.

If you have any questions or comments regarding Demon Star, please feel free to write me at the address given below. I will be happy to provide you with a verified cassette copy (for VIC only) of the game and the data program upon receipt of a cassette, a self-addressed, stamped cassette mailer, and \$3.

Stan McDaniel 315 Oakdale Avenue Mill Valley, CA 94941

See program listings on page 113.





In addition to being a challenging game for the VIC and Commodore 64, "Potholes" demonstrates how user-generated graphics can produce an arcade-quality display in an unexpanded VIC.

A chance remark about the condition of our local streets sparked the idea for a game I call "Potholes." After my introduction to the VIC-20, I felt it had more potential than that demonstrated by programs in the owner's manual. With this in mind, I set about to develop a program demonstrating features usually displayed in video games.

Potholes provided an ideal way to explore how to combine a unique playing field, custom graphics characters, a multicolor display, sound, and fast movement in a single program. In addition, the ultimate challenge was to squeeze the program into an unexpanded VIC-20 without losing the custom graphics.

### **A Good Citizen**

A symmetrical city map provides the basic layout for the game. The streets are filled with potholes. Two cars, each a different color, are parked at opposite corners of the city. You, the player, a public-spirited citizen, are determined to fill the potholes by driving through the streets. For each pothole you fill, you gain five points. The score is displayed and constantly updated as you obliterate the potholes.

Meanwhile, the street commissioner (the computer) is determined to replace the potholes so he can keep his street crew busy. He also wants

to stop the do-gooder so he can get back to his desk. As he dashes through the streets trying to intercept you, his car leaves a trail of potholes.

Your car moves under keyboard guidance. The commissioner's car automatically takes a preset course at first, but as play continues, the commissioner becomes smarter and assumes an intercept course. A collision between the two cars terminates the play. The score is moved to the HIGH SCORE block, and the SCORE block is reset to zero. The playing field is reset, and the cars are returned to their respective corners for the next play.

The multicolor display and the cars are the more unusual aspects of the game. The cars not only change direction, but also maintain proper orientation to the direction of movement. The custom characters which make up the playing field and cars demonstrate the high-resolution display capabilities of the VIC-20:

## **Overcoming The Problems**

Moving a custom character (such as the car) about a playing field poses three primary problems: position control, character protection, and low memory overhead. Memory overhead was a major concern in developing a program of this type. To meet this requirement, a two-part program approach was used.

The initialization (Program 1) is literally the heart of the game. It contains the data for the custom characters and loads it into a block of protected memory. This prevents the data from being destroyed when the main program is loaded. After the initialization program is run, it automatically self-destructs to free memory space occupied by



QUEST - A NEW IDEA IN ADVENTURE GAMESI Different from all the others. Quest is played on a computer generated map of Alesia. Your job is to gather men and supplies by combat, bargaining, exploration of ruins and temples and outright banditry. When your force is strong enough, you attack the Citadel of Moorlock in a life or death battle to the finish, Playable in 2 to 5 hours, this one is different every time. TRS-80 Color, and Sinclair, 13K VIC-20. Extended BASIC required for TRS-80 Color and TI99/A. \$14.95 each.

32K TRS 80 COLOR Version \$24.95. Adds a second level with dungeons and more Questing.



WIZARDS TOWER - This is very similar to Quest (see above). We added wizards, magic, dragons, and dungeons to come up with a Quest with a D&D flavor. It requires 16k extended color BASIC. 13k VIC, Commodore 64, TRS-80 16k Extended BASIC, TI99/A extended BASIC. \$14.95 Tape, \$19.95 Disk.

Authors - Aardvark pays the highest commissions in the industry and gives programs the widest possible advertising coverage. Send a Self Addressed Stamped Envelope for our Authors Information Package.



ZEUS - It's fast and furious as you become the WIZARD fighting off the Thurderbolts of an angry ZEUS. Your Cone of Cold will destroy a thunderbolt and your shield will protect you - for a while. This is the best and highest speed arcade action we have ever done. Difficulty increases in wave after wave, providing hours of challenging fun and a game that you may never completely master. Commodore 64, Vic20 (16k ex-pander), and 16k TRS-80 Color Computer. (ALL MACHINE CODE!)

\$19.95 tape \$24.95 disk. (Tape will not transfer to disk.)



The Adventures below are written in BASIC, are full featured, fast action, full plotted adventures that take 30-50 hours to play. (Adventures are interactive fantasies. It's like reading a book except that you are the main character as you give the computer, com-mands like "Look in the Coffin" and "Light the torch.")

Adventuring requires 16k on Sinclair, and TRS-80 Color. They require 8k on OSI and 13k on VIC-20. Now available for TI99. Any Commodore 64.

\$14.95 Tape - \$19.95 Disk.

#### **ESCAPE FROM MARS** (by Rodger Olsen)

This ADVENTURE takes place on the RED PLANET. You'll have to explore a Martian city and deal with possibly hostile aliens to survive this one. A good first adventure.

PYRAMID (by Rodger Olsen) This is our most challenging ADVENTURE. It is a treasure hunt in a pyramid full of problems. Exciting and tough!



SEAWOLFE -- ALL MACHINE CODE In this high speed arcade game, you lay out patterns of torpedoes ahead of the attacking PT boats. Requires Joysticks, at least 13k RAM, and fast reflexes. Lots of Color and Sound. A fun game, Tape or Disk for Vic20, Commodore 64, and TRS-80 Color. NOTE: tape will not transfer to disk!

\$19.95 Tape - \$24.95 Disk.



Dungeons of Death - This is the first D&D type game good enough to qualify at Aardvark. This is serious D&D that allows 1 to 6 players to go on a Dragon Hunting, Monster Killing, Dungeon Exploring Quest. Played on an on-screen map, you get a choice of race and character (Human, Dwarf, Soldier, Wizard, etc.), a chance to grow from game to game, and a 15 page manual. 16k Extended TRS-80 Color, 13k VIC, Commodore 64. At the normal price for an Adventure (14.95 tape, \$19.95 disk), this is a giveaway.

Dealers - We have a line of about 100 original programs for the machines listed here. We have High speed Arcades, Quality Adventures, Word processors and Business Software for Small machines. Better yet, we have excellent Dealer support. Phone for information.

Send \$1.00 for Complete Catalogue - Please specify system on all orders - \$2.00 Shipping Charge on each order



### AARDVARK L.T.D.

2352 S. Commerce, Walled Lake, MI 48088 / (313) 669-3110 Phone Orders Accepted 8:00 a.m. to 4:00 p.m. EST. Mon.-Fri.





In "Potholes," you must navigate deteriorating city streets in your car while fleeing from the pursuing Street Commissioner. (VIC-20 version.)

the program lines.

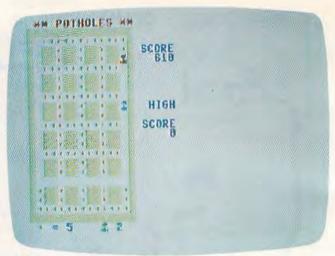
The main program (Program 2) contains all the elements necessary to display the playing field, control characters, produce sound, and maintain the score. Note the unusual characters in the program listing. Be sure to type these as shown, for the custom characters replace the characters normally stored in these key locations.

Be sure to SAVE the listing to tape after typing it in. Once you have the program debugged to eliminate typing errors, try different color codes for the background and maze. If you like to experiment, try including a loop that will change the color of the game field after each play. There are about 500 plus bytes of memory left for experimentation after the main program is loaded. The color quality of the display will depend upon your TV monitor. The ideal combination would be colors that provide a high contrast.

### The Custom Characters

Since all VIC characters are stored in ROM, this information cannot be changed by the user. But the ROM character pointer is stored in RAM, and it can be changed to point elsewhere in RAM. The pointer is at decimal 36869, 36870. The normal PEEK value of 36869 is 240, which enables the cursor and uppercase character/graphic set. (A value of 242 enables the alternate lower/uppercase set.) POKEing 36869,255 moves the pointer from the normal 32768 address to 7168, which is the top of BASIC RAM. Since the range of BASIC RAM is normally from 4096 to 7679, moving the pointer to 7168 protects 512 bytes, enough room for 64 characters, from BASIC.

Because custom characters require redefining existing keys, the selection was based on keys not required for programming. In this case, the right and left math brackets ([]), the up (†) and left(+) arrows (not cursor arrows), and the exclamation



"Potholes" for the Commodore 64.

mark (!) were reserved for character definition.

In addition, the RAM area used to store the custom characters must be protected so it will not be disturbed by the main BASIC program. This

#### Structure Of Initialization Program

Lines	
190-200	Reset memory pointers to permit loading character data.
210-220	Block move to move desired graphic and text characters from ROM to RAM.
230	System call to initiate the move.
240-250	Load data for custom designed characters.
260	Set memory pointers to protect data.
270-290	User prompt and delete program.

#### Structure Of Potholes For The VIC

Lines	
50	Reset pointer to point to custom character set in RAM.
890-1070	Set up the playing field.
70-120	Key scan routine to check for driver input that moves red car.
180-210	Computation of playing-field coordinates.
310	Pick up potholes, increment score, sound on/off
320-330	Sound routine.
600-700	Sound routine.
740-860	Game end prompts.
870-880	Recycle game for next play.

#### Variables Listing

VR

A,B	Screen print location
ВО	Bonus points per game
CA	Sets number of plays per game (line 1090)
CN	Sets field color background (line 580)
CR	Color screen - experiment with different values
D	Sound effects on/off
HS	High score
HX,HY	Playing-field coordinates
S	Current score
SL	Sound loop
SU	Sound routine
TE	Total accumulator for score

Screen print location

is accomplished by adjusting the top-of-BASIC pointer (51-52) and top-of-string pointer (55-56). (In the 6502 chip, the low byte is stored first, followed by the high byte.) Both pointers normally point to 7680 and must be changed to point to 7168. This change is made when the initialization program is run.


To examine the custom characters individually, load and run both the initialization and the main program. With the main program running, press RUN/STOP (do not press RESTORE). Now try pressing the keys that have been redefined for

custom characters.

### Repairing The Roads

The M, K, H, and U keys are used to maneuver your car. (See the figure.) As you obliterate a pothole, the act is accompanied by a blopping sound, and your score is increased by five points. Meanwhile, the commissioner (blue car) is on his way to wipe you out. If he travels a street you have cleaned up, he leaves a new (yellow) pothole in his wake.

At the game's end, a prompt gives the player a choice of repeating or exiting the game. A "yes" response restarts the game, retaining the high score. If you wish to reset the HIGH SCORE dis-



play, press SHIFT and CLEAR/HOME. A "no" response restores the ROM character pointer and returns the VIC to "Ready" status.

#### 64 Notes

In the 64 version of Potholes, there is no sound routine. Because of the abundant memory available in the 64, Program 3 is self-contained. There is no need to load and run the initialization program.

See program listings on page 115. @

### "SMART TERMINAL" TELECOMPUTING POWER FOR VIC - 20 COMMODORE 64

"Smart-Term" does more than convert your VIC or 54 to a null terminal, it gives you features other programs don't offer, such as:

- A PET to ascii conversion test mode Transmits all ascii control characters
- Transmits 122 ascii codes
- Receives 92 ascii codes
- Has repeat key feature
- Allows you to enter and save four perma-nent messages (up to 80 characters each) for one key, transmission of code, pass-word, names, messages, etc. Easy to read, smooth scrolling characters Fully menu driven for reliability and ease
- Transmits and receives in seperate character colors (selectable)

Many other features

One of the best telecommunications programs available, "Smart-Term" converts your VIC or 64 into a SMART TERMINAL. Requires minimum 3K expansion.

TO ORDER:

Specify VIC-20 or 64; TAPE: \$16.95 or DISK: \$18.95 (u.s. funds) + \$1.50 P&H

TO ORDER SEND CHECK OR MONEY ORDER, CHECK NEED THREE WEEKS TO CLEAR, NO C.O.D.'s TO U.S. CANADIAN ORDERS ADD 25% FOR CDN. FUNDS.

BYTE — RYTE
P.O. BOX 205, STATION CART. MONTREAL, QUEBEC H4K 2J5 CANADA

DEALER INQUIRIES INVITED

VIC-20 and Commodore 64 are registered trademarks of Commodore Business Machines Inc.

#### VIC 20°



KONGO KONG Climb ladders; avoid barrels the crazy ape is rolling at you. Rescue the damsel. Partially machine code for smooth, fast action. Keyboard or joystick.

LUDWIG'S LEMON LASERS \$14.95 You'd never think blasting lemons out of the sky could be so much fun! Fast machine code action. One or two players. Written by the demented doctor who gave "Hospital Adventure". VIC 20 only.

METAMORPHOSIS You stumbled into the nest of the Cyglorx and find yourself fighting off robot tanks guarding the Cyglorx eggs. You think you have everything under control and then the eggs start hatching. Commodore 64 version has 4 screens.



#### ADVENTURES

The best adventures at the best prices! Controlled from the keyboard.

GRAVE ROBBERS \$14.95 Introducing the firstGRAPHIC ADVENTURE ever available on the VIC-20! Explore an old deserted graveyard. Actually see the perils that lie beyond.

ADVENTURE PACK I

\$19.95 (3 Programs) MOON BASE ALPHA-Destroy the meteor that is racing towards your base. COMPUTER ADVENTURE-Re-live the excitement of getting your first adventure. BIG BAD WOLF-Don't let the wolf gobble you up.

ADVENTURE PACK II

(3 Programs) \$19.95 AFRICAN ESCAPE—Find your way off the continent after surviving a plane crash. HOSPITAL ADVENTURE-Written by a medical doctor. Don't check into this hospital! BOMB THREAT-Get back to town in time to warn the bomb squad of the bomb.

COMMODORE 640



ANNIHILATOR Protect your planet against hostile aliens in this defender-like game. All machine code for fast arcade action. Joystick required.

TREK \$14.95

Commanding the bridge of your starship, you explore the galaxy, fending off the Klingon invasion with your phasers and photon torpedoes, at the same time conserving your limited time and energy.

Check your local dealer.

Send for free catalog All programs fit in the standard VIC memory, and come on tape or disk.


Ordering-Please add \$1.50 postage & handling per order. PA residents add 6% sales tax. Credit card users-include number and expiration date.

VICTORY SOFTWARE CORP. 7 VALLEY BROOK ROAD PAOLI, PA 19301

(215) 296-3787

PROGRAMS FOR THE COMMODORE 64 AND VIC 20

-



## WHERE ISIT?

Wherever it is, we want it. Maybe, just maybe, we're searching for your program, but we'll never find it unless you call us.


It has to be good, though. Because we're the Software Guild", an organization devoted to finding the very best microcomputer programs for packaging and distribution under the Softsmith label. Hundreds of titles have already been licensed to the Softsmith library. But they're only the beginning. Our goal is to have the best program in major categories on every

popular machine. Of course, we can't do it without you.

If you're a program author or publisher, The Software Guild offers some distinct professional and monetary advantages.

First, you devote your time to what you do best: programming. You can leave the manufacturing, packaging, documentation, distribution and customer service to us.

Second, our revolutionary retail merchandising system will put your program before the public through the normal computer and software stores, plus record outlets, department stores, book shops, and more places where software has never before been available.



Third, is royalties. Wider distribution means more substantial royalties. And, your Software Guild royalties start to accrue when the dealer makes his purchase in quantity, so you aren't left waiting while money trickles in.

Fourth is flexibility. We do not insist on the exclusive rights to your program. You can deal with other publishers and distributors, or market your program yourself, while it is in Softsmith distribution.

We know you're out there, working and dreaming, and we want to help make your dream come true. Our full staff of professional evaluators are waiting to review your best-seller.

So call us, wherever you are. Contact Regina Roberts at (415) 487-5200. Or write:

The Software Guild 2935 Whipple Rd. Union City, CA 94587



The Software Guild (415)487-5200

## Jim Connelley

## The Programmer Behind Temple Of Apshai

Kathy Yakal, Editorial Assistant

In the few months it has been on the market for the Commodore 64, Temple of Apshai has enjoyed tremendous success. Here's a look at the man who created it, Jim Connelley, chairman of Epyx Software.

any of today's successful game programmers were still in junior high school when the first microcomputers came out. But Jim Connelley, the programmer behind *Temple of Apshai*, has watched the evolution of these machines for 20 years.

Connelley became interested in programming in the 1960s while he was in college. As a math and physics major, he realized that computers were important in advanced problem-solving. But what really intrigued him about computers and enticed him into programming was "the need to make an inanimate object do what you want it to do," he says. "It's fun to do that. I think most programmers would agree." Connelley went on to work as a programmer in a division of Westinghouse which built nuclear reactors.

So why did he start writing games? "I've always been interested in games as games, even before microcomputers came into being," says



Jim Connelley

Connelley. He bought a Commodore PET computer in 1978 and started developing game ideas. His first efforts became *Star Fleet Orion* and *Invasion Orion*. About the same time, Connelley formed Epyx Software, of which he is still chairman.


Connelley prefers writing games to his earlier programming jobs. "There's something very nice about creating a good game that people can enjoy," he says. "Other types of programming are not as satisfying."

Temple of Apshai, the Epyx game that is so popular right now, is a "dungeon quest." The player is given (or is allowed to create) a

warrior with strengths and weaknesses. This character purchases weapons and armor from a bartering innkeeper, then sets off for the dungeon's many rooms to find treasures and defend himself against antmen, giant mosquitoes, and other creatures.

Temple of Apshai came about for two reasons. First, Connelley recognized the popularity of noncomputer role-playing games, such as Dungeons and Dragons. Second, he believed it would be possible to create a graphics-oriented adventure game on the Radio Shack TRS-80 computer. So he did it.

But, Connelley acknowledges, he didn't do it



"Temple of Apshai," Commodore 64 version.

alone. "I find a team approach helpful in programming." Though he was the main programmer on the original version of Temple of Apshai, several other people were involved in the development. One of them, Steve Bryson, translated the game for the Commodore 64.

Versions for other personal computers have evolved, depending on each machine's capabilities. Naturally, each new version adds even more features to the basic concept.

Sequels to Temple of Apshai have been created. The first, Upper Reaches of Apshai, is a tongue-incheek adventure that takes place in the innkeeper's backyard. Curse of Ra, the third in the series, is set in ancient Egypt and is more difficult than the first two. The seguels are not stand-alone programs, but essentially data files; Temple of Apshai must be loaded before they can be run.

Connelley cites several reasons for the success of the dungeon quests. "We took a lot of care and effort to make something that played well," he says. "We spent two months in intensive playtesting, getting algorithms (programming patterns) that would make a good game...and the basic subject is interesting to lots of people. People like role-playing fantasies."

Another reason may be that some people are tiring of so-called "shoot-em-up" games. Strategy games are generally much more complex than games based on fast reactions. Strategy games use huge data files, which require more time for loading, but which in return provide players with hundreds of different screen images and challenges. Connelley believes the market will continue to move towards such games.

To do well in Temple of Apshai, for example, Connelley says it's important to pay attention to the strengths of your character. If your character

has a lot of ego and gets wounded, he would probably continue to fight just to prove that he can: subtle things like that.

Connelley warns aspiring game writers that programming involves "fewer tricks than hard work. An important part is thinking clearly and logically about the process. You have to have a clear idea of what you want the game to do, and how people are going to interact with it and enjoy it."

#### SOFTWARE FOR THE VIC 20\*

#### COMMODORE 64

High quality professional software. "User friendly" and well documented programs including:

File Editors and Utilities Telecommunications (upload/dawnload) Games and Entertainment

Personal Finance Package Sprite Editor Educational and Scientific Language (beyond basic)

WRITE FOR FREE CATALOG TECHNICAL PRODUCTS P.O. BOX 2736, SALISBURY, MD 21801

Vic 20\* and Commodore 64 are trademarks of Commodore Electronics Ltd.

#### COMMODORE 64

COMMODORE 64 only \$199.95 \* with the purchase of one 1541 Disk Drive at \$299.95 one 1525E Printer at \$279.95 ALL FOR

\$779.85

COMMODORE 64 only with the purchase one 1541 Disk Drive at one 14" color monitor 1701 \$799.85 ALL FOR

\$199.95 \* \$299.95 \$299.95

COMMODORE 64 only \$199.95\*

\* with the purchase of one 1541 Disk Drive at \$2 \$299.95 one 1526 Printer(FAST!) at \$339.95 (includes ifc/cable dir. connect) ALL FOR \$839.85

SX-100 PORTABLE!

\* Full 64K

COMMODORE'S

Color Monitor built-in Disk drive built-in

FREE software package Completely compatible with the Commodore 64

LOTS OF SOFTWARE AVAILABLE!

CALL US NOW -PRICES MAY BE **EVEN LOWER!** 

COMMODORE 64 \$259.95 1541 Disk Drive 279.95 1525E Dot Matrix printer; inc. direct 269.95 connect int/cable 1526 Dot Matrix printer; inc. direct connect int/cable 339.95 1701 289.95 14" Color Monitor, good quality 1530 Datasette program recorder 1600 Modem (for VIC-20 / Com. 64) 69.95 109.95 1650 NEW! Auto dial/Ans, modem VIC-20 in stock-call for best price! Software avail, for VIC-20 & Com. 64-Call us!

Accessories from DATA 20

Z-80 Card For Commodore 64 \$269.95 80 Column Card For Commodore 64 169.95 40 Column Card For VIC-20 99.95 Video Pack 64K For VIC-20 139.95

FREE WITH PURCHASE of each Z-80 card, 80 column, 40 column or Video Pack 64, you receive the following:

Word Master word processor software Mailing List software Telecommunications software Due to the tremendous demand of these products, goods are subject to eveilability.
Place your orders now!

Telex: 67 34 77 Toll-Free Phone Orders: Toll-free (in CA) 800-252-2153 800-421-8045 (out of CA) Order Desks open 6 days a week! 7:00 AM to 6:00 PM Mon-Set P.O. Box 74545 216 So. Oxford Ave. Los Angeles, CA 90004 Phone: (213) 739:1130 Cable: "OLYRAV" LSA

## II PIII ÇOMPU ŞENŞEIII'

## Commodore 64<sup>™</sup> \$435<sup>∞</sup>

Plus you receive a free QBF Word Processor valued at \$55.00

## VIC-20\*\*

When you buy our 6 Game Pac or 6 Finance Pack \$43.00

#### VIC-20™ & C-64™ Hardware

VIC-1530 Datasette	47.00 67.50 34.95
VIC-1515 Printer 3:	
	39.95
VIC-1311 Joystick	9.95
	28.00
	19.95
	99.95
Terminal Emulator (64) Tape	9.95
	15.95
40x25 Terminal Emulator VIC	40.95
	34.95
Plugs directly into the VIC's expansion port. Expands to 8K RAM total.	
	52.50
8K RAM expansion cartridge plugs directly into the VI.	
	19.95
	39.95
Provides interface between the VIC-20™ and RS232 telecommunications mo	odems.
Connects to VIC's user port.	
PETSPEED —	
Basic Compiler for Commodore 14	40.00
	35.00
	35.00
	60.00
	20.00
Officer Colona 11-1 Filliter 0;	50.00

#### Fantasy Software for C-64™

Suggested

Retail 17.95

Flight 64	Tape	15.95	13.95
YOU are the pilot in this realistic flight			ake an IFR
flight, avoiding treacherous mountain	ns and other hazard	ls.	
	Disk	17.95	15.95
Datafile	Tape	15.95	13.95
A data-base management program	which lends itself	well to addres	s lists, col-
lections, club lists, etc. Records ca	an be SORTED. F	OUND. SAVE	D EDITED

Disk

	Disk	17.95	15.95
Sprite Gen	Tape	15.95	13.95
This program allows you to eas			

and UPDATED.

Loan Calc	Disk	17.95	15.95
	Tape	15.95	13.95
Long and short term loans, mortgages, onds and displayed in an easy to unders		all compu	ted in sec

	Disk	17.95	15.95
Compullo	Tape	15.95	13.95
This is a colorful adaptation of the popul	ar game of Othe	ello for the 64.	0.00

Gunslinger	Disk	17.95	15.95
	Tape	15.95	13.95
An old west shoot-out for two players effects. Take cover behind a cactus sticks.			

#### Cardco Inc.

Cardboard 6 An expansion interface for the VIC-20™ allows expansion to 40K or to six games. May be daisy chained for more versatility.	\$87.50 accepts up
Cardboard 3 Economy expansion interface for the VIC-20*.	\$35.95
Card "?" Card / Print Universal Centronics Parallel Printer Interface for the VIC-20™ or C-6 Epson MX-80 or OKIDATA or TANDY or just about any other	\$76.00 64™. Use ar
Cardette Use any standard cassette player / recorder with your VIC-20™ or C-6	\$30.95
Cardriter A light pen with six programs to use with your VIC-20 " or C-64".	\$29.95
Cardram 16 A 16K memory expansion cartridge for the VIC-20™ personal comput	\$50.50 er.

#### Hes Software for VIC-20™ & C-64™

6502 Professional Development System	Suggested Retail	Sale Price
System	29.95	24.95

Vic Forth VIC-20™ & C-64™ 59.95 54.95
Is a powerful language for those who want to go beyond BASIC programming. It is an interactive language that is very memory efficient and much faster than BASIC, yet easier to use than assembly language.

Hes Mon VIC-20™ & C-64™ 39.95 34.95
Allows serious program development on the VIC-20™. HES MON is a 6502
machine language monitor, with a mini-assembler, that is indispensible for all
assembly language programmers.

Hes Writer VIC-20™	39.95	34.95
Hes Writer C-64**	44.95	40.95
Is a sophisticated, time-saving word processing tool	for your VIC-20".	Now you
can produce professional-quality letters, memos and	manuscripts with e	ease.

Turtle Graphics	VIC-201	39.95	34.95
Turtle Graphics II	C-64"	59.95	54.95
It is the ideal way for come,	des maulana da lanca	assessment on the fire	

It is the ideal way for computer novices to learn programming. It is fun, easy-touse computer language that lets even beginners master the computer in just a few minutes.

#### Games for VIC-20™

	Contract of the Contract of th	
Aggressor	39.95	34.95
Synthesound	59.95	54.95
Shamus	39.95	34.95
Proctor	43.95	40.95
Robot Panic	39.95	34.95
Pirate Peril	39.95	34.95
Retro Ball	39.95	34.95
Gridrunner VIC-20" & C-64"	39.95	34.95

#### UMI Software for VIC-20™

Amok Prisoner of the Amok Robots — Destroy	Cassette Cartridge the robots to esc	39.95	Sale Price 20.00 36.00
Spides of Mars You are Martian Space Fly. You battle: ev	Cartridge il forces of interp	39.95 planetary space	<b>36.00</b> ce.
Renaissance Use your intellect against the computer's	Cartridge logic; 1000 yea	<b>39.95</b> rs ago.	36.00
Meteor Run Command the Flagship of Solar, Your mis	Cartridge ssion conque	39.00 er Aldebaron.	36.95
Outworld Insure safe passage for supply freighter.	Cartridge Outworld depen	<b>39.95</b> ds on you.	36.00
Satellites and Meteorites Survival: depends on quick reactions aga	Cartridge ainst meteorites	39.00 and satellites.	36.95
Alien Blitz Your nerves of steel, prevent intruders fro	Cartridge om demolishing		26.00
Cloudburst Save earth: Destroy cloudhoppers and vi	Cartridge olent storms.	29.95	26.00
Sub Chase Attention Commander: Destroy the enem	Cassette y submarines; V		20.00
Kozmic Kamikazee Defend earth: against a hoard of Alien At	Cassette tackers. VIC, 3K	24.95 -8K.	20.00
TM	Cassette	17.96	15.96
Motormania for C-64 <sup>™</sup> Drive your car through or around differe	Cassette nt obstacles.	17.96	15.00

#### **EPYX Software**

Temple of Apshai'C-64'* A lantasy world — magic, monsters, doomed cities	Suggested Retail 39.95 and damsels in dist	
Upper Reaches of Apshai C-64* Horrible Monsters — gardens — berry patches an of Asphai to play.	19.95	16.00
Curse of Ra C-6414 A journey into the deserts of Egypt, Purchase "Tem	19.95 ple" to play.	16.00
The Datestones of Ryn VIC-20™ Your mission: recover the Datastones, before the clo	19.95 ock stops.	16.00
Sword of Fargoal VIC-20" & C-64" Search for the Sword in bottomless Dungeons.	29.95	26.00
Ricochet VIC-20™ The strategy game with bounce. Challenge the comp	19.95 outer or friends.	16.00
Platter Mania VIC-20™ Great circus performers — spinning plates on rods.	39.95 Test your skills.	36.00
Monster Maze viC-20** Trapped in chamber of horrors, Find vitamins; Reac	39.95 h for gold.	26.00
Jump Man C-64™	39.95	36.00

#### Midwest Micro Software for C-64™

A fantastic game

64 Terminal 29.95 25.00 (Terminal Emulator) Same impressive features as TERMINAL-40; smooth-scrolling, 40-character lines, VIC printer dump, etc. *Plus*, GIANT 24K Receiver Buffer and UPPER/lowercase text. No memory exp. required. Requires '64 and modem.

64 Grafix Sampler

Indulge in the graphics splendor of the '64. Interact with demos of techniques such as plotting of points, lines and 3-D objects in the hi-rez mode; animating sprites; plus assorted graphics displays. Routines may be extracted for use in your own programs.

64 Panorama
19.95
17.00
Explore pictures graphics on the amazing '64! Nineteen fascinating digitized pictures PLUS hi-rez draw routine for your joystick AND hi-rez dump to VIC printer. Capture our pics or your creativity on paper.

#### Midwest Micro Software for VIC-20™

Suggested

Retail

Sale

Price

Terminal 40
(Terminal Emulator 8K Required) Terminal telecommunications program with 40-character lines and smooth scrolling text for easy reading! All software-no expensive hardware to buy. 4K (or larger). Receive Buffer with optional dump to VIC printer. Function key access to frequently-used modes. Fully programmable Baud, Duplex, Parity, Wordsize, Stopbit, and Linefeed; supports control characters. With 24 p. manual and Bulletin Board directory. Requires VIC-20™, 8K (or larger) mem exp. and modem.

Vic-Pics
Nineteen fascinating high-resolution digitized pictures plus hi-rez drawing with your joystick plus hi-rez dump to VIC printer.

19.95
17.00

Ticker Tape
Watch your message glide smoothly across the screen. Ads motion and interest to any message display. Two built-in character sets; standard and BOLD (or use custom sets from Library Vol. 1). Programming experience recommended.

Library Vol. 1

Six full sets of custom character fonts each with UPPERCASE, lowercase, numerals, punctuation. May be used with Tickertape. Programming experience recommended.

Disassembler

Fast disassembly to screen or printer with handy hex/dec and dec/hex conversion, Includes key VIC addresses to study. VIC or RS-232 printer. Programming experience recommended.

#### Total Software for VIC-20™

Suggested Retail Price
2.5 Tape 35.00 30.00
Total Text Disk 39.00 34.00
All of the features of Total Text BASIC with 3K additional working memory for editing, footnoting, right margin justification, and up to 4 heading lines per page.

Total Label 2.1 Tape 20.00 16.00
A mailing list and label program which will sort either alphabetically or numerical solutions.

A mailing list and label program which will sort either alphabetically or numerically. Will print any or all stored labels at your command and has a browse function. Req. 8K exp.

Total Time Manager 2.1 Disk 34.00 29.00 Creates personal or business schedules, calendars of events, and checklists of activities. Describe each activity, the person responsible, project codes, dates, times and comments. Req. 8K exp.

Research Assistant 2.0 Disk 34.00 29.00
This is a set of programs which allows you to keep track of reference data and create keyword cross reference lists. Requires 8K expansion.

2.0 Tape

#### Total Software for C-64™

Total Text	2.6 Disk	44.00	40.00
Total Label	2.6 Disk	24.00	20.00
Total Time Manager	2.6 Disk	39.00	34.00
Research Assistant	2.0 Disk	39.00	34.00

#### """COMPU SENSE":"

TO ORDER: P.O. BOX 768 WICHITA, KS 67201 (316) 263-1095

VISA



Handling charges \$3.00 C.O.D. (Add \$2.00) Personal checks allow 3 week delivery Prices subject to change



FRED D'IGNAZIO, ASSOCIATE EDITOR

## for kids

## A Robot Inside Your Computer

I've just returned from London, England, where I taught a three-week course on robots.

Our classroom looked like a scene from *Dr*. *Who*. Every student in the room had a computer and a robot. The robots were not humanlike androids like C3PO and R2-D2. They were miniature robot arms mounted on metal boxes that looked like batteries or electric pencil sharpeners.

The arms came in all the colors of the rainbow – red, orange, blue, and green. They ended in pincerlike claws, or grippers. Each arm was wired to a student's computer. The student programmed the computer to control the arm. When the arms moved, they buzzed. The classroom sounded like a beehive with a thousand buzzing bees.

Arms moved in all directions. Some picked up erasers, others grabbed small metal blocks and cylinders. Two arms worked together, and even managed to shake hands – or claws! Another arm began moving too fast. It spun around in a circle, got dizzy, and fell off the table.

#### Turtles, Boxes, And Dinosaurs

The miniature, tabletop arms weren't the only robots in the room. A giant arm was over in the corner of the room near the window. When it wove and swooped, it looked like the neck and head of a prehistoric brontosaurus. A Tasmanian turtle robot scooted around on the floor, drawing pictures and saying "Hello!" A metal-gray, two-foot-high robot (that looked like R2-D2's kid brother) wandered around the room laughing, saying "HA! HA! HA!" and spinning its head in a circle. And a robot that looked like a little red box zipped back and forth across the kitchen floor carefully staying on its robot "sidewalk." The

sidewalk was a piece of black tape that wound around the floor like a piece of licorice candy.

#### **Computers In Their Tummies**

This classroom was a real place. It was in a small, red-brick building on the edge of London, in southeast England. I was one of the teachers at a course on "Robotics Literacy." Students from all over the world were getting a chance to play with real robots and learn how to program them using computers.

One robot's computer was a small, green circuit board mounted inside the robot's tummy. The other robots' computers sat on top of tables. The tabletop computers included an Apple IIe and two British computers – a BBC and a Jupiter computer.

The computers' electrical signals controlled the robots. The signals flashed along wire "leashes" plugged into the robots' heads and bottoms. The signals were generated by programs stored in the computers' memories. The students wrote the programs in Robot Language, ARM-BASIC, BASIC, and Logo. The programs made the robots talk, walk, roll around, draw cartoons, play games, and make buildings and bridges out of blocks.

#### **Robots For Kids**

Our classroom was real, but it really did seem to be more like science fiction than real life. I know of no other classroom in the world where students got to play with so many computers and so many robots.

Few classrooms have their own robots. The same is true for kids at home. Not every kid has his or her own robot. In fact, very few do. Robots, even in kit form, cost hundreds, or thousands, of dollars.



## Commodore - 64 Word Processors



#### SCRIPT 64 EXECUTIVE WORD PROCESSOR

Rated best by COMMODORE. This is the finest word processor available. Features include line and paragraph insertion/deletion, indentation, right and left justification, titles, page numbering, characters per inch, etc. All features are easy to use and understand. With tabs, etc. SCRIPT-64 even includes a dictionary/spelling checker to make sure your spelling is correct. The dictionary is user customizable to any technical words you may use. Furthermore, all paragraphs can be printed in any order so doctors, lawyers, real estate agents, and homeowners will find contract writing and everyday letters a snap. To top things off, there is a 100 page manual and help screens to make learning how to use SCRIPT-64 a snap. This word processor is so complete we can't think of anything it doesn't have. When combined with the complete datebase you have a powerful mallmerge and label program that lets you customize any mailing list with personalized letters. List \$99.95. Sale \$79.00. (plus postage) Disk Only.

#### COMPLETE DATA BASE

This is a user friendly database that makes any information easy to store and retrieve. The user defines the fields and then can add change, delete and search for any category he wants. When combined with the SCRIPT-64 Executive Word Processor you can search out any category (zip codes, hair color, etc.) and print super personalized letters. List \$89.00. Sale \$69.00. (plus postage) Disk Only.

#### TOTAL WORD PROCESSOR PLUS 5.2

This top quality word processor was specially designed for PROTECTO ENTERPRIZES. Featurea include line and paragraph Insert and delete, right and left justification, multiple copies, and line spacing. Extra functions include mailmerge, embedded footnotes, extra user defined character sets, plus a complete label program. List \$69.90. Sale \$56.00. (plus postage) Disk add \$7.00.

#### QUICK BROWN FOX WORD PROCESSOR

(Cartridge). Nationally advertised all purpose word processor that uses menu control to let you manipulate your text. Includes the features most often asked for including right and left justification, wordwrap, and more. List \$69.00. Sale \$59.00. (plus postage).

LOWEST PRICES • 15 DAY FREE TRIAL • 90 DAY FREE REPLACEMENT WARRANTY
 BEST SERVICE IN U.S.A. • ONE DAY EXPRESS MAIL • OVER 500 PROGRAMS • FREE CATALOGS

WE SHIP C.O.D. HONOR VISA AND MASTER CHARGE ADD \$3.00 SHIPPING FOR C.O.D. ADD \$2.00 MORE SPECIAL SERVICES: One Day — Express Mail add \$10.00 PROTECTO

ENTERPRIZES (WE LOVE OUR CUSTOMERS)

BOX 550, BARRINGTON, ILLINOIS 60010 Phone 312/382-5244 to order Lots of kids are building robots from kits, but this takes a lot of patience and a lot of careful, painstaking work. (If you would like to learn more about building a robot of your own, take a look at my book *Working Robots*, Dutton/Elsevier-Nelson, 1981.)

Even the new "home robots" are pretty expensive and may cost several hundred dollars. But soon, maybe only in a couple of years, kids are

going to have a lot more robots.

While I was in England, I went to a Robot Convention. There were a thousand robots at the convention, in all shapes and sizes. Most of the robots were big and expensive and designed for work in factories. But a surprising number were small, friendly, and cheap. They were the first generation of *kids' robots*. Like the more expensive robots in our classroom, they came in four styles – arms, boxlike buggies, turtles, and baby R2-D2s. Judging from what I saw at the convention, I'd predict that these kid robots will soon cost the same as a personal computer (less than \$100) and come in all shapes, sizes, and colors.

The new low-cost kids' robots will be easy to program (in BASIC, Logo, PILOT, or Pascal). You would train your robot by programming it. You could train your robot like you would train the

family dog or cat.

The robots will be able to talk and maybe even listen. They might not be able to understand spoken commands, but you might be able to give them orders by clapping your hands a certain number of times (for example, one clap to make them go forward, and two claps to make them go backward).

Or you might control them by whistling or making funny noises. When you shouted "Boom!," the robot would wave its arm; or when you sang "La! La! La!," it would roll around in a circle.

Kids' robots will also have sensors – electrical devices that imitate human senses like seeing, hearing, and touching. Your robot will probably have several "eyes," in the form of sensors that detect motion and measure distance.

Robots that can see can become quite independent little creatures. You will be able to turn a seeing robot loose in a room, and it will find its way around chairs, tables, and people's knees. However, if an object is too low or too high, the robot might miss it. Then, watch out! Your robot may trample your dog's tail, run over your toes, or get lost underneath the dining room table.

Robots will also have sensors that detect light, sound, and heat. Some, like the robot turtles and buggies, will even have a sense of touch. Tiny sensors called *microswitches* can be mounted around the base of the robot. When the robot bumps into something, the switches are pressed

down and close an electrical circuit. This sends a message to the robot's computer. Using a control program (that you have to write), the robot will "know" it has bumped into something. Depending on the program, the robot may back up and try to go in a different direction, or it may try to bully its way forward, like a tank or bulldozer.

Many robots today have to be plugged into an electrical outlet on the wall or into a tabletop computer. In the future, all robots will get their orders invisibly, through the air, via microwaves or radio signals. And they will have their power source mounted inside their body, as a rechargeable battery. This will make the robots much more independent. You will turn the robot loose and forget about it. You might not even remember that a robot is in the room, until it marches up behind you, crashes into the back of your leg and says, "BOO!"

#### Microbots

These neat little robots will be here in just a year or two. But you don't have to wait for them. If you have a computer handy, you can create a robot now – as a program inside the computer.

You may be thinking: how can a robot live inside my computer? But think of the video games you play, on your computer and at the local games arcade. The games are really computer programs. The programs use sound effects and colorful graphics to create the illusion that tiny creatures live inside the machine. You can see these creatures by looking through the picture-screen "window" on your TV or on the big screen in an arcade game. The creatures can be any shape the game designer imagines – aliens from outer space, snorkle-nosed potato heads, vampires, football players, or robots.

In the coming months, we'll create programs you can run on your VIC or Commodore 64. We'll start with simple programs that just create the robot's shape. You will be able to "build" fat robots, skinny robots, funny robots, and scary

robots.

Next I'll show you how to bring the robots to life. You will animate them the way moviemakers animate cartoon characters.

After that you will create *robot worlds*, places where the robots live. The first world might be a small model of your bedroom or living room. Or it could be a simple place with boxes and circles, where your robot first learns how to walk. Later on, you will build more complicated worlds.

Turning your robot loose in a complicated world with lots of objects and lots of things going on is like opening the front door and letting a real robot go outside to play. If you live in a big city or on a busy street, this could be a pretty risky thing to do. Your robot needs to learn a lot before it's

ready to cope with the outside world.

At first you'll control your robots as if they were puppets. When you push the up-arrow, they'll move up; when you push the down-arrow, they'll move down.

Later on, you'll turn your robots loose in their picture-screen room and let them wander about. At first, you can make it easy on them by letting them explore an empty room. (That way, they can't get into too much trouble.)

Last, you'll create obstacles in the room – tables, chairs, pets, maybe even holes, pits, doorways, and mazes. This will be a great way to test your robots and see how smart you've made them. It will also be a great way to think up ways to make the robots even smarter.

Best of all, by working with *microbots* (robot programs inside your computer), you will be getting prepared for programming real robots. Before you know it, these real robots will be here. They'll march through the front door into your home and become your pet, your servant, or your friend. (Or maybe all three!) But the key to all their skills will be the programs that run inside their computer brains. The robots will come with a few programs already written. But if they are to learn any new tricks, you'll have to teach them.

#### COMMODORE USERS

Join the largest, active Commodore users group. Benefit from:

- Access to hundreds of public domain programs on tape and disk for your Commodore 64, VIC 20 and PET/CBM.
- Informative monthly club magazine THE TORPET.

Send \$1.00 for Program & Information Catalogue. (Free with membership).

Membership Fees for 12 Months

Canada — \$20 Can. U.S.A. — \$20 U.S.

Overseas - \$30 U.S.

#### **Toronto Pet Users Group**

Department "G" 1912A Avenue Road, Suite 1 Toronto, Ontario, Canada M5M 4A1

\* LET US KNOW WHICH MACHINE YOU USE \*

## FOR THE COMPUTER REVOLUTION WITH A MASTERY OF THE KEYBOARD!

In the age of the computer, everyone from the school child to the Chairman of the Board should be at home at the computer keyboard. Soon there will be a computer terminal on every desk and in every home. Learn how to use it right ...and have some fun at the same time!



Rated THE BEST educational program for the VIC 20™ by Creative Computing Magazine

#### TYPING TUTOR PLUS WORD INVADERS — \$21.95

(2 programs on one cassette tape for the unexpanded VIC 20™)

Typing Tutor plus Word Invaders makes learning the keyboard easy and fun! Typing Tutor teaches the keyboard in easy steps. Word Invaders makes typing practice an entertaining game. Highly praised by customers:

"Typing Tutor is great!", "Fantastic", "Excellent", High quality", "A source of great joy and learning for our children", "Even my little sister likes it", "Word Invaders is sensational!"

#### Customer comment says it all . . .

"... and it was everything you advertised it would be. In three weeks, my 13 year old son, who had never typed before, was typing 35 w.p.m. I had improved my typing speed 15 w.p.m. and my husband was able to keep up with his college typing class by practicing at home."

FOR THE ORE 64TH VERSION OF TYPING TUTOR PLUS WORD INVADERS NOW AVAILABLE FOR THE COMMODORE 64TH... \$21.95 (Tape) \$24.95 (Disk)

All of the features of the VIC 20™ Version and more

SPECIAL! SPRITE DESIGNER by Dr. Lee T. Hill



\$16.95(Tape) \$21.95(Disk)

Create and then transform sprites automatically. We have the other sprite making programs, but this is the one we use to make sprites. The automatic transformations are great!

Shipping and handling \$1.00 per order. California residents add 6% sales tax. VISA and Mastercard

orders must include full name as shown on card, card number, and expiration date. Free catalog sent with order and on request.



P.O. Box 9403, San Rafael, CA 94912 (415) 499-0850

Programmers: Write to our New Program Manager concerning any exceptional VIC 20TM or Commodore 64TM game or other program you have developed.

## Understanding Random Numbers

In this month's column we'll learn about BASIC's random number generator, the RND command, and then use it in a simple dice-roll program that you can expand. The information in this column applies to both the VIC-20 and the Commodore 64.

Webster's Third New International Dictionary defines random as: "marked by absence of bias: having the same probability of occurring as every other member of a set."

The RND (random) command is a function of the BASIC language in the VIC and 64 (as well as in other computers) that does just that. In other words, under your control it will generate any number in a range between zero and almost any number you choose.

This can be a very useful tool in a variety of programming applications. For instance, you might want to generate two *INTegers* (whole numbers) each between 1 and 6, to simulate the random throw of two dice. Or you might want to produce a random number between 1 and 52 to simulate the drawing of one card from a deck of cards. The possibilities are limitless.

#### **How The RND Command Works**

The RND command, in its primary form, creates a number from 0.0 to 1.0. Enter the following short program to see how this works.

- 10 X=RND(0)
- 20 PRINTX
- 30 GOTO10

In this example, the computer produces many numbers, at random, between 0 and 1. Hold down the CTRL key to slow the speed of the screen PRINTing while running the program. As you can see, there is no definite pattern to the numbers being produced. We'll talk more about this later.

#### Producing Random Numbers Within Ranges

The ability to make the computer produce a specific range of numbers (between 1 and 6, or 1 and 52, for example) is controlled by the programmer, who adds a few things to the RND statement. Enter the following short program, run it, and we'll discuss what the RND statement is doing.

- 10 X=INT(RND(1)\*6)+1
- 20 PRINTX:
- 30 GOTO10

In this example, we told the computer to produce integer (whole) random numbers from 1 to 6. To accomplish this, we've added more functions to the RND statement. Let's break down and analyze the additions.

X is simply the variable that will receive the random number. Every time the computer produces a random number, its value will be transferred to X.

INT is a BASIC command that turns numbers with fractions into whole numbers. In positive numbers it does this by dropping the fraction without rounding off. For example, the INTeger value of both 1.00001 and 1.99999 would be 1. To test this, type in PRINT INT(1.00001) and then press RETURN. Now type in PRINT INT(1.99999) and press RETURN. In each case, the value is 1.

The format for the INTeger command is: INT(X), where X is the number you want to convert into a whole number.

(RND(1)\*A) = B is the main body of our random number generator. RND is, of course, the

BASIC command that we have been discussing. It produces the random number we want to suit our

programming needs.

A represents the range of numbers you want the computer to produce. In our example, we used 6. This produced a range of six numbers, or 1 through 6. If we had used 52, it would have produced a range of 52 numbers, 1 through 52.

B defines the lowest number in the range of numbers we want to produce. We told the computer that the lowest number we wanted was 1. If we had replaced B with a 10, the computer would have produced a range of six numbers, the lowest being 10. The possible results would have been 10, 11, 12, 13, 14, and 15.

Here are a few working examples that may help you understand this concept:

X = INT(RND(1)\*100) + 1 would produce a possible 100 random numbers starting at 1, or 1 through 100.

X = INT(RND(1)\*100) = 100 would produce a possible 100 random numbers starting at 100, or 100 through 199.

 $X = INT(RND(1)^2) + 5$  would produce a possible two random numbers starting at 5. The only numbers randomly produced here would be a 5 or 6.

#### The Random Seed

There is one other important thing that you should know about random numbers, and that is that they are not entirely random. This has to do with how the computer gets its random numbers from the "random seed."

It is possible, under certain circumstances, to get the same series of random numbers in the same order each time you play the same game. For example, if you turn on the computer, load the same game, and play it in the same order each time, you could get the same series of numbers each time.

But don't worry, there is a way around this. If you will add the following BASIC statement to the beginning of your computer program, it will make it truly different, or random, each time it is run.

Ø X=RND(-TI)

#### The Rolling Dice

Now for the fun and games. "Rolling Dice" is a short BASIC program that simulates the rolling of two dice. It produces a nice graphic display and then displays the dice you rolled. The program is a complete "module." In other words, you can

add it to one of your programs, or you can write your own game program around it. The important variables are D1 and D2. These variables contain the random numbers for the dice (DIE 1 and DIE 2) each time the dice are "rolled."

For the expanded (8K or more) VIC, change line 1 to read:

1 POKE36879, 27:SC=4187:CO=37979:X=RND(-T I):GOTO10

This program uses standard PRINT and POKE statements. Study it carefully, especially lines 112, 114, 116, 160, and 170. These lines are used to generate random numbers. Lines 112 through 116 each generate a random number between 0 and 7, which are used to POKE the colors into the "rolling" dice. Lines 160 and 170 simulate the roll of the dice. Each produces a random number between 1 and 6. To use the program with another program, or to build another program around it, remove line 310, and add what you wish. Happy programming.

Your participation in this monthly column is not only appreciated, but requested. If you have any ideas or questions please write to: VICreations, P.O. Box 5406, Greensboro, NC 27403.

See program listing on page 124. @



3333 S. Wadsworth Blvd #C105, Lakewood, CO 80227

(303) 934-1973 or (303) 987-2671

## CHECKBOOK REPORTER

Glen E. Sparks

"Checkbook Reporter," for the unexpanded VIC-20 and Commodore 64, compiles neat printouts of your checking account expenses with the VIC-1525 printer. It also figures if you are over or under budget, or averages your expenditures.

A printer is good for much more than making program listings (which by itself is enough to justify its cost to dedicated programmers). When I first acquired a VIC-1525 printer for my VIC-20, this was one of the first programs I wrote to take advantage of the new accessory.

"Checkbook Reporter" neatly formats your checking expenditures to look something like the monthly statements issued by many banks (see the figure for a sample printout). It can also warn when you exceed your monthly budget, and can average your expenditures for you. The program is written in straightforward BASIC and will work on either the VIC-20 or Commodore 64.

#### Dealing With Preliminaries

Checkbook Reporter is easy to use. But be sure to familiarize yourself with these instructions:

First, make certain the printer is switched on

when you power up your system. All output is automatically sent to the printer, and a ?DEVICE NOT PRESENT ERROR may result if you overlook this routine step.

LOAD and RUN Checkbook Reporter.
The program's first prompt will be "CATE-GORY?". Enter an appropriate category for your expenditures (for example, "Utility Bills"). The printer will reproduce this in double-width type to make your report easily identified.

The next prompt is "BUDGET?". Omitting the dollar sign, type in any dollar amount you've determined is your budget limit for the following expenditures. If you have no need for a budget – most of us aren't so lucky – just enter a zero, and the program will bypass its budget section.

Next, the program asks, "AVERAGE?". Respond "YES" or "NO," depending on whether you want your expenditures averaged and printed. (This feature is handy for figuring future budgets.)

For "NUMBER OF ENTRIES?", count the number of checks you want to list and enter that number. As written, the program limits you to 13 entries. This is easily increased, however. Change the DIM statements in lines 54-58 and the addition in lines 113 and 116. Be careful on the VIC, because you may run out of memory if you enter large

#### Sample Printout Of "Checkbook Reporter" FOR WHAT DATE CK NUM AMOUNT PAID TO 1234 VIC-20 23AUG82 186.78 TECH HI FI 1256 **02SEP82** 69.76 K MART DATASETTE SOFTWARE 31N0V82 34.88 1378 TECH HI FI MONT WARDS 15DEC82 1403 384.54 VIC-1525 Ø6JAN83 1445 65.89 VIDEO CITY SOFTWARE Ø6JANB3 1446 RADIO SHACK BLANK TAPES 9.77 23JAN83 1456 367.87 MONT WARDS DISK DRIVE COMPUTER WIDOW DIVORCE 15FEB83 1478 750.98 LAWYER GRAND TOTAL≈ 1870.47 BUDGET 1000 OVER BUDGET 870.470001 AVERAGE COST= 233.80875

numbers of checks. As listed, Checkbook Reporter consumes 1576 bytes.

#### **Using Checkbook Reporter**

At this point, the program has almost all the data it needs to generate the report. The final step is to enter the individual check data.

This section of the program has a series of five repeating questions. The number of times they repeat depends on your answer to "NUMBER OF ENTRIES?".

The first question is "DATE?". Respond with a two-digit number for the day of the month, a three-letter abbreviation of the month, and the last two numerals of the year. "January 1, 1983" would be "01JAN83", and "December 31, 1983" would be "31DEC83." This saves room on the printout.

The second question is "CK NUM?". Enter the check number as all numerals. If this report is for cash payments, then bypass this prompt by pressing RETURN.

The third question is "AMOUNT?". Enter this without the dollar sign, separating dollars and cents with a decimal point. (Challenge to programmers: refine this program to line up the decimal points on the printout.)

The fourth question is "PAID TO?". Enter a

short description (15 characters or less) of the party to whom the check was paid.

The fifth and last question is "FOR WHAT?". Enter a short description of the expenditure (up to 25 characters is OK). If more than one item must be listed for one check, separate the items with a slash (unshifted question mark) as you type.

All the data is now entered. However, the program gives you one last chance to make a correction. When it asks "OK?", just press RETURN if you agree. If everything is not OK, type "NO." The program will repeat the five-question loop so you can fix the mistake. You will have to answer all five questions again, not just the one you mistyped.

After completing the five-question loop for each check, the program dumps the report to the printer. Tabs will be reset to produce the correct columns and spacing. If you entered a budget limit, Checkbook Reporter totals your expenditures and reports if you were over, under, or right on budget. If you answered "YES" to "AVERAGE?", Checkbook Reporter adds up all your expenditures and divides by the number of entries to calculate a mean average.

See program listing on page 118. @

#### Accounts Payable & Receivable Program

Business or Home owner, keep track of your accounts payable and receivables

- · 300 entries per disk
- 75 entries per cassette
- · Printer option
- Automatic Sort

Requires 8K or 16K Expander

Disk - \$35.95 Cassette - \$29.95

יייילם חדע SENSEיייי

TO ORDER: P.O. BOX 768 WICHITA, KS 67201 (316) 263-1095





Handling charges \$3.00
C.O.D. (Add \$2.00)
Personal checks allow 3 week delivery
VIC-20\* is a registered trademark of Commodore
Prices subject to change

### **VIController**

#### HOME CONTROL SYSTEM FOR THE VIC 20 & CBM 64

- . Control up to 256 lights & appliances
- · 9 levels of brightness
- Manual & time control software
- Uses BSR remote switches
- · Plugs into user port

EXTENDED TIME CONTROL PROGRAM FOR CBM 64 ... \$995

### **COMvoice**

#### NEW SPEECH SYNTHESIZER FOR VIC 20 & CBM 64

- Unlimited Vocabulary
- Automatic English to Speech Conversion
- New BASIC Command "SPEAK"
- Will Speak String Variables
- Speaks with Four Levels of Inflection
- Plugs into Expansion Port
- Built in Audio Jack

ONLY \$14995

ONLY \$5995

AS EASY TO USE AS A PRINT STATEMENT!

Call (215) 861-0850 to order MasterCard or Visa Accepted 1444 Linden Street, Bethlehem, PA 18018

GENESIS COMPUTER CORPORATION

## States & Capitals Tutor For VIC And 64

Enoch L. Moser

"States & Capitals Tutor," in addition to being a useful tool for students who are learning the American states and capitals, also demonstrates the use of arrays in programs and the storage and retrieval of data on cassette. Both of these concepts are important to programmers, but nonprogrammers may use States & Capitals Tutor without delving into the working details.

"States & Capitals Tutor" asks a student the name of either a state or a capital, and keeps track of correct and incorrect responses. The program randomly decides whether to quiz the student on either states or capitals and also chooses the questions randomly.

Questions answered correctly are not repeated. However, the program will repeat questions that are missed. And like any good teacher, States & Capitals Tutor will help students who ask for it. Students who are stumped can simply type "HELP." The program gives the correct answer and comes back to the troublesome question later. It also keeps track of how many times the student asks for help.

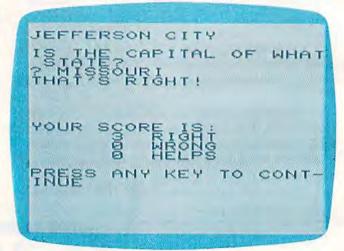
When all 50 states have been correctly matched with their capitals, and if the student has not asked for help or missed any questions, he or she is rewarded with a perfect score message.

#### A Two-Part Program

The program reads the states and capitals from a tape file which is generated by Program 2, "File Maker."

To use these programs, follow this procedure:

- 1. Type in Program 1 for the VIC (Program 3 for the 64) and SAVE it on tape. Leave the tape at its position after the SAVE.
- 2. Type in Program 2 (File Maker). RUN the program. The states and capitals are now on tape under the filename "STATES." Again, leave the tape in its position.



Bone up on geography skills with "States & Capitals Tutor." (VIC-20 version; Commodore 64 similar.)

- 3. SAVE Program 2.
- 4. Rewind the tape.
- 5. LOAD Program 1; leave the PLAY button pressed and the tape in position when loading is complete.
- 6. RUN Program 1.

If you wish to avoid typing these programs (VIC version only), I will be glad to copy them on tape for you. Send a cassette, a stamped, self-addressed mailer, and \$3 to:

Enoch Moser 335 Oahu Drive Merritt Island, FL 32952

#### **How The Programs Work**

As mentioned, the File Maker program stores the states and capitals on tape under the filename "STATES." The main program, States & Capitals Tutor, reads this file and stores the data in ST\$ (I,J), a two-dimensional array (more on this in a moment). When a right answer is given, the range of the random number generator (line 100) is decreased by one (line 205), and that state/capital is moved to the top part of the list (lines 180-200), out of the range of selection. Otherwise, the program is fairly straightforward.

The definitions of the variables are:

ST\$ (49,1) States and capitals array.

K Number of elements moved to top of list.

R1% State pointer.

R2% State or capital selector.

AN\$ Answer.
RT% Number right.
WR% Number wrong.
HE% Number of helps.

I\$ Temporary string for exchanging data.

#### Arrays

An array is simply an ordered set of data. It may have one or more dimensions. A one-dimensional array is merely a list whose data elements are numbered starting with 0. For example, a grocery list of 20 items, numbered 0 to 19, would be a one-dimensional array with 20 data elements.

To define an array, you must use a special type of variable called a *subscripted variable*. This takes the form AN(I), where AN is the Array Name and I is the number (subscript) of the desired element. In our grocery list example, if I = 19, then AN(I) would be the last item on the list.

The array name may be any legal variable name, with \$ (string variable) or % (integer variable) appended if appropriate. (This would indicate that the data contained in the array are strings

or integers.)

Let's say you want a one-dimensional array with four elements. The four elements are integers (whole numbers): 21, 23, 25, and 27. The array would be represented by AN%(I). That is to say, AN%(0)=21, AN%(1)=23, AN%(2)=25, and AN%(3)=27.

A two-dimensional array is also an ordered list, but one whose elements are each an ordered list themselves. It's easier to understand if you picture it as a chart. For example, a two-dimensional array might look like this:

	I=0	I=1	I=2	I = 3
J=0	21	23	25	27
J=1	43	45	47	49
J=2	51	53	58	59

A proper name for this array could be AN% and its elements identified as AN%(I,J). If I=0 and J=0, then AN%(I,J)=21. If I=3 and J=2, then AN%(I,J)=59. The advantage of arrays is that they let you store lots of numbers or other data without using lots of variables, and you can access any data element with a simple mathematical calculation. But be careful: arrays also consume big chunks of memory.

Arrays can become very complicated. It's easy to picture one- and two-dimensional arrays, but how about arrays of three or even four dimensions? Elements of three- and four-dimensional arrays are identified in the form AN%(I,J,K) and AN%(I,J,K,L), respectively.

#### **Creating Arrays**

Typically, arrays are created with nested FOR/ NEXT loops, each containing a READ from a DATA statement or an INPUT from a storage device. Each FOR/NEXT level creates one ordered list. For example, the following program could be used to define the contents of the two-dimensional array shown above:

10 DIM AN%(3,2) 20 FOR I=0 TO 3 30 FOR J=0 TO 2 40 READ AN%(I,J) 50 NEXT J 60 NEXT I 70 DATA 21,43,51,23,45,53,25,47,58,27,49,59

The inner (or nested) FOR/NEXT loop (lines 30-50) creates the ordered list of elements in the J-dimension within each element of the I-dimension. Compare the above chart to the DATA statement in line 70 to see how the array is set up.

The DIMension statement (line 10) is required to tell the computer how much memory to set aside for the array. Note that dimension sizes in a DIMension statement are one less than the number of elements in the dimension. The number of dimensions and the number of elements in each dimension are limited only by the amount of memory available.

Remember that an array can hold other types of data besides numbers. States & Capitals Tutor uses a two-dimensional string array, ST\$(I,J), to store the 50 states and 50 capitals. See lines 10-35 in Program 2.

#### Storing Data On Cassette

Data can be added to a program by using DATA statements, keyboard inputs, or from data files stored on tape or disk. Tape or disk files work best when several programs must have access to the same data, or when a program needs several different data files, or when the amount of data you need to store exceeds memory capacity. Note that when arrays are filled from DATA statements, twice as much memory is required as when they are filled from tape or disk.

Storing and retrieving data with cassettes is quite simple if you adhere to a few rules. Most of

these rules also apply to disk storage.

First, before information can be written to or read from a file on tape, a communications channel between the computer and recorder must be opened with the OPEN command. This tells the computer which file is involved and in which direction the information will flow (input from the recorder into the computer, or output from the computer to the recorder). If a write is indicated in the OPEN command, the computer will write a filename on the tape. If a read is indicated, the computer will search for the requested filename

and then read the file.

Second, the file must be closed, after use, by the CLOSE command. This is especially important when creating a new file, because data intended for tape storage is actually written to an area in memory first and transferred to tape only when this area is full. This memory area is called the cassette buffer. Some of your data will remain in this buffer after the last write. The CLOSE command transfers the remaining contents of the buffer to tape.

In addition, the number of files that can be open at any one time is limited. Closing files after

use is a good habit to develop.

The third rule to watch when storing information on tape or disk is that variable types must be consistent. That is to say, data stored as numeric, integer, or string variables must be read back into variables of the same type. The variable names themselves are not stored, so they can be read back into entirely different variables, as long as you don't mismatch types.

Fourth, data is read back in the same order in which it was written. Therefore, the program must expect the data in exactly the same order in

which it will be received.

See program listings on page 119.

#### COMPUTE!'s Gazette Subscriber Services

Please help us serve you better. If you need to contact us for any of the reasons listed below, write to us at:

#### **COMPUTE!'s Gazette**

P.O. Box 961

Farmingdale, NY 11737

or call the Toll Free number listed below.

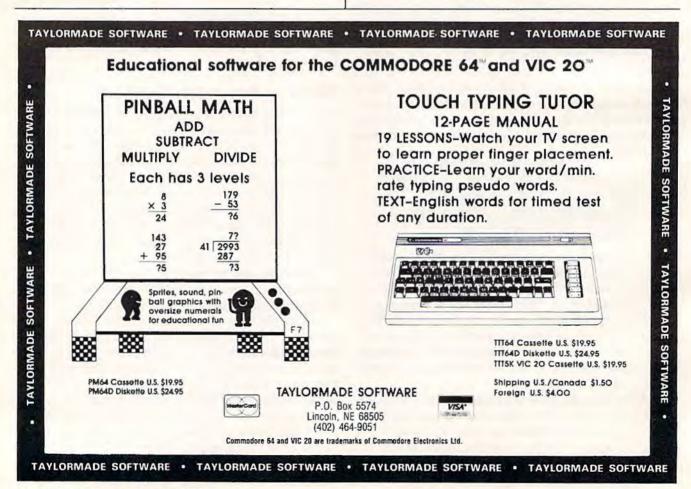
**Change of Address.** Please allow us 6-8 weeks to effect the change; send your current mailing label along with your new address.

**Renewal.** Should you wish to renew your Gazette subscription before we remind you to, send your current mailing label with payment or charge number or call the Toll Free number listed below.

**New Subscription.** A one-year (12-month) U.S. subscription to *COMPUTE!'s Gazette* is \$20 (2 years, \$36; 3 years, \$54. For subscription rates outside the U.S., see staff page). Send us your name and address or call the Toll Free number listed below.

**Delivery Problems.** If you receive duplicate issues of *COMPUTE!'s Gazette*, if you experience late delivery, or if you have problems with your subscription, please call the Toll Free number listed below.

COMPUTE!'s Gazette 800-334-0868 In NC 919-275-9809



#### Commodore Puts Excitement In Your Life



#### New Commodore 64 Software

Avalon Hill Game Company
180-701 B-1 Nuclear Bomber (C)\$12
180-702 Midway Campaign (C) \$12
180-703 North Atlantic
Convoy Raider (C)\$12
180-704 Nukewar (C)
180-706 Planet Miners (C) \$12
180-712 Computer Stocks & Bonds (C) \$15
180-719 Andromeda Conquest (C) \$14
181-721 Computer
Football Strategy (C)
181-732 Telengard (C)

David's Midnight Magic Choplifter (CT) Serpentine (CT)	4	d			
Sementing (CT)					
Seibeume (Or)	10	7		9.0	\$2
Sea Fox (CT)	46	4	×	100	\$2

EPYXIAU						(	1	5	i	П	1	u	ı	a	t	i	0	ns	
Mating Zone	-		,	*	e	-					×	ů.	ě		-	٠		.\$20	
Bilestoad																			
Houseadour	1		1	ж				-	-	W							ж	-440	

#### **Human Engineered** Software (HES) HEE-307 6502 Professional

Dev. System (C)	\$23
HEE-400 Retro Ball (Crt)	
HEE-401 Hesmon (Crt)	
HEE-402 Turtle Graphics II (Crt)	
HEE-404 Heswriter 64 (Crt)	\$35
HEE-412 Gridrunner (Crt)	\$27
Infocom	
IIIIOCOIII	

63E-001 Zork I (D)	/-	d	.\$27
63E-002 Zork II (D)	ï	i	.\$27
63E-003 Deadline (D)			
63E-004 Starcross (D)			
63E-005 Zork III (D)			
0-11			

Sierra	C	ì	1	·L	j	Г	le	1					
54E-048 Frogger (D)	. ,					,		,		,	,	,	.\$2
Jaw Breaker								ì		,	i	,	.\$2
Sirius	S	0	ff	tv	v	a	r	8					

JIIIUS SUITMAID	
70E-036 Blade of Blackpoole (D)	\$27
70E-037 Type Attack (Crt)	
70E-043 Repton (D)	
70E-046 Critical Mass (D)	\$27
70E-424 Snake Byte (Crt)	
70E-445 Spider City (Crt)	
70E-447 Squish 'em (Crt)	\$23
70E-448 Final Orbit (Crt)	
Spinnaker	

Spinnaker
SKE-001 Snooper Trooper #1 (D)\$3
SKE-004 Facemaker (D)
SKE-006 Kindercomp (D)\$2
SKE-008 Hey Diddle Diddle (D)\$2
SKE-009 In Search of the
Most Amazing Thing (D) \$2
Snyapse Software

SSE-011 Ft. Apocalyse (D)\$	23
SSE-019 Survivor (D)	23
SSE-020 Pharoh's Curse (D)\$	23
SSE-311 Ft. Apocalypse (C)	23
SSE-319 Survivor (C)	23
SSE-320 Pharoh's Curse (C)	23
	SSE-011 Ft. Apocalyse (D)       \$3         SSE-016 Drelbs (D)       \$3         SSE-019 Survivor (D)       \$3         SSE-020 Pharoh's Curse (D)       \$3         SSE-311 Ft. Apocalypse (C)       \$3         SSE-316 Drelbs (C)       \$3         SSE-319 Survivor (C)       \$3         SSE-320 Pharoh's Curse (C)       \$3

#### **United Microwave** Industries (UMI) 92E-302 Renaissance (C) 92E-331 Motor Mania (C)

We Accept VISA & MasterCard

Commodore 64	٠				1	i	in			S	289
VIC 20										\$	99
1530 Datasette.										\$	59
1541 Disk Drive .											
1600 Modem										\$	89
1701 Commodor	e	N	/	0	ni	it	o	r		\$	289
VIC 1311 Joystic	ĸ									Ś	8

VIC Software Avalon Hill	
Nuke War\$12	
Automated Simulations	
Rescue at Rigel (C)	
Ricochet (C)	
Monster Maze (CT) \$27	
Sword of Fargoal \$27	

VIC 1312 Game P	addles \$ 16
VIC Software Avalon Hill	Broderbund           Martian Raider         \$15           Multisound Synthesizer         \$15           Shark Trap         \$15
Automated Simulations ue at Rigel (C)	Sky Blazer (CT)
and all and an	M Dami Antion (CT) 624



1095 E. Twain (702) 796-0296 Las Vegas, Nevada 89109 Call Toll Free

1-800-634-6766 Order Line Only

Information & Order Inquiries (702) 369-5523

\* \* \* Specials of the Month \* \* \*

Amdek Color Monitor					,	. ,			,				. \$	299	
Wico Joystick								4		4	,		.\$	23	
Wico Redball Joystick										,			. \$	24	
Wico Trackball															
Kids & the VIC		,							+				. \$	18	
Programmer's Reference Guide (VIC)									4	4		4	.\$	14	
Programmer's Reference Guide (64) .					Þ					4			. \$	18	
Slagh 24K Memory Board															
Cardco 6 Slot Expansion Motherboard	١.		,				4		4				.\$	79	
Cardco 3 Slot Expansion Motherbaord															
Cardwriter Light Pen													. \$	29	
Cardette Parallel Interface				 b									. \$	59	
Data 20 40/80 Column 16K Board						4	 						. 5	219	
Data 20 40/80 Column 64K				 			 . ,						. 5	289	

#### ORDERING INFORMATION AND TERMS:

For fast delivery send cashier checks, money orders or direct bank wire transfers. Per sonal and company checks allow 3 weeks to clear. C.O.D. orders (\$3.00 minimum) and 1% of all orders over \$300. School purchase orders welcome. Prices reflect a cash discount only and are subject to change. Please enclose your phone number with

SHIPPING: Software (\$2.50 minimum). Shipping — Hardware (please call). Foreign orders APO & FPO orders — \$10 minimum and 15% of all orders over \$100. Nevada residents add 5 3/4% sales tax. All goods are new and include factory warranty. Due to our low prices, all sales are final. All returns must have a return authorization number. Call 702-369-5523 to obtain one before returning goods for replacement. All returned merchandise is subject to a restocking fee and must come with their original packaging in order to be accepted. NO returns permitted after 21 days from shipping date.



	目
VIC 1210 3K Memory Expander	\$34
VIC 1110 8K Memory Expander	
VIC 1111 16K Memory Expander	\$89
VIC 1011 RS 232 Terminal Interface	
VIC 1211 Super Expander	\$59
VIC 1211 Super Expander VIC 1212 Progammer's Aid Cartridge	. \$45
VIC 1213 Vicmon Machine	
Language Monitor	\$45
VL 102 Intro to Basic Prog. I	
Intro to Basic Prog. II	\$21
VT 106A Recreation Pack	\$45
VT 107A Home Calculation Pack	\$45
VIC 1600 Vicmodem	\$89
VM Programmer's Reference Guide	\$14
Creative Software	
	enc
Black Hole (CT)	
Trashman (CT)	300
Astrobiltz (CT)	330
City Bomber & Minefield (CT)	\$20
Apple Panic (CT)	336
Choplifter (CT)	
Serpentine (CT)	\$36
Videomania (CT)	
Terraguard (CT)	\$36
VIC Software	
Avenger	. \$ 23
Superslot	
Super Alien	
Jupiter Lander	
Draw Poker	
Midnight Drive	. \$ 23
Midnight Drive	. \$ 23
Raid on Fort Knox	\$ 23
Sargon II Chess	. \$ 29
Cosmic Cruncher	
Gorf	
Omega Race	
Sea Wolf	
Adventureland	.\$ 29
Pirate Cove	
Mission Impossible	
The Count	
Voodoo Castle	
The Sky is Falling	
Mole Altack	. \$ 23
Bingo Speed Math	\$ 23
Home Babysitter	. \$ 23
Visible Solar System	
Paranet Finance	
PARSONAI EIDANCA	
Personal Finance	. \$ 65
Quick Brown Fox	\$ 65
Quick Brown Fox	\$ 65
Quick Brown Fox HES Software HES Mon (CT)	\$ 65
Quick Brown Fox HES Software HES Mon (CT) HES Writer (CT)	\$ 65
Quick Brown Fox  HES Software  HES Mon (CT)  HES Writer (CT)  Synthesound (Music	\$ 65
Quick Brown Fox  HES Software  HES Mon (CT)  HES Writer (CT)  Synthesound (Music  Synthesizer) (CT)	\$ 65 \$ 29 \$ 29
Quick Brown Fox  HES Software  HES Mon (CT)  HES Writer (CT)  Synthesound (Music  Synthesizer) (CT)  Turtle Graphics (CT)	. \$ 65 \$ 29 \$ 29 \$ 49
Quick Brown Fox HES Software HES Mon (CT) HES Writer (CT) Synthesound (Music Synthesizer) (CT) Turtle Graphics (CT) UIC Forth (CT)	\$ 65 \$ 29 \$ 29 \$ 49 \$ 29
Quick Brown Fox HES Software HES Mon (CT) HES Writer (CT) Synthesound (Music Synthesizer) (CT) Turtle Graphics (CT) VIC Forth (CT) Victrek (C)	\$ 65 \$ 29 \$ 49 \$ 49 \$ 45 \$ 15
Quick Brown Fox  HES Software  HES Mon (CT)  HES Writer (CT)  Synthesound (Music  Synthesizer) (CT)  Turtle Graphics (CT)	\$ 65 \$ 29 \$ 49 \$ 49 \$ 45 \$ 15
Quick Brown Fox HES Software HES Mon (CT) HES Writer (CT) Synthesound (Music Synthesizer) (CT) Turtle Graphics (CT) VIC Forth (CT) Victrek (C)	\$ 65 \$ 29 \$ 49 \$ 49 \$ 45 \$ 15
Quick Brown Fox HES Software HES Mon (CT) HES Writer (CT) Synthesound (Music Synthesizer) (CT) Turtle Graphics (CT) VIC Forth (CT) Victrek (C) Predator (CT) United Microware	\$ 65 \$ 29 \$ 29 \$ 49 \$ 29 \$ 45 \$ 15 \$ 27
Quick Brown Fox HES Software HES Mon (CT) HES Writer (CT) Synthesound (Music Synthesizer) (CT) Turtle Graphics (CT) VIC Forth (CT) Victrek (C) Predator (CT) United Microware Spiders of Mars (CT)	\$ 65 \$ 29 \$ 29 \$ 29 \$ 29 \$ 3 45 \$ 5 15 \$ 27
Quick Brown Fox HES Software HES Mon (CT) HES Writer (CT) Synthesound (Music Synthesizer) (CT) Turtle Graphics (CT) VIC Forth (CT) Victrek (C) Predator (CT) United Microware Spiders of Mars (CT)	\$ 65 \$ 29 \$ 29 \$ 29 \$ 29 \$ 3 45 \$ 5 15 \$ 27
Quick Brown Fox HES Software HES Mon (CT) HES Writer (CT) Synthesound (Music Synthesizer) (CT) Turtle Graphics (CT) VIC Forth (CT) Victrek (C) Predator (CT) United Microware Spiders of Mars (CT)	\$ 65 \$ 29 \$ 29 \$ 29 \$ 29 \$ 3 45 \$ 5 15 \$ 27
Quick Brown Fox HES Software HES Mon (CT) HES Writer (CT) Synthesound (Music Synthesizer) (CT) Turtle Graphics (CT) VIC Forth (CT) Victrek (C) Predator (CT) United Microware Spiders of Mars (CT) Meteor Run (CT) Amok (C)\$ 17 (C)	\$ 65 \$ 29 \$ 29 \$ 49 \$ 29 \$ 45 \$ 15 \$ 27
Quick Brown Fox HES Software HES Mon (CT) HES Writer (CT) Synthesound (Music Synthesizer) (CT) Turtle Graphics (CT) VIC Forth (CT) Victrek (C) Predator (CT) United Microware Spiders of Mars (CT) Meteor Run (CT) Amok (C) \$ 17 (C) Skymath (C) Skymath (C)	.\$ 65 .\$ 29 .\$ 29 .\$ 49 .\$ 29 .\$ 45 .\$ 15 .\$ 27
Quick Brown Fox HES Software HES Mon (CT) HES Writer (CT) Synthesound (Music Synthesizer) (CT) Turtle Graphics (CT) VIC Forth (CT) Victrek (C) Predator (CT) United Microware Spiders of Mars (CT) Meteor Run (CT) Amok (C) \$ 17 (( Allen Biltz (C) \$ 17 (( Skymath (C) \$ ) Space Division (C)	\$ 65 \$ 29 \$ 29 \$ 3 49 \$ 3 45 \$ 15 \$ 34 \$ 37 \$ 37 \$ 37 \$ 37 \$ 27 \$ 27 \$ 27 \$ 27 \$ 27 \$ 27 \$ 27 \$ 2
Quick Brown Fox HES Software HES Mon (CT) HES Writer (CT) Synthesound (Music Synthesizer) (CT) Turtle Graphics (CT) VIC Forth (CT) Victrek (C) Predator (CT) United Microware Spiders of Mars (CT) Meteor Run (CT) Amok (C) \$ 17 (C Allen Biltz (C) \$ 17 (C Skymath (C) Space Division (C) Super Hangman (C)	\$ 65 \$ 29 \$ 29 \$ 49 \$ 29 \$ 345 \$ 15 \$ 27 \$ 34 \$ 34 \$ 37 \$ 37 \$ 37 \$ 37 \$ 27 \$ 31 \$ 31 \$ 31 \$ 31 \$ 31 \$ 31 \$ 31 \$ 31
Quick Brown Fox HES Software HES Mon (CT) HES Writer (CT) Synthesound (Music Synthesizer) (CT) Turtle Graphics (CT) VIC Forth (CT) Victrek (C) Predator (CT) United Microware Spiders of Mars (CT) Meteor Run (CT) Amok (C)\$ 17 (C) Allen Biltz (C)\$ 17 (C) Space Division (C) Super Hangman (C) The Allen (C)	\$ 65 \$ 29 .\$ 29 .\$ 49 .\$ 29 .\$ 45 .\$ 15 .\$ 27 .\$ 34 .\$ 34 .\$ 27 .\$ 34 .\$ 3
Quick Brown Fox HES Software HES Mon (CT) HES Writer (CT) Synthesound (Music Synthesizer) (CT) Turtle Graphics (CT) VIC Forth (CT) Victrek (C) Predator (CT) United Microware Spiders of Mars (CT) Meteor Run (CT) Amok (C)\$ 17 (C) Allen Biltz (C)\$ 17 (C) Space Division (C) Super Hangman (C) The Allen (C)	\$ 65 \$ 29 .\$ 29 .\$ 49 .\$ 29 .\$ 45 .\$ 15 .\$ 27 .\$ 34 .\$ 34 .\$ 27 .\$ 34 .\$ 3
Quick Brown Fox HES Software HES Mon (CT) HES Writer (CT) Synthesound (Music Synthesizer) (CT) Turtle Graphics (CT) Vic Forth (CT) Victrek (C) Predator (CT) United Microware Spiders of Mars (CT) Meteor Run (CT) Amok (C) \$ 17 (( Allen Biltz (C) \$ 17 (( Skymath (C) Space Division (C) Super Hangman (C) The Allen (C) 3D Maze (C) Kosmic Kamikaze (C)	.\$ 65 \$ 29 \$ 29 \$ 29 \$ 29 \$ 45 \$ 15 \$ 15 \$ 27 \$ 34 \$ 34 \$ 37 \$ 27 \$ 12 \$ 12 \$ 12 \$ 12 \$ 12 \$ 12 \$ 12 \$ 12
Quick Brown Fox HES Software HES Mon (CT) HES Writer (CT) Synthesound (Music Synthesizer) (CT) Turtle Graphics (CT) VIC Forth (CT) Victrek (C) Predator (CT) United Microware Spiders of Mars (CT) Meteor Run (CT) Amok (C) \$ 17 (( Allen Biltz (C) \$ 17 (( Syace Division (C) Super Hangman (C) The Allen (C) 3D Maze (C) Kosmic Kamikaze (C) Sub Chase (C)	.\$ 65 \$ 29 \$ 29 \$ 49 \$ 45 \$ 5 \$ 5 \$ 5 \$ 7 \$ 34 \$ 27 \$ 34 \$ 27 \$ 27 \$ 12 \$ 12 \$ 12 \$ 12 \$ 12 \$ 12 \$ 12 \$ 12
Quick Brown Fox HES Software HES Mon (CT) HES Writer (CT) Synthesound (Music Synthesizer) (CT) Turtle Graphics (CT) VIC Forth (CT) Victrek (C) Predator (CT) United Microware Spiders of Mars (CT) Meteor Run (CT) Amok (C) \$ 17 (( Allen Biltz (C) \$ 17 (( Syace Division (C) Super Hangman (C) The Allen (C) 3D Maze (C) Kosmic Kamikaze (C) Sub Chase (C)	.\$ 65 \$ 29 \$ 29 \$ 49 \$ 45 \$ 5 \$ 5 \$ 5 \$ 7 \$ 34 \$ 27 \$ 34 \$ 27 \$ 27 \$ 12 \$ 12 \$ 12 \$ 12 \$ 12 \$ 12 \$ 12 \$ 12
Quick Brown Fox HES Software HES Mon (CT) HES Writer (CT) Synthesound (Music Synthesizer) (CT) Turtle Graphics (CT) Vic Forth (CT) Victrek (C) Predator (CT) United Microware Spiders of Mars (CT) Meteor Run (CT) Amok (C) \$ 17 ((C) \$ 17 (C) \$ 17 (C	.\$ 65 \$ 29 \$ 29 \$ 49 \$ 27 \$ 34 \$ 15 \$ 34 \$ 27 \$ 34 \$ 27 \$ 34 \$ 27 \$ 34 \$ 27 \$ 34 \$ 34 \$ 34 \$ 34 \$ 34 \$ 34 \$ 34 \$ 34
Quick Brown Fox HES Software HES Mon (CT) HES Writer (CT) Synthesound (Music Synthesizer) (CT) Turtle Graphics (CT) VIC Forth (CT) Victrek (C) Predator (CT)  United Microware Spiders of Mars (CT) Meteor Run (CT) Amok (C) \$ 17 (( Allen Biltz (C) \$ 17 (( Space Division (C) Super Hangman (C) The Allen (C) SD Maze (C) Kosmic Kamikaze (C) Sub Chase (C) Renalssance Cloud Burst (CT) Satellites & Meteorites (CT)	\$ 65 \$ 29 \$ 29 \$ 45 \$ 15 \$ 27 \$ 34 \$ 34 \$ 37 \$ 37 \$ 31 \$ 12 \$ 12 \$ 17 \$ 12 \$ 17 \$ 12 \$ 17 \$ 17 \$ 17 \$ 17 \$ 17 \$ 17 \$ 17 \$ 17
Quick Brown Fox HES Software HES Mon (CT) HES Writer (CT) Synthesound (Music Synthesizer) (CT) Turtle Graphics (CT) Victrek (C) Predator (CT) United Microware Spiders of Mars (CT) Meteor Run (CT) Amok (C) \$ 17 (( Allen Biltz (C) \$ 17 (( Space Division (C) Super Hangman (C) The Allen (C) Suber Hangman (C) Suber Hangma	\$ 65 \$ 29 \$ 29 \$ 29 \$ 29 \$ 345 \$ 15 \$ 27 \$ 34 \$ 27 \$ 12 \$ 12 \$ 12 \$ 17 \$ 17 \$ 17 \$ 17 \$ 17 \$ 17 \$ 17 \$ 17
Guick Brown Fox HES Software HES Mon (CT) HES Writer (CT) Synthesound (Music Synthesizer) (CT) Turtle Graphics (CT) Victrek (C) Predator (CT)  United Microware Spiders of Mars (CT) Meteor Run (CT) Amok (C) \$ 17 (( Allen Biltz (C) \$ 17 (( Synace Division (C) \$ 17 (( Synace Division (C) \$ 17 (( Super Hangman (C) \$ 17 (( Super Hang	\$ 65 \$ 29 \$ 29 \$ 29 \$ 29 \$ 345 \$ 15 \$ 27 \$ 34 \$ 27 \$ 12 \$ 12 \$ 12 \$ 17 \$ 17 \$ 17 \$ 17 \$ 17 \$ 17 \$ 17 \$ 17
Quick Brown Fox HES Software HES Mon (CT) HES Writer (CT) Synthesound (Music Synthesizer) (CT) Turtle Graphics (CT) Victrek (C) Predator (CT)  United Microware Spiders of Mars (CT) Meteor Run (CT) Amok (C) \$ 17 (( Allen Billz (C) \$ 17 (( Syace Division (C) Space Division (C) Super Hangman (C) The Alien (C) 3D Maze (C) Kosmic Kamikaze (C) Sub Chase (C) Renaissance Cloud Burst (CT) Satellites & Meteorites (CT) Outworld (CT) Wordcraft Sirius	.\$ 65 \$ 29 \$ 29 \$ 49 \$ 45 \$ 15 \$ 27 \$ 34 \$ 34 \$ 12 \$ 12
Quick Brown Fox HES Software HES Mon (CT) HES Writer (CT) Synthesound (Music Synthesizer) (CT) Turtle Graphics (CT) Vic Forth (CT) Victrek (C) Predator (CT) United Microware Spiders of Mars (CT) Meteor Run (CT) Amok (C) \$ 17 (( Allen Biltz (C) \$ 17 (( Space Division (C) Super Hangman (C) The Allen (C) 3D Maze (C) Kosmic Kamikaze (C) Sub Chase (C) Renalssance Cloud Burst (CT) Satellites & Meteorites (CT) Outworld (CT) Wordcraft Sirius Type Attack	\$ 65 \$ 29 \$ 29 \$ 29 \$ 45 \$ 15 \$ 27 \$ 34 \$ 27 \$ 12 \$ 12 \$ 17 \$ 17 \$ 17 \$ 17 \$ 17 \$ 17 \$ 17 \$ 17
Quick Brown Fox HES Software HES Mon (CT) HES Writer (CT) Synthesound (Music Synthesizer) (CT) Turtle Graphics (CT) VIC Forth (CT) Victrek (C) Predator (CT)  United Microware Spiders of Mars (CT) Meteor Run (CT) Amok (C) \$ 17 ((C) \$ 17	\$ 65 \$ 29 \$ 29 \$ 29 \$ 45 \$ 15 \$ 27 \$ 34 \$ 27 \$ 12 \$ 12 \$ 17 \$ 17 \$ 17 \$ 17 \$ 17 \$ 17 \$ 17 \$ 17
Quick Brown Fox HES Software HES Mon (CT) HES Writer (CT) Synthesound (Music Synthesizer) (CT) Turtle Graphics (CT) Vic Forth (CT) Victrek (C) Predator (CT)  United Microware Spiders of Mars (CT) Meteor Run (CT) Amok (C) \$ 17 ((C) \$ 17 (C) \$ 17 (	\$ 65 \$ 29 \$ 29 \$ 29 \$ 45 \$ 15 \$ 17 \$ 34 \$ 17 \$ 12 \$ 17 \$ 17 \$ 12 \$ 17 \$ 17 \$ 17 \$ 17 \$ 17 \$ 17 \$ 17 \$ 17
Quick Brown Fox HES Software HES Mon (CT) HES Writer (CT) Synthesound (Music Synthesizer) (CT) Turtle Graphics (CT) VIC Forth (CT) Victrek (C) Predator (CT)  United Microware Spiders of Mars (CT) Meteor Run (CT) Amok (C) \$ 17 (( Allen Biltz (C) \$ 17 (( Space Division (C) Super Hangman (C) The Alien (C) 3D Maze (C) Kosmic Kamikaze (C) Sub Chase (C) Renalssance Cloud Burst (CT) Satellites & Meteorites (CT) Outworld (CT) Wordcraft Sirius Type Attack Snake Byte Thorn EMI	\$ 65 \$ 29 \$ 29 \$ 49 \$ 29 \$ 45 \$ 15 \$ 27 \$ 34 \$ 34 \$ 37 \$ 12 \$ 12 \$ 17 \$ 17 \$ 17 \$ 17 \$ 27 \$ 12 \$ 17 \$ 17 \$ 17 \$ 17 \$ 17 \$ 17 \$ 17 \$ 17
Quick Brown Fox HES Software HES Mon (CT) HES Writer (CT) Synthesound (Music Synthesizer) (CT) Turtle Graphics (CT) Victorek (C) Predator (CT) United Microware Spiders of Mars (CT) Meteor Run (CT) Amok (C)\$ 17 ((C)\$ 17	\$ 65 \$ 29 \$ 29 \$ 49 \$ 29 \$ 45 \$ 15 \$ 27 \$ 34 \$ 34 \$ 37 \$ 12 \$ 12 \$ 12 \$ 12 \$ 12 \$ 12 \$ 12 \$ 12
Quick Brown Fox HES Software HES Mon (CT) HES Writer (CT) Synthesound (Music Synthesizer) (CT) Turtle Graphics (CT) Victrek (C) Predator (CT)  United Microware Spiders of Mars (CT) Meteor Run (CT) Amok (C) \$ 17 (( Allen Biltz (C)) \$ 17 (( Synthesizer) (C)) \$ 17 (( Synthesizer) (C) \$ 17 (( Synthe	\$ 65 \$ 29 \$ 29 \$ 49 \$ 29 \$ 45 \$ 15 \$ 27 \$ 34 \$ 34 \$ 37 \$ 12 \$ 12 \$ 12 \$ 12 \$ 12 \$ 12 \$ 12 \$ 12
Quick Brown Fox HES Software HES Mon (CT) HES Writer (CT) Synthesound (Music Synthesizer) (CT) Turtle Graphics (CT) Victrek (C) Predator (CT) United Microware Spiders of Mars (CT) Meteor Run (CT) Moteor Run (CT) Amok (C) \$ 17 ((C) \$ 17	\$ 65 \$ 29 \$ 29 \$ 49 \$ 29 \$ 45 \$ 15 \$ 27  \$ 34 \$ 34 \$ 34 \$ 34 \$ 34 \$ 34 \$ 34 \$ 3

Sidewinder (C)

Gold Fever (CT)

Deadly Skies (CT) .

## MiniTerm-20

## An Autodialing Terminal Program For The VIC-20

Donald L. Stoner

"MiniTerm-20," a terminal program designed especially for hooking up to services such as CompuServe, can make telecommunicating easier and save you money. It lets you "log-on" or "log-off" at the touch of a key. For more background on using a modem and some of the terminology in this article, see "Telecomputing Today" in this issue.

As soon as I acquired an autodial modem for my VIC-20 (the MicroConnection from Micro-Peripheral Corporation), I decided to try my hand at writing a good terminal program for it. Luckily, Commodore has made it fairly easy to write such a program in BASIC. Buffers and machine language Kernal routines permit input/output through the user port without losing any characters, even with relatively slow BASIC.

However, Commodore also elected to use nonstandard character codes instead of the standard ASCII codes. As a result, additional memory (beyond buffer requirements) must be allocated to convert between Commodore's version of ASCII and the rest of the world.

True, Commodore provides rudimentary terminal software in its VIC-20 Programmer's Reference Guide and the documentation which accompanies the VICmodem. But both are intended to show how the computer is programmed and are not written for any particular application.

Specifically, I wanted software that would get me on and off the CompuServe Information


Service as quickly as possible to save line charges. "MiniTerm-20" does this within the 3583 bytes of memory available in the unexpanded VIC-20. Even with this limitation, I was able to squeeze in a few "bells and whistles." These include automatic log-on, a cursor, and transmitting control characters. Because of these features, the program is very useful, even if you already have the VIC-modem. The autodial feature (for the MicroConnection) was written as a module and can be deleted, if desired, without any reprogramming.

#### **Control Characters**

One of the most frustrating obstacles to be overcome during program development was the VIC-20's lack of control characters. The VIC has a control key (CTRL), but it does not send control characters. Control characters are essential when communicating with information services such as CompuServe. For example, the first step when logging onto the network is to send a CTRL-C to trigger its ID and password requests. Thus, it was necessary to create these characters by defining the function keys.

The F1 key now sends a CTRL-C. F3 sends a CTRL-S. The CTRL-S will stop CompuServe transmissions so they can be read before they scroll off the top of the screen. CTRL-Q (the F5 key) tells CompuServe to resume transmission. The fourth key, F7, sends a CTRL-P. This is useful on various SIGs (Special Interest Groups of CompuServe) to skip messages.

#### **Skyles Electric Works Presents**



#### The VicTree™

- ... Leaves your new Vic (or CBM 64) with 42 additional commands.
- ... Branches out to most BASIC 4.0 programs.
- ... Roots into most printers.

New from Skyles: the VicTree, a coordinated hardware and software package that allows your Victo branch out in unbelievable directions and makes it easier than ever to do BASIC programming, debugging and to access your disk. And the new VicTree provides routines to interface the Vic to the powerful CeeNet local network. 8kb of ROM—4kb for the BASIC commands, 4kb for disk commands and interfacing to CeeNet—plus 4kb of RAM for miscellaneous storage. Perfect not only for the new Vic but also for the Commodore 64. Unbelievably simple to use and to install, the VicTree gives you all the additional BASIC 4.0 commands to allow most BASIC 4.0 programs to work on your new Vic or CBM 64.

Now only \$89.95...or \$109.95 complete with Centronics standard printer cable. (Cable alone \$29.95.) Available now from your local dealer or order through your Visa or MasterCard toll free: (800) 227-9998 (California, Canada, Alaska, Hawaii: (415) 965-1735) or send check or money order directly to:

231E South Whisman Road Mountain View, CA 94041 (415) 965-1735 The shifted function keys are used to automatically log-on to CompuServe. F2 (shift F1) sends my user ID (71625,1620), while F4 sends my secret password. The F8 key was programmed to enter my favorite SIG, while F8 allows me to quickly log-off the system. You must customize the program by substituting your own user ID, password, and other commands in lines 120-150.

#### **How MiniTerm-20 Works**

Line 5 opens the user port to the modem. The CHR\$(38) selects 300 baud, while the CHR\$(224) instructs the computer to send a seven-bit word, even parity, and one stop bit. The POKE to 37136 insures that the autodial modem is off-line. Delete this POKE if you do not have a MicroConnection modem.

The POKE in line 10 sets the screen color and can be changed if desired. Lines 20-40 set up the

first screen when the program is run.

The GOSUB to 1000 in line 100 routes the program to the setup section. Line 1000 allocates the input/output buffer space. Commodore-to-standard ASCII conversion is accomplished in lines 1020-1040. Line 1045 defines the function keys and determines which control characters will be sent when these keys are pressed. For example, the F1 key normally returns a 133. This is converted by line 1045 to 03, which is a CTRL-C. Finally, line 1050 sets up the input conversion.

The autodial section (which can be eliminated) is contained in lines 1900 to 2550. (If you eliminate this section, you must also delete line 160.) The program is capable of dialing four predetermined phone numbers. This leaves about 80 bytes of memory free in the unexpanded VIC, which is sufficient to avoid "crashes." The stored numbers are contained in P\$(1-4) in line 1910. These should be changed to your favorite BBS (Bulletin Board System) or information network access numbers. An area code can be added, if desired.

Lines 1920-1940 display a menu of numbers and provision for manual entry. The selected (or

entered) number becomes PH\$.

The POKE in line 2030 takes the modem off hook (in other words, it connects the modem to the telephone network) and uses a FOR/NEXT loop to wait approximately two seconds for the dial tone.

Lines 2040-2060 and 2500-2550 do the actual number-dialing by pulsing a relay in the Micro-Connection. Once the number has been dialed, the program waits in line 2070 for approximately 30 seconds. If a carrier is received from the remote computer within this period, the value stored at memory location 37136 will change to 237. When this occurs, the program branches to the communications mode in line 200.

The terminal section of the program repre-

sents a form of digital "loop-the-loop." The modem is checked for a received character in line 210. If none is found, the program branches to line 300 and looks for a keyboard input. Again, if no character is found, the program loops back to line 210. As soon as a modem input character is received, it is printed on the screen by line 220. If there is input from the keyboard in line 300, the program looks to see if a function key is pressed (lines 320-345). Other keys are transmitted by line 350. Finally, lines 800-840 disassemble and transmit the ID strings.

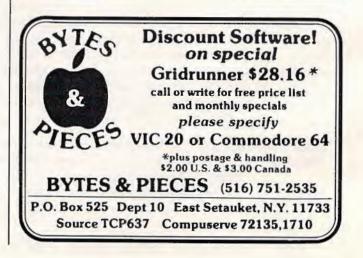
MiniTerm-20 has one idiosyncrasy that I decided to live with. Each time the host computer sends a carriage return, the program will "drop" a cursor on the screen. This could be corrected by backspacing and erasing the cursor after a carriage return, but this would consume additional

memory.

Finally, if additional memory is required (to make room for additional features of your own, for example). Lines 20-40 can be deleted without affecting the operation of the terminal program.

See program listing on page 117. @





## TeleTerm 64

#### A Terminal Program For The Commodore 64

Gregg Peele, Programming Assistant

One of the least-used features of home computers is their ability to communicate with other, even more powerful, computers over any distance. "TeleTerm 64" is a ready-to-type program which allows the Commodore 64 to be used as a remote terminal with other systems.

If you've ever seen a large computer system, you may be familiar with the word terminal. This refers to a device—usually a keyboard and screen—which is hooked up to a host computer. The terminal communicates with the host computer, sending and receiving data. With a modem and just a little programming, a Commodore 64 can be made to emulate (simulate) a terminal—providing low-cost communication with other computer systems.

The modem converts the computer's output into audible tones which are transmitted through telephone lines just like an ordinary phone call. The modem also interprets incoming tones from the other computer as they come through the phone lines – converting them back into the data which the computer can process. The modem thus acts as a two-way interpreter for communication, making it possible for information to travel between computers over standard telephone lines.

A modem cannot do all of this interpreting by itself, however. It needs help from a terminal program. There are many terminal programs on the market with all kinds of special features. The VICmodem even comes with one on cassette. When communicating with different computers, though, it's nice to have more than one terminal program to assure compatibility. If one terminal program doesn't work for some reason, you can try another. Or you can customize a program to work well in a certain situation.

The program included here – "TeleTerm 64" – was designed to be an easy-to-use terminal program for general-purpose telecomputing. It's also designed to be easily customized.

#### **Using TeleTerm 64**

Type in the program listing on page 125 and save

it twice on tape or disk. Now switch off your computer, hook up the modem, and power up. LOAD and RUN TeleTerm 64. There will be a pause of about 45 seconds as the program sets itself up. When initialized, the program will briefly display READY in the upper-left corner of the screen.

Now dial the distant computer with which you want to communicate. If you're using an acoustic modem, you'll hear a tone which signals that the other computer has answered the phone. With a direct-connect modem, such as the VIC-modem, you may have to leave the telephone handset plugged in until you hear the tone, and then quickly unplug the handset and connect the modem.

To get the host computer's attention, press the RETURN key a few times. Usually this will elicit some kind of response from the host computer. Now you're on-line and ready to go.

#### Customizing TeleTerm 64

You may well discover that TeleTerm 64 needs no customizing at all and works fine as is. If not, perhaps some simple modifications will fix the problem.

To customize our terminal for use with a specific host computer, the special function keys or other keys can be redefined. We can assign them almost any function we want. This is easily done by changing the value of the array member which contains the CHR\$() ("character string") value of that particular key.

A table of CHR\$() values is found in Appendix F of the manual which came with the computer, the Commodore 64 User's Guide. In TeleTerm 64, the value for outgoing characters is represented by the variable O% (the percent symbol means that O% is an integer variable – a variable which can represent only a whole number, never a fraction). The value for incoming characters is represented by the variable I%. These variables are used to assign new functions to the keys.

For example, to make the F1 special function key send out the ASCII backspace code, we need a statement like this:

52 O%(133) = 8

In this case, the statement is already in Tele-September 1983 COMPUTEI's Gazette 89 Term 64, at line 52. The statement is easy to grasp. Remember: O% represents outgoing characters. The number 133 represents the Commodore code for the F1 key, as listed on page 136 in the manual. The number 8 is the standard ASCII code for backspace. Keep in mind that standard ASCII codes vary from Commodore ASCII, so the numbers in Appendix F cannot be used here. Instead, you will have to find an ASCII table in another manual or computer book; it is not included in the User's Guide or the Commodore 64 Programmer's Reference Guide. (However, a standard ASCII table is found on page 274 of the VIC-20 Programmer's Reference Guide.)

If you wish to receive characters and make a specific translation to Commodore codes, then use the I% variable in a similar way. Here's how:

123 I%(8) = 157

This statement, also already included in Tele-Term 64, takes the incoming standard ASCII code for backspace (8) and changes it to the Commodore code for cursor-left (157). Thus, when the Commodore 64 receives a character code from the host computer that stands for backspace, it will move the cursor to the left.

#### **How TeleTerm 64 Works**

In TeleTerm 64, first we close device #2 (in case it was left open by a previous operation) and clear

all variables. This is done in line 1. Next, we use the OPEN statement to open the channel of device #2, and to set parity and baud rate. This is done in line 2 with the added parameters CHR\$(6+32) + CHR\$(32+64), which specify "no parity" and "300 baud." (See pages 349-353 in the Commodore 64 Programmer's Reference Guide for more information about parameters for the RS-232 port.)

Line 6 sets the screen and border colors to black. The next statements convert Commodore codes to standard ASCII. These codes are stored in an array (O%) for later use within the main loop of the program. After this array is complete, another array (I%) is formed by translating the ASCII codes to their equivalent Commodore codes.

With all our translations done, the word "READY" appears on the screen and the keyboard is set in upper/lowercase mode. The main loop of the program now commences. This loop uses the GET command to alternately check the keyboard (device #0) and the serial port where the modem is connected (device #2) to see if a character has been received. If no character has been received by one device, the program checks the other. If any data is received, it is immediately printed on the screen. Since the loop is limited to only four lines, the program runs fast enough to handle incoming data at 300 baud.

See program listing on page 125.

#### GET THE BEST FOR YOUR COMMODORE 64

(At The Lowest Prices)

#### **BUSINESS APPLICATIONS**

#### ENTERTAINMENT

A FINANCE CALC CA A Date	\$55.95	* STUDIO 64 [MUSIC PROG.] * Disk	\$35.95
* FINANCE CALC 64 * Disk	400.00	* BABIES OF THE DIRT * Disk	27.95
* DATA BASE 64 * Disk	59.95		
* INVOICE EASE 64 • Disk	35.95	* SPRITE FUN 64 * Disk & Cass.	25.95
* FAMILY PAC 64 [3 in 1] * Disk		GRIDRUNNER . Cart.	29.95
[CHECKBOOK, RECIPE, EDU-GAME]	45.95		25.95
* PRO. MAILING LIST 64 * Disk	35.95	UPPER REACHES OF APSHAI . Disk	14.95
HESWRITER 64 . Cart.	29.95	CURSE OF RA • Disk	14.95
HESMON 64 • Cart.	25.95	ANNIHILATOR . Cass.	16.95
QUICK BROWN FOX . Cart.		MOTOR MANIA . Cass.	22.95
(PRO. WORD PROCESSOR)	49.95	TELENGARO • Cass.	16.95
WRITERS ASSITANT [W.P.] * Disk	89.95	The Official	
FILING ASSISTANT • Disk	89.95	FROGGER . Disk & Cass.	24.95
INVENTORY PACKAGE • Disk	77.95	EXTERMINATOR 64 • Cass.	16.95
TOUCH TYPING TUTOR • Disk	19.95	ROBBERS OF THE LOST TOMB • Disk	19.95
DATACALC SPREAD SHEET * Disk	59.95	JUMPMAN • Disk	25.95
DATA BASE MANAGER • Disk	67.95	STAR TREK ADVENTURE • Cass.	11.95
GENERAL LEDGER • Disk	77.95	PAKACUDA • Disk & Cass.	17.95
PAYROLL SYSTEM • Disk	68.95	APE CRAZE • Disk & Cass.	19.95
PAPERCLIP (W.P.) • Disk	99.95	PEGASUS DDYSSEY . Disk & Cass.	19.95
M'FILE • Disk	94.95	SUPERCUDA • Disk & Cass.	19.95
CAROCO PRINTER INTERFACE	58.95	COMPETITION PRO. JOYSTICK	17.95

\*From EN-TECH Software

Add \$2.00 shipping



CALL [213] 982-5368 OR MAIL TO:

HOUSE OF SOFTWARE • 9183 Mercedes Ave. • Arleta, CA 91331

VISA

# COMMODORE 64 WORD PROCESSING SPREAD SHEET ANALYSIS

## HAVE THE MOST PRACTICAL MICRO

GET THE MOST PRACTICAL SOFTWARE.



from

## Rainbow Computer Corporation

490 W. LANCASTER AVE, FRAZER, PA 19355

(215) 296-3582

RAINBOW COMPUTER CORP

DATA BASE MANAGEMENT

말 SPREAD SHEET ASSISTANT

RAINBOW COMPUTER CORP.

변 ASSISTANT

RAINBOW COMPUTER CORP.

出 WRITERS' ASSISTANT

## REVIEWS

#### Terminal-40 For VIC

Harvey B. Herman, Associate Editor

Because of its low cost and ease of use, the VICmodem is the most popular modem among VIC-20 and Commodore 64 users (see the VICmodem review in this issue). However, the terminal program that comes with the VICmodem is not entirely satisfactory. For one thing, it does not address the short line-length disadvantage of the VIC-20, which has only 22 columns per screen line.

The software reviewed here overcomes this problem in an ingenious fashion. It transforms a VIC equipped with at least 8K of additional memory and a suitable modem into a 40-column communications terminal. Not only that, but *Terminal-40* also provides a fine-scrolling feature—the lines scroll smoothly without any abrupt movement, a feature normally seen only on expensive dedicated terminals.

How does *Terminal-40* transform 22 columns into 40? It may seem like magic, but it is more accurately described as a software-generated character set. With a few look-alike exceptions, each character is defined in an easily readable 3x6 dot matrix. I had a little trouble distinguishing some characters at first, *m* and *n* for example, but I quickly got used to these. It does help, however, to have a sharp display; I used a monitor.

Magic is the word that comes to mind again while watching the smooth-scrolling operation. The fast machine language program is controlling each pixel dot and can move each character

smoothly, one pixel at a time, to generate a new line. A well-designed program such as *Terminal-40* is a pleasure to watch and use.

The Terminal-40 tape requires a special loading sequence which is clearly explained in the excellent 23-page manual.

#### Start-Up Options

After the program is up and running, a series of options (with default settings) is presented. Your particular situation may require you to change the default settings. Beginners can go astray here, so check with the operator of the remote computer system to be sure. A typical configuration is:

300 baud line feed off even parity 7 bits word size

But don't count on it. My local university computer system recently changed to no parity after operating for years with even parity. Perhaps they like to keep us on our toes.

You can probably guess that I like this program. And I haven't even told you about several other nice touches: a 4K (or larger) receive buffer and programmable function keys for frequently used options. Negative points are minor. The 40-column screen display is in uppercase only, a few characters can be difficult to read at first, and you must go through all the preset options to change just one.



With Terminal-40, you can convert your VIC-20 into a 40-column tele-computing terminal.

Other than those notes, consider this a rave review.

Terminal-40 Midwest Micro Associates P.O. Box 6148 Kansas City, MO 64110 \$29.95

#### CASSETTES!!!

#### FOR YOUR COMPUTER DIGITAL

- 100% Error Free
- 5 Screw Housing
- · Fully Guaranteed
- Carefully Packed
- All Prices Include U. S. Shipping
  \*Phone Orders Add \$2.50 C.O.D. Fee

#### **COMPUTER TAPE PRICES**

Length	24 LOT	25 LOT	100 LOT	1000 LOT
C-5	38/9.12	.45/11.25	35/35.00	30/300
C-10	.40/9.60	.50/12.50	35/35.00	30/300
C-20	.45/10.80	.55/13.75	40/40.00	35/350

BASF DPS Tapes Add .05 Cents Per Tape

- Custom Lengths Available ... Write For Volume Prices...

Norelco Cassette Cases and Labels —
 (with Cassette Orders Only)

12-249 Cases/ .20 Ea. 12 Labels for .20 250- .13 Ea. 120 for 1.70

1000 Pinfeed Labels

14.50

SEND MONEY ORDERS OR CHECKS TO:

#### CASS-A-TAPES

Box 8123-E Kansas City, MO 64112 816-444-4651

## RAMAX

The ONLY MEMORY your VIC-20® will need

#### **FEATURES**

- A full 27k bytes of RAM (added to VICs 5k equals 32k.)
- Fully switchable in sections:

BLK 1 switches 8k (Adr. 8192 to 16383)

BLK 2 switches 8k

(Adr. 16384 to 24575)

BLK 3 switches 8k

(Adr. 24576 to 32767)

BLK 5 allows/disallows your 8k ROM (games) (Adr. 40960 to 49152)

RAM switches 3k (Adr. 1024 to 4095)

May be used with Super Expander®

games or ANY other VIC-20 compatible cartridge.

Built in RESET switch.

Fuse protected.

· Totally self-contained.

 2 duplicate extension connectors for any device normally plugged into the expansion port. (BLK 5 is switched to connectors)

- Very low power usage. (.150 amp max.)
- High reliability gold plated connectors.
- 6 month parts and labor warranty.
- Factory service. Extended service always available.

#### THIS SUPERB PLUG-IN GIVES YOUR VIC-20 REAL POWER AND EXPANDABILITY

FOR ONLY \$149.00 Shipping included 10 DAY SATISFACTION OR YOUR MONEY BACK GUARANTEE

WE ARE NOW OFFERING "RAMAX Jr." (19k), which is identical to RAMAX in EVERY way, except the top 8k (BLK 3) is not incorporated. Our introduction price is \$129.00, shipping included.

#### WE SERVICE WHAT WE SELL

TO ORDER:

Send Check or Money Order For the Total Calif. residents add 6% tax.

Phone orders: CALL (805) 482-3604 24 HRS. For credit card orders, include all information on card. or contact your local dealer.

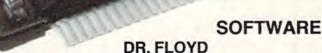


Foreign orders, add \$15.00.

All items shipped from stock.

DEALER INQUIRIES WELCOME





Psychoanalysis by computer? — well, not quite, but Dr. Floyd will carry on a conversation with you using psychoanalytic techniques giving the appearance of artificial intelligence. Requires 16k RAM or more.

\$14.95 shipping included.

#### WORD PLAY

"WORDPLAY" is a collection of programs which allow the user to make original stories, write a form of Japanese poetry, play the fungame of Animal (children love this one), and create jargon. A bonus secret message (cypher) program is also included. In a word, "WORDPLAY" is a bargain. Requires 16k RAM or more. \$14.95 shipping included.

#### TYPE FOR YOUR LIFE

With more challenge than an arcade game, learn to type up to 75+words/min. (User selectable, but no FOOLING ARQUND allowed). TEXT IS WIDELY VARIED SINCE IT COMES FROM THE PROGRAM TAPE. Action color graphics with sound fix your eyes to the screen (away from your fingers - clever!) Your man rows your boat up stream as fast as you can type. Maintain speed and destroy the Sea Monster; slow down and he will get you. Runs on the unexpanded VIC. \$14.95 shipping included.

All software is on high quality cassettes and is replacement guaranteed.

VIC-20 & SUPER EXPANDER are registered trademarks of Commodore Business Machines, Inc.

350 N. Lantana Ave., Suite 821 Camarillo, CA 93010

APROPOS TECHNOLOGY.

#### VICmodem For VIC And 64

Harvey B. Herman, Associate Editor

Modem: A device which takes data from a computer and converts it into signals which can be transmitted over telephone lines to another computer with a modem.

Terminal program: Software required to operate the modem and thereby transform a personal computer into a communications terminal.

If you want to purchase an inexpensive terminal to communicate by telephone with distant computers, try adding a VICmodem to your VIC-20 or Commodore 64. I am not aware of a more inexpensive method to bring the world of computer information services right into your home or office.

For example, using this equipment, you can place a local call to the CompuServe Information Service and find out the latest quote on Commodore stock or the next flight leaving for your favorite vacation spot. The list of services by various companies is expanding rapidly and includes something for everyone.

I do not exaggerate when I say this equipment is inexpensive. Included in the low price is a simple no-frills terminal program which works on the unexpanded VIC, plus one free hour of connect time each on Compu-Serve, The Source, and the Dow Iones Information Network. Since the combined discounted price of a VIC-20 Computer and the VICmodem is now less than \$200, I would estimate that it costs less than half that of any other dedicated terminal/modem on the market today. And you

have a real computer, too!

### The Terminal Program

You say there must be some catch. Well, there is. Each time you want to use the VIC as a terminal, you must load a terminal program (unless the program is on a cartridge). A dedicated terminal would be ready on power-up. Of course, a dedicated terminal cannot play *GORF*.

Another disadvantage is the 22-character screen line of the VIC. Most dedicated terminals would display 40, 64, or 80 characters on a line. However, new programs introduced by other firms (such as *Terminal-40*, also reviewed in this issue) get around the 22-character limitation using software tricks. And, of course, you get the usual 40-character screen when using the VICmodem with the Commodore 64.

A slick manual comes with the package, but the directions are confusing. Two acquaintances have had trouble using



The VIC modem plugs into the user port of a VIC-20 or Commodore 64. A modular cord then connects it to the telephone.



The Commodore VICmodem is one of the least expensive ways to get started in telecomputing.

the modem because the directions tell you to call the other computer before loading the terminal program. This usually won't work because the other computer will hang up the phone before you can get the program loaded. Here is some advice for the novice:

- You should have a phone with a detachable modular handset. Elaborate phones with combined dialers and handsets will not work.
- First, plug the VICmodem into the user port with the power off.

Then, turn on the computer and load and run the terminal program.

4. Next, dial the remote computer. When you hear the high-pitched tone, detach the handset and plug its modular cord into the socket on the VIC-modem. Complete the remote computer's log-on sequence. Do not hang up the handset until you log off later.

5. I sometimes plug in the phone before I dial and rely on the indicator light to tell me when a successful connection has been made. You might try this method if you are a little slow in switching the modular cord and if the remote computer tends to hang up.

## DEVELOP-20

## 6. If you are having problems with long-distance calls because of low signal levels, as I do, perhaps your telephone FIVE POWERFUL SOFTWARE DEVELOPMENT TOOLS Plus The Exciting New Book INSIDE THE VIC

THE BOOK

A complete clear explanation of machine language, Assembly language, VIC 20 architecture, graphics, joyatick and sound effect programming. Detailed step-by-step guide to the use of the development tools. How to combine BASIC and machine language, make auto-start cartridges, interface with the internal ROM-based programs of BASIC and the Kernal. Sample programs fully explained.

THE TOOLS

Assembler/Editor/Loader/Decoder/Monitor Full-featured Assembler allows use of labels, comments and arithmetic expressions to create machine language programs. Create, save, modify Assembly language programs with the Editor. Load and link machine language modules with the Loader. Decode machine language back into assembly language for study or input to the Editor. Single-step program execution with the Monitor. Extended features combines Assembler/Editor for maximum ease of use.

ALL FOR \$49.95 PLUS \$2.00 POSTAGE AND HANDLING Standard version runs on any system with Datasette (5K and up) Add \$5.00 for disk version, \$5.00 for extended features (minimum 8K) Send check, M.O., VISA/MC (\$2.00 S.C.) or specify C.O.D. (add \$3.00) to:



P.O. Box 207, Cannon Falls, MN 55009

507-263-4821

VIC-20 Is a registered TM of Commodore Business Machines Inc.

**CBM-64** 

West Chester, PA 19380

company can help. Local tele-

phone calls work just fine for

me. However, I sometimes have

trouble calling bulletin boards in

other cities. This problem is not

This product is a real bargain

unique to the VICmodem, but

which provides an additional

dimension to the VIC or 64. I

Commodore Business Machines, Inc.

recommend it highly.

you should be aware of the

possibility.

VICmodem

\$109.95

1200 Wilson Drive

## 1-64 Make your life easier!

#### WITH **GRAFDOS** ENHANCED DISK UTILITY FOR THE COMMODORE 64

After a year of development, GRAFDOS, an enhanced new disk operating system will make life easier for thousands of disk owners. No longer do you have to use the cumbersome wedge, GRAFDOS provides over 40 new commands for both DOS and BASIC. Below is a list of new commands:

DOS	COMMANDS	BASIC COMM	ANDS - HIRE
LOAD"file na	me" CATalog	PLOT	FLIP
SAVE"filenan	ie" INIT	HGR	WCHAR
RUN"filename	WATCH	SCREEN	DRAW
BLOAD"filen:	ime" OFF	ALT	COPY
BSAVE"filena	me" STAT	NORM	PIC
RENAME	CHAIN		PSAVE
DELETE		MISC. CO	MMANDS
		KEY	VTAB
		SOUND	HTAB
all sales I	ORES	HOME	HIMEM
LGR	HLIN	TRAP	SPEED
LCOL	VLIN	TEXT	EXIT
LPLOT		BASIC	CTRL-G

As an added bonus, GRAFDOS includes the MINI-MON, a powerful machine language monitor and mini-assembler with 20 commands! (See description in next column.)

The disk also comes with sample programs and demos including a music generator! This is a DOS that every CBM-64 owner should have on every disk!

ORDER NOW! ONLY ...... \$39.95

#### WITH MINI-MONITOR FOR THE VIC-20 AND CBM-64

A powerful machine code monitor which is not so mini has 20 commands to:

Disassemble 6502 code
Examine memory
Text dump
Move memory
Hunt memory for a string
Fill memory with any byte
HEX - DEC conversion
Edit code
Mini-assembler
Switch kernal to RAM
Switch BASIC to RAM

The only thing mini in this monitor is the price! VIC-20 version requires 8K expansion.

Cassette	***************************************	\$15.95
Disk		\$19.95

#### INTERESTING SOFTWARE

21101 S. Harvard Blvd. Torrance, CA 90501 (213) 328-9422

Visa MC/Check/Money Order - Add \$2.00

CA residents add 61/2% sales tax.

Dealer inquiries invited.

## Single-Drive Disk Copying Part 2

This month we'll wrap up the project we started in August: a single-drive disk copy program that lets you back up various kinds of files on your disks. A ready-to-type program listing for this valuable utility is included this month. Also, I'll briefly review a new printer interface for the Commodore 64.

#### Disk Backups

You'll recall from August that we discussed the necessity - and the difficulties - of backing up programs on disk. With BASIC programs this is no problem. Just LOAD the program into the computer, swap disks, and SAVE. But this won't work with special programs which load via a nonrelocating LOAD command, that is, LOAD "FILE", 8,1. Among these is the DOS (Disk Operating System) 5.1 program on the master disk that comes with the 1541 disk drive. We discussed what a useful utility this is. It's certainly worth keeping a backup copy of DOS 5.1, but the "COPY/ ALL" program on the master disk will not work with DOS 5.1 and other files of this type.

I closed last month's column by promising to give you a single drive file copy program I wrote myself. You'll find it among the program listings in the back of the magazine, on page 123. First, let's cover the instructions for using this copy program. Then, I'll give you a short program and table of numbers which will verify if you've typed in the copy program correctly.

To make it easier to develop this copy program, I allowed a couple of limitations. First, only program, sequential, and user file types may be copied. Second, only files small enough to fit into memory can be copied. This turns out to be files which are less than 32768 bytes in length. Since this utility is intended mainly for copying programs, which have to fit into memory anyway, this size limitation shouldn't be much of a problem.

To use the utility, first load it into memory after typing it in and saving it on disk. Then place the disk which contains the file you want to copy into the drive. Now RUN the copy utility. First the directory will be read into memory, and the first 16 files of the three copyable types will be displayed. You will then be prompted to enter a filename and file type. The name and type should be entered on the same line, separated by a comma. If the file you wish to copy is shown on the screen, you may move the cursor to the line containing the name and press RETURN. Simply pressing RETURN in response to the prompt will display the next 16 filenames and reissue the prompt.

Once the file has been selected, the program will try to read it into memory. If the file is successfully read into memory without error, you will be prompted to place the destination disk into the drive. When the desired disk is in the drive and the drive door is closed, press RETURN. At this point, the file will be written from memory to the destination disk using the same filename as the original. If a file by that name is already present on the disk, you are given a chance to specify a

Once the copy is made, you will be asked if you want to copy another file. If so, place the desired disk into the drive and press RETURN. If you wish to exit instead, press a key other than RETURN. You may abort the program at any other point by pressing RUN/STOP and RESTORE simultaneously. Unrecognized errors during the copy process also will cause the program to abort with an error message.

new filename.

#### "CARD/?" (CARD PRINT)

UNIVERSAL CENTRONICS
PARALLEL PRINTER
INTERFACE FOR THE VIC-20\*

Now you can use any parallel printer with your VIC-20\*. And you don't have to give up the use of your user port (MODEM), or change to special printer commands, or load any special software driver programs to do it.

- Outputs standard ASCII codes to the printer.
- Plugs in the VIC-20\* printer serial i/o port.
- Understands all standard VIC-20\* print commands.
- No modification to your VIC-20\*
- · No special programs required.
- Includes all necessary cables to hook up a standard printer using centronics parallel input.
- MADE IN THE U.S.A.
  The CARD/9 is a product of CARDCO, Inc.
   \$76.00

#### """COMPU SENSE"

TO ORDER: P.O. BOX 768 WICHITA, KS 67201 (316) 263-1095





(316) 263-1095 Handling charges \$3.00

C O D. (Add \$2.00)
Personal checks allow 3 week delivery
VIC-20\* is a registered trademark of Commodore
Prices subject to change

## DEVELOP-64

## FIVE POWERFUL SOFTWARE DEVELOPMENT TOOLS

Plus The Exciting New Book

#### INSIDE THE COMMODORE 64"

#### THE BOOK

THE TOOLS

A complete clear explanation of machine language, Assembly language, Commodore 64 architecture, graphics, joystick and sound effect programming. Detailed step-by-step guide to the use of the development tools. How to combine BASIC and machine language, make auto-start cartridges, interface with the internal ROM-based programs of BASIC and the Kernal. Sample programs fully explained.

Assembler/Editor/Loader/Decoder/Monitor Full-featured Assembler allows use of labels, comments and arithmetic expressions to create machine language programs. Create, save, modify Assembly language programs with the Editor. Load and link machine language modules with the Loader. Decode machine language back into assembly language for study or input to the Editor. Single-step program execution with the Monitor. Combines Assembler/Editor for maximum ease of use.

ALL FOR \$54.95 PLUS \$2.00 POSTAGE AND HANDLING Add \$5.00 for disk version.

Send check, M.O., VISA/MC (\$2.00 S.C.) or specify C.O.D. (add \$3.00) to:



P.O. Box 207, Cannon Falls, MN 55009

507-263-4821

Commodore 64<sup>th</sup> is a registered TM of Commodore Business Machines Inc.

#### HUNDREDS OF PROGRAMS AVAILABLE FOR THE COMMODORE 64 & VIC 20

Avalon-Hill • HES • Commodore • Creative Software • Epyx • Spinnaker • Nufekop • Sirius Star Tech • UMI • Comm\*Data • Vicville • Victory and Much More

#### ALL PRICES UP TO 30% BELOW RETAIL!

		UUH
	RETAIL	PRICE
HESMON	39.95	29.95
HESWriter	39.95	29.95
Quick Brown Fox (Word Proc	65.00	47.50
Gridrunner	39.95	29.95
Choplifter	44.95	36.50
Spiders Of Mars	49.95	37.50
Hang Man/Hang Math	14.95	11.25

#### ACCESSORIES AVAILABLE ALSO

Monitors • Printers • Expansion Boards Cables • Interfaces

CARDCO Cables • Interiac	es	
Cardboard/6	99.95	77.95
Card ? (Printer Interface)	79.95	62.95
DATA 20		
Video Pak (Expansion Cart.,	199.95	159.95
16K Mem., 40/80 col.,		
includes free word processor)		
16K Memory Cart.	99.95	79.95
Printer Interface	69.95	55.95
Many more products also for the Apple, Atari, CP/M.		

Write or call for FREE CATALOG TO ORDER: CALL 1-714-951-5596 8:00 A.M. - 8:00 P.M. PST Mon. - Sat. or send check or credit card no , signature, & exp. date

CENTURY MICRO PRODUCTS P.O.BOX 2520 Mission Viejo, CA 92690

Visa/Mastercard add 3%. Personal checks allow 2 weeks to clear. CA residents add sales tax. Shipping and handling add \$3.00 (hardware extra). Prices subject to change.

## 24K Golden RAM®

Expansion Chassis

ONLY \$149.00

Programmer's dream—Game player's delight.
 Boosts VIC

memory to 29K!

 4 expansion slots with switches for instant cartridge selection– faster than a disk.

 Accepts any cartridge designed for the VIC 20<sup>®</sup>.

- System Reset Button.
- Plugs directly into your VIC 20<sup>®</sup>.
- 8 memory control switches—easy to configure in 8K banks for custom applications.
- Factory tested—one year limited warranty.



VOICE WORLD 13055 Via Esperia

13055 Via Esperia Del Mar, CA 92014 (619) 481-7390  Start address selection at 2000, 4000, 6000, A000 HEX.

> ROM mode switches for memory write protection and PROM, EPROM emulation.

> > Memory banks hold programs/data

even when deselected.

- Gold-plated connectors/ switch contacts for high reliability.
- Fused to protect your VIC 20.\*\*

#### TO ORDER:

Send check or money order. Add 3.00 shipping and handling. California residents add 6% sales tax. COD DEALER INQUIRIES INVITED

VIC 20 is a registered trademark of Commodore Business Machines, INC.

#### Notes On The Program

I originally intended the workings of this program to be extremely simple and easy to understand. However, I deviated from this goal in an effort to make it more user-friendly. It may not be clear in some places why I did something a certain way. It shouldn't be too hard in most cases to figure out

what is going on.

In the program listing, there are 174 bytes of machine language encoded in DATA statements. This machine code contains three separate routines which are called from BASIC via the USR() function. The first routine reads the file into memory and returns the number of bytes read or an error indication. The second routine writes the file from memory to disk and returns the number of bytes written or an error indication. And finally, the third returns individual characters from the file in memory. This third routine is used for displaying the directory. The primary reason for machine language for these functions is to achieve maximum speed, especially for the file read and write functions.

To help verify that the DATA statements are entered correctly, use the following verification procedure. Enter lines 20 through 50 of the main program followed by all the DATA statements. Then enter the following temporary program lines:

```
100 TL=0:FOR I=0 TO 173

110 TL=TL+PEEK(7936+I)

120 T=INT((I+1)/8)*8-1

130 IF T=I THEN PRINT TL,:TL=0

140 NEXT I:PRINT TL
```

Then run the program. This will add the bytes POKEd for each DATA statement and print these totals on the screen in four columns. You can check the numbers printed by your program with those shown below:

```
547
       287
              1015
                     987
1184
       1589
              1287
                     1145
1263
       1163
              647
                     882
                     1284
1346
       1066
              1174
1590
       1410
              1143
                     583
1110
```

If any of the numbers do not match, you should check the associated DATA statement to find the number which is in error. Once your numbers all match, you can delete lines 100 through 140 and resume entering the main program.

#### **Interfacing A Printer**

I recently attended the Trenton Computer Festival (I was working a booth, actually) where I purchased a printer interface to connect my Commodore 64 to my NEC-8023 printer. The printer interface I bought was the CARD/? Universal Centronics Printer Interface made by Cardco, Inc., in Wichita, Kansas. The main reason for purchasing

this printer interface was that it's one of the less expensive units on the market, plus it was very attractively discounted late Sunday afternoon, just before the show was to close. The normal list price for the CARD/? is \$79.95.

The reason such a device is needed is to convert the serial output that comes from the 64 to the parallel input required by my NEC printer. The difference between serial and parallel is that in serial the binary digits (called bits), which make up binary numbers, are sent sequentially on a single wire, one after the other. In parallel communications, groups of bits are sent together at

once, i.e., in parallel.

The actual interface consists of a small box approximately 5.5 inches by 3 inches by 1 inch with cables coming out opposite ends. The cable going to the printer is about 14 inches long and terminates with a standard Centronics parallel connector. The serial cable to go to the 64 (or 1541 disk drive, if one is present) is about six feet long. There is another cable which connects to the cassette port on the 64 to obtain power for the interface. The hookup procedure described in the CARD/? manual indicated that this power connection might be optional. This would imply that the interface might draw power from the printer. However, I found the power connection to the printer cut, so the power connection to the 64 is required. Apparently, the manual hasn't been updated yet. I would hazard a guess that the connection was cut because plugging it into the printer while it is switched on could damage the printer or the interface. If this is true, it would be unwise to reconnect it, even if your printer is able to power the interface.

When I began reading the manual, I was pleasantly surprised at all the features the interface supports. In checking out the interface, I also discovered that its operation didn't quite match what the manual said. I will describe the operation I observed, since the changes appear to be improvements.

#### **CARD/? Features**

The CARD/? interface supports five different printing modes. The various modes are selected by the third argument in the OPEN command. This argument is most often called the "secondary address." For example, a command to open a channel to the printer would be:

**OPEN 4,4, MODE** 

where MODE is a variable containing a number from 0 to 8. Actually these five modes may be divided into three basic types, normal printing mode, listing mode, and graphics mode. In normal printing mode a small amount of character translation is done. This translation consists of con-

# LEARN TO TYPE OR GET BLOWN TO BITS.



### MasterType™ and the Commodore 64™ make typing a blast.

Now anyone can learn to type and have hours of fun at the same time. With MasterType. We've combined the fast-action of blow 'em up video games with the best instructional program available. You either learn to type or the aliens ZAP your spaceship into oblivion. The results? Highly motivated and enjoyable learning.

#### MasterType earns a ten-gun salute.

MasterType is fast becoming the best selling educational software product designed for use with the Commodore 64 home computer.

It's no wonder, when you consider what InfoWorld magazine had to say:

"MasterType is an excellent instructional typing game. We had fun reviewing it, and we highly recommend it to those who want to learn typing in an unconventional but motivating way."

InfoWorld also went on to rate MasterType as "excellent" in all four of its categories.

#### MasterType teaches your fingers to fly.

Face it. If you're like most people, the most inefficient components on your computer are probably your fingers. But you can change all that with MasterType. In just a few easy lessons your fingers will be doing things you thought them incapable of.

MasterType. With 18 explosive learning levels, You'll either learn to type or get blown to pieces.

\$39.95. On disk only.



Commodore 64 is a trademark of Commodore Electronics Limited.

verting character 15, CHR\$(15), to character 20, CHR\$(20), and vice versa. This is intended to make most other printers better imitate the VIC printer with respect to enlarged printing.

The listing mode is naturally intended for making listings. In this mode, certain character codes are converted to a four-character sequence when printed. These characters are the screen control characters, which might have an entirely different control function if sent to the printer unchanged. There is a unique four-character sequence for each of these special codes, except for the color control codes, which all print "{CC}". The ones which do print uniquely are as follows:

{HM} = HOME
{RV} = REVERSE ON
{CU} = CURSOR UP
{CL} = CURSOR LEFT
{ID} = INSERT OF DELETE
{SC} = SCREEN CLEAR
{RO} = REVERSE OFF

{CD} = CURSOR DOWN
{CR} = CURSOR RIGHT

This table differs from what is given in the manual, which describes a set of conversions that is not as complete. Higher-priced units might be able to convert the color control codes uniquely as well, but you can't have everything and low cost.

The graphics mode is used to send all characters to the printer unchanged. This is necessary because the characters sent to the printer while printing graphics don't represent fully formed characters. These characters instead directly

specify the pattern of dots.

The normal printing mode and the listing mode both allow a selection between uppercase only or upper/lowercase. There is no additional translation involved with the uppercase-only mode, where the upper/lowercase mode converts upper- and lowercase characters as needed to appear correctly on the printer. However, the Commodore graphics characters are not converted, so unless the printer supports Commodore graphics characters, you will see whatever the printer wants to print as that character. Additionally, in the normal printing mode, you may switch from uppercase-only to the upper/lowercase mode by printing a CHR\$(17), and vice versa by printing a CHR\$(145).

The manual also states that the normal printing and listing modes support selection between automatic line feeds or no automatic line feeds. It appears that this feature was sacrificed to allow more conversions in the listing mode. Actually, this is no sacrifice since the auto line feed can be enabled in the 64 by specifying a logical file number greater than 127. (This logical file

number is the first one following the "OPEN".)

The manual that comes with the CARD/?, despite being a little out-of-date, is otherwise good. It contains both reference and tutorial information, and each topic is usually accompanied by an example. There are also a healthy number of appendices, including some examples on using the graphics mode. These examples apply to the Gemini-10 and Epson printers, though they can be adapted to most other printers capable of dot graphics.

At this point, I won't make any comparisons to other printer interfaces, but I would rate the CARD/? as a worthwhile purchase. I'll discuss other printer interfaces in future columns. If there is enough interest in reviewing printers, we can discuss their various merits and uses also. Please drop me a line if you're interested.

Larry Isaacs COMPUTE!'s Gazette P.O. Box 5406 Greensboro, NC 27403

See program listing on page 123. @



@commodor	e
NEW COMMODORE PRODUC	TS
CBM C128-80	
	2990
B Series Software	Call
CBM 1701 Color Monitor	269
CBM 152D Plotter	169
CBM 4023 Printer	399
CBM 1526 Printer	369
SOFTWARE FOR CBM 64	
Word Processing (WordPro 3+)	
M File Database	
(merge with WordPro)	89
Quick Brown Fox	56
Writer's Assistant (easy and flexible)	99
File Assistant (database with merge)	99
Spreadsheet Assistant	99
Pers. Finance Assist. (great reports)	45
Busicalc (Spreadsheet)	55
Coco II (build your own games easily)	45
Calc Result.	125
General Ledger, A/R, Inv.,	125
PR/AP (with check writing) et	120
CBM EasyFinance	
	50
CBM EasyScript	80
CBM EasyFile	80
Data Manager	70
Stock (investment analysis)	80
Pet Emulator	30
Sprite-Master	29
Assembler Package (cassette or disk,	
campiled, includes editor, loader,	
disassembler)	39
Spacebelt	20
Retroball	34
ZWARK	• 25
Hesmon	27
INTERFACES & ACCESSORI	ES
80 Column Expander	\$159
VIC 1600 Modem	95
VIC 1650 (auto answer, auto dial)	150
VIC 1525 Graphic Printer	329
VIC 1530 Datasette Recorder	65
VIC 1541 Disk Drive	329
VIC Switch (connect 8 64's or Vics	
to printer,dd)	149
PET-IEEE coble	33
IEEE-IEEE cable (2m)	43
Parollel Interface (Epson, Okidata,	,,,
IDS, NEC)	70
RS-232 Printer Interface (Okidata,	,,,
Diablo, etc.)	60
Programmers Reference Guide	18
Verbatim Diskettes (10 per box)	26
A a same a fine has nowless the	

Victree (Programmers Utility) 70
Numeric Keypad 65
VIC PRODUCTS & ACCESSORIES
8K RAM Memory Expansion Cartridge \$ 40
16K RAM 70
24K RAM 105
VIC 3 Slot Expander
VIC 6 Slot Expander 70
RS-232 Printer Interface 65
Cassette Interface
Gorf (64 also)
Omega Race
Arcade Joystick - Heavy duty w/2 firing
buttons! Great for the VIC or 64 25
Gothmogs Lair
Road Toad
MONITORS - GREAT
RESOLUTION (64 OR VIC)
Amdek Color Plus \$ 299
Amdek II or III call
Panasonic CT160 279
Comrex 6500 - 13" Color 299
Transfar 20 (High Resolution
Green Phosphor)
Video/Audio Cable
PRINTERS - LETTER QUALITY
CBM 6400, 40 cps
Diablo 620, 25 cps 949
ComRiter, 17 cps 819
Transfar 130, 16 cps (auto load,
wp features!)
NEC 7700 series 2350
NEC 3500 series 1600
PRINTERS - DOT MATRIX
CBM 8023, 150 cps/graphics \$ 589
Epson FX Printer, 160 cps 549
Epson MX-80FT 459
Epson MX-80 w/Graffrax
CBM Graphics for Epson 65
Okidata 82A, 120 cps (serial
and parallel) 429
NEC 8023A (parallel) 429
Okidata 92 559
Star Gemini, 10
Star Gemini, 15, 499
COMMODORE BUSINESS
SERIES
SuperPet (5 languages,
2 processors)
CBM 8032 Computer, 80 Column 625
CBM Memory Expansion, 64K 259
CBM 8050, 1 mg. Dual Drive 1259

INDAIL	
	-
CBM D9090, 7.5 mg. Hard Disk 22	50
CBM 2031, 170K Single Drive (New) 3	95
	20
BUSINESS SOFTWARE	
77-7-1-1-1-1-1-1-1-1-1-1-1-1-1-1-1-1-1-	09
Principle of the Control of the Cont	19
Administrator 4	89
VisiCalc (expanded) 1	99
BPI A/R, G/L, Job Cost, Inventory,	
Payrollea.3	25
MasterCard, Visa,	
Money Order, Bank Check	
COD (add \$5) accepted.	•
Add 3% surcharge for credit cards.	
In stock items shipped within 48 hours.	
F.O.B. Dallas, Texas	
All products shipped with manufacturer's	
warranty.	
and the same of th	
Prices are subject to change without notice	9.
TO ORDER	
CALL TOLL FREE	
800-527-4893	
800-442-1048	
(Within Texas)	
Business Hours	
Mon Fri. 8 to 6, Sat. 10-2	
Write for free catalog.	

#### **GAME OF THE MONTH**

Adventu-Writer (make your own adventure games) Join the Adventu-Writer Club ......\$ 49

#### PRODUCT OF THE MONTH

INTERPOD (intelligent IEEE RS232, serial interface for VIC or C64).....\$ 179



#### SJB DISTRIBUTORS INC.

10520 Plano Road, Suite 206 Dallas, Texas 75238 (214) 343-1328

#### **POWER BASIC**

## 64 Searcher

David W. Martin

This month's installment of "Power BASIC" – a continuing series of short machine language routines to enhance your computer's capabilities – is a search utility for Commodore 64 programmers. It was adapted from a similar program for the VIC-20 published in the February 1983 issue of COMPUTE!, the Gazette's companion magazine.

Many programmers, when working on a long program, often get lost in their own code. That is, they decide they want to change a certain statement, but they have trouble finding it among the scores or hundreds of other statements. Or perhaps they need to find every occurrence of a certain variable, or a certain number, or a word in PRINT statements or lines of DATA. It's easy to suffer bloodshot eyes when poring laboriously over a program in search of a single statement or character.

That's where "64 Searcher" comes in handy. Let the computer do the tedious work. A short utility program written in machine language can search a BASIC program from top to bottom much faster and easier than human eyes can.

You don't need to know machine language to use 64 Searcher. It's in the form of a BASIC loader which loads the machine language into memory for you. 64 Searcher then waits in an area of normally unused memory (starting at location 49152, or \$C000 hexadecimal) until you call for it.

#### **Using 64 Searcher**

Enter the program carefully and save it on tape or

disk before running it for the first time. The machine language is encoded in the DATA statements, and one typing error may well cause your computer to "lock up" (stop responding). If this happens, you'll have to clear the computer by switching it off and on, which also clears the memory. If you've saved the program, you can then load it and begin hunting for the typing mistake.

Now, load in the BASIC program you want to search (remember, 64 Searcher is still present in protected memory). To use 64 Searcher, type a dummy BASIC line 0, followed by a colon, followed by whatever you want to find. For instance, let's say you want to delete all REM statements from a program to save memory. You want to find every occurrence of REM. You would type:

#### 0: REM

Press RETURN. Now, type SYS 49152. Press RETURN. In a few moments, 64 Searcher will list all line numbers where REM appears in your BASIC program.

To find all occurrences of a certain variable, such as X\$, you would follow the same procedure:

0: X\$ [press RETURN] SYS 49152 [and press RETURN]

You can use 64 Searcher to find any character or string of characters in your programs. The only limitation is that the SYS command must be executed in *immediate mode*; that is, it cannot be used within a program.

If you do much programming, you should find 64 Searcher a welcome addition to your tool-box of utilities.

See program listing on page 123.

#### Quality Software For Commodore® Computers

Commodore" Pet 4064" C-128"



Space Trader

In the distant Galaxy of Omeda the space merchant union holds the power. In their mighty ships, they reap the rewards of interstellar trade. As a new member of the union. You must ply your trade and arnass a fortune to finance your search for the lost planet Alantia, which when found will bring untold weath to the first union member to land there. First class adventure for hours

VIC version 1 to 4 players

64 version 1 to 6 players

VIC-20 w/16K Exp. Commodore 64

cassette - \$39.95

cassette - \$39.95, disk - \$42.95

This and other great games and programs are available from DES-SOFT, home of BONZO, HOPPER, LASER COMMAND and many other programs for Commodore Computers.

> See your LOCAL DEALER for our Programs Software Distribution Available-

**Authors Wanted** 

Dealers invited

DES - Data Equipment Supply Corp. 4.0

(213) 923-9361

8315 Firestone Blvd.

Downey, CA 90241

(714) 778-5455

Vic-20, Commodore 64, Pet 4064, C-128, B-700 are trademarks of Commodore

#### CARD "?" CARD/PRINT \$76.00

Universal Centronics Parallel Printer Interface for the VIC-20\* or CBM-64. Use any parallel printer with your VIC-20\* or CBM-64.

#### CARDBOARD 3 \$35.95

Economy expansion interface for the VIC-20\*

#### CARDBOARD 6 \$87.50

An expansion interface for the VIC-20\*. Allows expansion to 40 K or accepts up to six games. May be daisy chained for more versatility.

#### CARDETTE \$30.95

Use any standard cassette player/re-corder with your VIC-20\* or CBM-64

#### LIGHT PEN \$29.95

A light pen with programs to use with your VIC-20\* or CBM-64

#### ""·"CDZDPU SENSE":"

TO ORDER P.O. BOX 768 WICHITA, KS 67201 (316) 263-1095





Handling charges \$3.00 C.O.D. (Add \$2.00) Personal checks allow 3 week delivery VIC-20\* is a registered trademark of Commodore Prices subject to change

#### PROGRESSIVE PERIPHERAL

#### THE AUTO CLOCK™

#### A TRUE MULTI-FUNCTION CARD.

- Switch your VIC-20/64 or other AC devices on and off under software control
- · 256 year clock/calendar
- 2K CMOS battery backed up RAM.
- Menu driven software
- Plugs into the buss expansion slot
- Cartridge style case.
- 19 user accessible subroutines
- 20 page illustrated manual with detailed

ning examples. AUTO CLOCK ...... \$129.95

#### Gothmog's Lair

- State of the art Pro-Adventure Series for the
- Realistic sound effects and animated color graphics
- · Over eighty areas, 70 objects, and 40 commands.
- A "real-time" adventure with a user-friendly help feature, updated constantly
- · Comprehensive, illustrated manual with a fold-out map
- Your success in Gothmog's Lair will depend on your skill and resourcefulness. NOT on pure luck. · Prepare for the most challenging adventure
- you will ever undertake as you enter

GOTHMOG'S LAIR ... cassette version — \$39.95 diskette version — \$39.95

#### DEALER INQUIRIES INVITED ORDER FROM:

PROGRESSIVE PERIPHERALS & SOFTWARE

6340 West Mississippi Avenue Lakewood, Colorado 80226 (303) 778-1312



#### CARDRAM 16

16 K Memory Expansion Cartridge for the VIC-20® Personal Computer

- Provides the equivalent of two 8K RAM cartridges.
- Each 8K is individually switch selectable by block.
- Opening in case to provide easy switch access.
- Uses 8 low power CMOS 2K x 8 static RAM chips.
- High quality glass/epoxy circuit board.
- Gold plated contacts.
- Individually tested.
- Made in the U.S.A.

\$50.50

"""COMPU SENSE"."

TO ORDER: P.O. BOX 768 WICHITA, KS 67201 (316) 263-1095





Handling charges \$3.00 C.O.D (Add \$2.00) Personal checks allow 3 week delivery VIC-20\* is a registered trademark of Commodore Prices subject to change

## HINTS&TIPS

## **Better** Commodore Input

Mark Walsh

If you've discovered a clever time-saving technique, or a brief but effective programming shortcut, send it in to "Hints & Tips," c/o COMPUTE!'s Gazette for Commodore. If we use it, we'll pay you \$35.

I have read several articles recently about improving the INPUT feature in Commodore BASIC. One of the main points brought up in these articles was that the BASIC INPUT statement always prompts the user with a question mark. This can be confusing, especially when the prompt or instruction to the user is not a question. I have come across a method of inputting data without the question mark in the prompt.

This technique involves tricking the computer into thinking that it is receiving data from a peripheral. This uses methods similar to reading data from a disk drive or a cassette recorder.

The first step is to OPEN a file and provide the INPUT from there. This is done as follows:

#### 10 OPEN 1.0

This tells the computer that file number 1 will be communicating with the keyboard. The computer knows this because the device number of the keyboard is 0.

Now if you wish to INPUT something from the keyboard, but don't want the question mark to be displayed, simply use the INPUT# command. The INPUT# command is used to request input from an opened file, in this case the keyboard. The format for this procedure is demonstrated in the following example:

10 OPEN 1,0: REM SET COMPUTER TO READ DATA FROM KEYBOARD 20 PRINT "INPUT YOUR NAME HERE:";: INPUT#1,

This will print the following on the screen and wait for a response:

#### INPUT YOUR NAME HERE:

One drawback to this type of INPUT is that the computer does not PRINT a carriage return after you input your data. This can be overcome by adding an extra PRINT statement after the INPUT# command.

Here is a short sample program to show you how to use this INPUT method:

10 OPEN 1,0 20 PRINT" ENTER YOUR FIRST NAME:";:INPUT# 1,N1S:PRINT

30 PRINT" ENTER YOUR LAST NAME: ";:INPUT#1 , N2S: PRINT

40 PRINT" YOUR NAME IS "N1\$" "N2\$

50 CLOSE1

60 END

Notice that we use the CLOSE 1 statement at the end of the program. This CLOSEs the file that we used to INPUT the data.

Using this INPUT method allows us to input data into the computer without the question mark showing up on the screen. This method will come in handy when you want neat, professionallooking programs that won't confuse the user with a question mark when there is no question.

#### CARDETTE LETS YOU **USE ANY** CASSETTE PLAYER/RECORDER WITH YOUR VIC-20®

With the new CARDETTE from Cardco, Inc. you can interface with any standard cassette player/recorder to save programs and load them with ease into yur VIC-20\*

No longer are you restricted to using only the VIC Datasette. Just add a CARDETTE and you can use the tape unit of YOUR choice.

The CARDETTE comes with all necessary cables and wires to complete the hook-up. Nothing else to buy. All you need is YOUR tape player/recorder and your tapes.

Price: Just \$30.95

#### """COMPU SENSE":"

P.O. BOX 768 WICHITA, KS 67201 (316) 263-1095





Handling charges \$3.00 C O.D. (Add \$2.00) Personal checks allow 3 week delivery

VIC-20\* is a registered trademark of Commodore Prices subject to change

#### **(**kcommodore

VIC - 20

\$79



MEMORY EXPANSION

COM004 CALL

8KRAM

\$39

0	Z	B	A	M

\$59

VIC 1541 DISC DRIVE	\$329.00
VIC 1525 GRAPHIC PRINTER	\$324.00
VIC 1211 SUPER EXPANDER	\$53.00
VIC1112 IEEE-488 INTERFACE	\$84.00
VIC MOTHERBOARD	\$95.00

VIC 1011 RS232C TERMINAL INTERFACE	\$42.00
VIC 1530 DATASSETTE	\$64.95
TMS4016 2kx8 STATIC RAM (or equivalent) minimum purchase of 4	each \$3.95
EXPAND-O-RAM (MICROWAVE)	\$89.95 \$99.00

#### \* ★ \* PACKAGE DEAL \* ★ ★ VIC 1541 DISC DRIVE + VIC 1525 GRAPHIC PRINTER . . . . . \$639.00

#### SOFTWARE FOR THE VIC-20

WORD PROCESSING -\$23.00 ADVANCED WORD PROCESSING \$32,00 MAILING LISTS \$20.00

#### SOFTWARE FOR THE COM-64 WORD PROCESSING . \$38.00 MAILING LISTS \$20.00

Call for other software Items. MICROWARE, TOTL, H.E.S., UNITED MICRO, EPYX and CREATIVE SOFTWARE can be purchased from us for up to a 25% discount.

★★★ All programs for the VIC-20 require at least 8k of memory expansion unless specified.★★★
Please specificiskette or Tape.

#### VIC SOFTWARE

Avenger\$23	Cosmic Jail Break\$23
Superslot \$23	Clowns\$23
Super Alien\$23	Garden Wars\$23
Jupiter Lander\$23	Sea Wolf\$23
Draw Poker\$23	Adventure Lord\$29
Midnight Drive\$23	Pirates Cove\$29
Radar Rat Race\$23	Mission Impossible \$25
Raid on Fort Knox\$23	
Sargon II Chess\$29	The Count\$29
Super Smash\$23	Voodoo Castle\$25
Cosmic Counches	The Sky is Falling\$23
Cosmic Cruncher\$23	Mole Attack\$23
Gorf\$29	Bingo Speed Math \$23
Omega Race\$29	Home Baby Sitter\$23
Money Wars \$23	Visible Solar System\$23
Menagarie\$23	Personal Finance\$23

#### **HES SOFTWARE**

VIC Forth (R)	\$45
HES Mon (R)	223
Turtle Graphics (R)	\$29
HES Writer (R)	\$29
Aggressor (R)	\$29
Shamus (R)	\$29
Protector (R)	633
Synthesound (R)	845
Skier (C)	. 913
Maze of mikor (C)	. \$15
Tank Wars (C)	. \$15
Victrek (C)	. \$15
Pinball (C)	. \$13
Simon (C)	\$13
Fuel Pirates 89	\$13
Pak Bomber (C)	. \$13
Laser Blitz (C)	. \$15
Tank Trap (C)	. \$15
Concentration (C)	\$13

#### UNITED MICROWARE

Spider	s of Mars (R)	\$34
Meteor	Run (R)	\$34
Amok	(C)	\$17
Alien E	Sitz (C)	\$17
Sky Ma	ath (C)	\$12
Space	Division (C)	\$12
Super	Hang Man (C)	614
The Ai	ien (C)	847
3-D M	ze (C)	917
Kanmin	Vomillana (C)	
Sub CI	Kamikaze (C).	\$17
Amely (	nase (C)	\$17
AITIOK (	(R)	\$27
Henais	sance (R)	\$34
Alien B	litz (R)	\$27
Cloud I	Burst (R)	\$27
Satellite	es (R)	\$34
Outwor	1d (R)	\$34
		The state of the s

NAME STREET CITY\_

STATE.

PHONE

Personal checks accepted (Allow 3 weeks extra)

ZIP\_

#### U.S. TECHNOLOGIES

ORDER FORM (Circle Above Items)





CHECK ONE: USA MASTERCARD Check Enclosed C.O.D.

Credit Card #\_

Expiration Date.
Credit Cards add 3%. Add 3% Shipping Charge. COD's add \$1.50 plus 20% Deposit. Required CA Res. 6½ Tax.

#### U.S. TECHNOLOG

1625 W. OLYMPIC SUITE 800 . LOS ANGELES, CA 90015

(213) 383-8127 (Information & Orders) CREDIT CARD ORDERS ONLY-CALL TOLL FREE 24 HRS.

1-800-824-7888 states \* 1-800-824-7919 Alaska & Hawaii ★ Ask for #649

## **Using The Function Keys:**

## A BASIC Tutorial

Charles Brannan, Program Editor

Perhaps you've pressed those function keys to the right of the keyboard and were dismayed to find they did nothing. Don't worry, they work fine; they just need a program to "come alive." With this tutorial, you'll find it's easy to write your own programs using function keys.

One day, somebody had a good idea. There were dozens of programs: word processors, spreadsheets, data bases, and they all required you to press certain keys to perform the various functions. For example, a word processor would save your text to disk with CTRL-S (meaning to hold down a special ConTRoL key while you press S). The arrow keys that move the cursor were among the first "function keys"; they replaced various CTRL-keys that did the same thing.

#### Mystery Keys

So someone added a number of mysterious keys to a computer keyboard. Dedicated (used only for one task) word processors have special labelled keys to cut, paste, copy, edit, etc. Since computers are general-purpose, the keys had to be unlabelled so every application could do something different with the keys. The idea caught on. These days, function keys are the rage. You can hardly buy a computer without them.

Special, set-aside, unlabelled function keys are defined by whatever program is currently running. Frequently, programmers assign powerful functions to the keys. This gives the user a feeling of power – pressing one key unleashes

raw computing power. Of course, it's a gimmick of sorts; it would be just as easy to assign the function to the normally unused CTRL keys (and link them in an easy-to-remember fashion, such as CTRL-Q for Quit, CTRL-E to Erase, etc.). There is undeniable convenience, however, in having your own special "programmable" keys.

#### The Sad Truth

Fundamentally, the function keys are no different from any other key on the keyboard, so it is as unrealistic to assume they'll always do something as it is to think that pressing the fire button on the joystick will always fire a shot. If you've used the joystick, you know that it tells you only which way the player is pushing (north, south, east, west, or diagonal) and whether the fire button is pressed or not. Period. You have to write (or buy) special programs that move the spaceship based on the position of the joystick.

The function keys on the VIC-20 and Commodore 64 are the same. When you run commercial software, the keys do everything from changing border colors to shifting the screen, selecting difficulty, restarting a game, etc. If you buy the Super Expansion Cartridge, the keys will type out certain BASIC commands for you. You can do the same thing with a program in this issue for the Commodore 64. The November 1982 issue of **COMPUTE!** has a similar article for the VIC ("Programming VIC's Function Keys"), and you'll see more such ready-to-use applications in these pages in upcoming issues. But the real power comes when you understand how to use them in your own programs.

# HOW 11,64" STCP - 300/1200 Baud

Standard Terminal Communications Package

\*PFO\* 100 OOA CP<D1>02 BELL = 12:30:00 10 14:36

Don't settle for non-standard Communications Protocol! Access Micro Net, Source, Bulletin Boards, Local Main-



- Complete Package Includes RS232 Inter-face Board and software (does not include
- Communicates in Industry Standard ASCII Upload/Download to/from Disk
- Automatic File Translation
   Can be controlled from keyboard or user supplied basic or machine language program

Specify 3.0 or 4.0 ROMS or 8032 Commodore Computer 4040 or 8050 or PEDISK II Disk or CBM64 on 1541.

Price: \$129.95

#### ATARI AND PET EPROM PROGRAMMER

Programs 2716 and 2532 EPROMs. Includes hardware and software, PET = \$75.00 -ATARI (includes sophisticated machine language monitor) = \$119.95



Prowriter Printer - Excellent dot matrix print Parallel = \$489.00 Serial = \$600.00 | IEEE = \$589.00

#### VIC RABBIT CARTRIDGE AND CBM 64 RABBIT CARTRIDGE **NEW FEATURE!**



DATA FILESI "High Speed Cassette Load and Save!" \$39.95

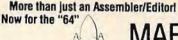
(includes cartridge and manual) for VIC

Don't waste your Life away waiting to LOAD and SAVE programs on Cassette Deck. Load or Save 8K in approximately 30 seconds!

Try it—your Un-Rabbitized VIC or 64 takes almost 3 minutes. It's not only fast but VERY RELIABLE

Almost as fast as 1541 Disk Drive! Don't be fool-- Why buy the disk when you can get the Rabbit for much, much less!

Allows one to APPEND Basic Programs! Easy to install — just plugs in. Expansion Connector on rear of the VIC Rabbit. Works with or without Expansion Memory. Works with VIC or 64 Cassette Deck 12 Commands provide other neat features. Fast Data Files - two data file modes. Also Available for 2001, 4001, and 8032.





It's a

PET APPLE ATARI \$169:95 New Price \$99.95

0

Blast off with the software used on the space shuttle project!

- Designed to improve Programmer Productivity.
- Similar syntax and commands No need to relearn peculiar syntax as commands when you go from PET to APPLE to ATARI.
- Coresident Assembler/Editor No need to load the Editor then the Assembler then the Editor, etc. Also includes Word Processor, Relocating Loader. and much m
- Options: EPROM Programmer, unimplemented
- . STILL NOT CONVINCED: Send for free spec she



Avalon Hill

TRAP 65 TRAP 65 is a hardware device that plugs into your 6502's socket. Prevents execution of unimplemented opcodes and provides capability to extend the ines' instruction set For PET/APPLE/SYM.
Reduced from \$149 95 to \$69 95

DC Hayes Smart Modem = \$235 00 DC Hayes Micro Modem II = \$289 00 Rana Disk Drive - 375 4 Drive Controller - 114

5% INCH SOFT SECTORED DISKETTES

Highest quality. We use them on our PETs, APPLEs, ATARIs, and other computers. \$22,50/10 or \$44,50/20

EPROMS 2716 = \$4.50 2532 = \$7.50

Over 40 Commodore Programs by Baker (on 4040) = \$25.00



3239 Linda Dr. Winston-Salem, N.C. 27106 (919) 924-2889 (919) 748-8446 Send for free catalog!



# ACCOLADE COMPUTER PRODUCTS

B1 Nuclear Bomber. . . . . . \$12.00

Midway Campaign ..... \$12.00

<del>2000000000000000000000000000000000</del>

#### HARDWARE

#### SOFTWARE (COMMODORE 64)

Commodore 64 \$419.95	
1525-E Printer \$329.95	
1515 Disk Drive \$329.95	
BMC Color Monitor \$349.95	
Star Micronics	
Parallel Interface \$69.95	
Gemini 10 \$329.95	
Gemini 15 \$536.95	
24K Golden Ram \$149.24	
Vic Rabbit \$39.95	
Wico Joystick \$22.50	
Wico Joystick "Red Ball" \$25.00	
HES Sound Box \$12.50	
BOOKS	
200110	

#### Commodore Reference Guide \$19.50 VIC Reference Guide ......\$16.50 1st Book of VIC ......\$9.50 2nd Book of VIC . . . . . . . . . \$12.95 1st Book of Commodore 64 \$12.95 Tricks for VICS......\$9.95

#### North Atlantic ..... \$12.00 Nuke ..... \$12.00 Planet Miners . . . . . . . . . \$12.00 Andromeda Conquest ..... \$13.50 **Broderbund Software** Choplifter .....\$26.95 David's Midnight Magic . . . \$33.95

Sea Fox	\$29.95
Serpentine	
HES	
HESMON 64	\$29.95
HES Writer 64	\$33.95

Quick Brown Fox...... \$59.95 NO REFUNDS ON OPENED SOFTWARE

Sierra on Line

Frogger (disk) . . . . . . . . . \$29.95 Blade of Blackpoole ...... \$29.95

Spinnaker

In Search of the Most Amazing Thing (disk) \$29.95

Synapse

Ft. Apocalypse ..... \$26.95 Survivor ..... \$26.95 Pharoh's Curse ..... \$26.95

UMI

Renaissance ..... \$29.95

#### ACCOLADE COMPUTER PRODUCTS

4858 Coronado Avenue San Diego, CA 92107 (619) 223-8599

#### Dealer inquiries invited

California residents add 6% Sales Tax Add \$3.00 for shipping and handling (except hardware, add 3% of price C O D Charge \$1.50 — C.O.D 's, Cashiers Checks or Money Orders only We accept Money Orders, Cashiers Checks, personal checks must take 2 weeks to clear

Foreign orders paid in U.S. funds, add \$5.00 for shipping and handling (or 5% of hardware price)

#### **GETting To The Point**

The primary BASIC command used to read the keyboard is GET. When you type GET followed by a variable name (GET A\$ or GET XZ), the computer looks at the keyboard and puts whatever key is being pressed into the variable. But it looks only once, and if you didn't press a key, the computer merrily goes on to something else. GET will not wait for a key to be pressed. This is a good feature; but if you do want to wait for a key, you would do something like:

10 GET A\$
20 IF A\$="" THEN 10
Or
10 GET N
20 IF N=0 THEN 10

The phrase: IF A\$="" means: if A-string equals the null string (nothing is between the quotes; it's just two quotes in a row), then go back to line 10. So as long as no key is pressed, line 20 will keep sending the computer back to line 10 to check again. The second example is waiting for you to press a number key from 1-9 (it uses 0 to mean no key pressed, so pressing 0 won't make it stop waiting). This type of GET command used with a numeric variable (instead of a string) is dangerous, though. If the user presses any other key, the program will crash (stop running and return to BASIC) with a ?SYNTAX ERROR message. It's just as easy to convert a string into a number with the VAL command, so the second statement could be rephrased:

10 GET N\$
20 IF N\$="" THEN 10
30 N=VAL(N\$)

It's easy to improve; if you wanted to accept only numbers above, you could change line 20 to: 20 IF NS<"0" OR NS>"9" THEN 10

which means: if N-string has an ASCII value (a code used in your computer to order characters – A, which has an ASCII value of 65 is "less than" Z, which has an ASCII code of 90) less than that of "0" or greater than that of the character "9" then loop back to line 10.

Incidentally, the ASCII code for the null string (quote-quote) is zero, which is less than 48, the code for "0", so the loop will also wait for a key. If you're curious about ASCII, check out the BASIC commands ASC and CHR\$ in your manual. You can also find a table of the ASCII codes and their character equivalents in your user's guide.

#### Strictly Logical?

So if you just want to accept a yes or no answer (Y for yes, N for No), then this will work just fine:

10 GET A\$:IF A\$<>"Y" AND A\$<>"N" THEN 10

Computer logic with IF/THEN, AND, OR, and NOT can get a bit tricky, so let me explain this line.

The computer will GET a key and put it into A\$. Remember that the user may not have pressed the key yet, so A\$ could be any key, or it could be the null string (""). In the latter case, the null string is not equal to "Y" and it is not equal to "N", so it will loop back to 10. If you pressed "X", it will also loop. But if you pressed "Y", A\$ would be equal to "Y" (meaning A\$\(\circ\)"" is false) but it would not equal "N" (A\$\(\circ\)"N" is true). Since both conditions are not true, AND fails, and the program continues. A common mistake would be:

10 GET AS: IF AS <> "Y" OR AS <> "N" THEN 10

This would loop back to line 10 no matter what key was pressed. If either A\$ did not equal "Y" or A\$ did not equal "N", then the computer would loop. The only way for the test to fail would be for A\$ to be "not equal" to "Y" and "not equal" to "N"; in other words, it would have to be both equal to "Y" and equal to "N". I told you it was tricky! By the way, another common mistake is something like:

10 GET AS: IF AS<> "Y" AND <> "N" THEN 10

This will give you a ?SYNTAX ERROR, but it seems to read all right in English. It's just that the computer requires you to repeat the variable for each  $\langle \cdot \rangle$ , = , etc.

If you've tried some of the examples, you'll find that GET only changes the value of the variable. It does not print the key on the screen. This is also handy; you don't want a bunch of keys printed out just to move your spaceship using the keyboard. To make a simple "video typewriter," try this (remember the semicolon on line 20):

10 GET X\$:IF X\$="" THEN 10 20 PRINT X\$;:GOTO 10

#### **On To Great Frontiers**

We're nearly ready to use the function keys. Try this: press the quote (SHIFT-2) and then press the function keys (SHIFT to get the even-numbered keys). What magic is this? Each key now seems to print some cryptic symbol! The computer can read the function keys just like any other key, but PRINTing them won't display anything unless you are in quote mode (where you can program cursor controls into PRINT statements). But you can take advantage of the symbols to easily interpret the function keys. You use GET to read them, of course. Try this program:

```
10 GET F$:IF F$="" THEN 10
20 IF F$="{F1}" THEN PRINT"FUNCTION ONE"
30 IF F$="{F2}" THEN PRINT"FUNCTION TWO"
40 IF F$="{F3}" THEN PRINT"FUNCTION THRE
E"
50 IF F$="{F4}" THEN PRINT"FUNCTION FOUR
```

60 IF F\$="{F5}" THEN PRINT"OOO! FUNCTION FIVE!"

70 IF F\$="{F6}" THEN PRINT"FUNCTION SIX
80 IF F\$="{F7}" THEN PRINT"FUNCTION SEVE
N"
90 IF F\$="{F8}" THEN PRINT"FUNCTION EIGH
T"

The {F1}, {F2}, etc., means for you to press the appropriate function key inside the quotes. You'll get the aforementioned symbols. Line 70 (printed on the 1525e printer) would look like:

70 IF F\$="≥" THEN PRINT "FUNCTION SIX"

Line 60 is just to remind you that every program has a spark of spontaneity. What will you do with the function keys? It's really up to you. For example, to restart a game, you might do something like this:

530 PRINT"PRESS F1 TO PLAY AGAIN" 540 GET A\$:IF A\$<>"{f1}" THEN 540

You could also organize a bunch of subroutines, one for each key, that does something associated with the key (maybe eight sound effects):

10 GET RQ\$:IF RQ\$="" THEN 10 20 IF RQ\$="[f1]" THEN GOSUB 500

90 IF RQ\$="[f8]" THEN GOSUB 1000

Each function key also has a corresponding ASCII number. Try this program. It prints out the ASCII (ordered) value for any key pressed:

10 GET A\$: IF A\$="" THEN 10

20 PRINT CHR\$(34);A\$,VAL(A\$) 30 GOTO 10

The CHR\$(34) puts the computer in quote mode so that if you press CLR/HOME or something, you'll see the symbol for it instead of the screen clearing.

Here is a summary of the ASCII values for the function keys:

f1: 133 f2: 137 f3: 134 f4: 138 f5: 135 f6: 139 f7: 136 f8: 140


They're in order from f1-f7, and f2-f8, separately. So you could use a statement like this to check for f6:

342 IF F\$=CHR\$(139) THEN PRINT "Function Six"

659 IF ASC(F\$)=139 THEN GOSUB 4153 See how CHR\$ and ASC work?

#### You Take It From Here

Now that you've got the word on function keys, you can start making your programs "user friendly" too. And you can share a double feeling of power: not only does pressing one key raise your garage door, put out the cat, and make coffee in the morning, but you also know that you're the one that made it do it.



# A Beginner's Guide To Typing In Programs

#### What Is A Program?

A computer cannot perform any task by itself. Like a car without gas, a computer has potential, but without a program, it isn't going anywhere. Most of the programs published in COMPUTE!'s Gazette for Commodore are written in a computer language called BASIC. BASIC is easy to learn and is built into all VIC-20s and Commodore 64s.

#### **BASIC Programs**

Each month, COMPUTE!'s Gazette for Commodore publishes programs for both the VIC and 64. To start out, type in only programs written for your machine, e.g., "VIC Version" if you have a VIC-20. Later, when you gain experience with your computer's BASIC, you can try typing in and converting certain programs from another computer to yours.

Computers can be picky. Unlike the English language, which is full of ambiguities, BASIC usually has only one "right way" of stating something. Every letter, character, or number is significant. A common mistake is substituting a letter such as "O" for the numeral "O", a lowercase "I" for the numeral "1", or an uppercase "B" for the numeral "8". Also, you must enter all punctuation such as colons and commas just as they appear in the magazine. Spacing can be important. To be safe, type in the listings exactly as they appear.

#### **Brackets And Special Characters**

The exception to this typing rule is when you see the curved bracket, such as "{DOWN}". Anything within a set of brackets is a special character or characters that cannot easily be listed on a printer. When you come across such a special statement, refer to "How To Type In COMPUTE!'s Gazette Programs."

#### About DATA Statements

Some programs contain a section or sections of DATA statements. These lines provide information needed by the program. Some DATA statements contain actual programs (called machine language); others contain graphics codes. These lines are especially sensitive to errors.

If a single number in any one DATA statement is mistyped, your machine could "lock up," or "crash." The keyboard and STOP key may seem "dead," and the screen may go blank. Don't panic – no damage is done. To regain control, you have

to turn off your computer, then turn it back on. This will erase whatever program was in memory, so always SAVE a copy of your program before you RUN it. If your computer crashes, you can LOAD the program and look for your mistake.

Sometimes a mistyped DATA statement will cause an error message when the program is RUN. The error message may refer to the program line that READs the data. The error is still in the DATA statements, though.

#### **Get To Know Your Machine**

You should familiarize yourself with your computer before attempting to type in a program. Learn the statements you use to store and retrieve programs from tape or disk. You'll want to save a copy of your program, so that you won't have to type it in every time you want to use it. Learn to use your machine's editing functions. How do you change a line if you made a mistake? You can always retype the line, but you at least need to know how to backspace. Do you know how to enter inverse video, lowercase, and control characters? It's all explained in your computer's manuals.

#### **A Quick Review**

- Type in the program a line at a time, in order.
   Press RETURN at the end of each line. Use backspace or the back arrow to correct mistakes.
- Check the line you've typed against the line in the magazine. You can check the entire program again if you get an error when you RUN the program.
- 3) Make sure you've entered statements in brackets as the appropriate control key (see "How To Type COMPUTE!'s Gazette Programs" elsewhere in the magazine.)

We regret that we are not able to respond to individual inquiries about programs, products, or services appearing in COMPUTE!'s Gazette for Commodore due to increasing publication activity. On those infrequent occasions when a published program contains a typo, the correction will appear in the magazine, usually within eight weeks. If you have specific questions about items or programs which you've seen in COMPUTE!'s Gazette for Commodore, please send them to Gazette Feedback, P.O. Box 5406, Greensboro, NC 27403.

# How To Type In COMPUTE!'s Gazette Programs

Many of the programs which are listed in COM-PUTE!'s Gazette contain special control characters (cursor control, color keys, inverse video, etc.). To make it easy to know exactly what to type when entering one of these programs into your computer, we have established the following listing conventions.

Generally, any VIC-20 or Commodore 64 program listings will contain bracketed words which spell out any special characters: {DOWN} would mean to press the cursor down key. {5 SPACES} would mean to press the space bar five times.

To indicate that a key should be *shifted* (hold down the SHIFT key while pressing the other key), the key would be underlined in our listings. For example, § would mean to type the S key while holding the shift key. This would appear on your screen as a "heart" symbol. If you find an underlined key enclosed in braces (e.g., {10 N }), you should type the key as many times as indicated (in our example, you would enter ten shifted N's).

If a key is enclosed in special brackets, [\*\*], you should hold down the Commodore key while pressing the key inside the special brackets. (The Commodore key is the key in the lower left corner of the keyboard.) Again, if the key is preceded by a number, you should press the key as many times as necessary.

Rarely, you'll see a solitary letter of the alphabet enclosed in braces. These characters can be entered on the Commodore 64 by holding down the CTRL key while typing the letter in the braces. For example, {A} would indicate that you should press CTRL-A. You should never have to enter such a character on the VIC-20, but if you do, you would have to leave the quote mode (press RE-TURN and cursor back up to the position where the control character should go), press CTRL-9 (RVS ON), the letter in braces, and then CTRL-0 (RVS OFF).

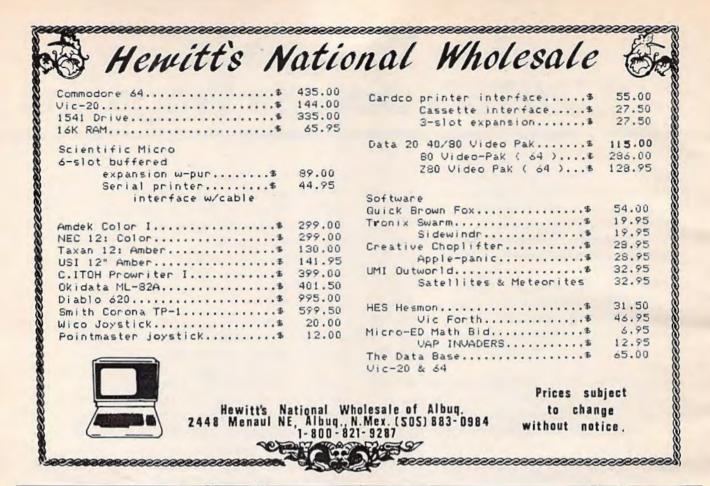
About the *quote mode*: you know that you can move the cursor around the screen with the CRSR keys. Sometimes a programmer will want to move the cursor under program control. That's why you see all the {LEFT}'s, {HOME}'s, and {BLU}'s in our programs. The only way the computer can tell the difference between direct and programmed cursor control is the quote mode.

Once you press the quote (the double quote, SHIFT-2), you are in the quote mode. If you type something and then try to change it by moving the cursor left, you'll only get a bunch of reverse-video lines. These are the symbols for cursor left. The only editing key that isn't programmable is the DEL key; you can still use DEL to back up and edit the line. Once you type another quote, you are out of quote mode.

You also go into quote mode when you IN-SerT spaces into a line. In any case, the easiest way to get out of quote mode is to just press RE-TURN. You'll then be out of quote mode and you can cursor up to the mistyped line and fix it.

Use the following table when entering cursor and color control keys:

When You Read:	Pre	ess:	See:	When You Read:	Press:	See:	When You Read:	Press:	See:
(CLEAR)	SHIFT	CLR/HOME		(CYN)	CTRL 4	L	878	<b>0</b> 7	
(HOME)		CLR/HOME	5	(PUR)	CTRL 5		883	<b>©</b> 8	
(UP)	SHIFT	T CRSR []		[GRN]	CTRL 6		[F1]	CED	
{DOWN}		[] CRSR []	1	(BLU)	CTRL 7	•	{F2}	Œ	
{LEFT}	SHIFT	(=CRSR ⇒	11	[YEL]	CTRL 8		[F3]		
(RIGHT)		(=CRSR⇒		E13	<b>0 0</b>	20	{F4}	CEC.	
[RVS]	CTRL	0		E23	0 2	1	{F5}	Œ	12
{OFF}	CTRL	O		ESB.	<b>G B</b>	<b>(2)</b>	[F6]	Œ	
{BLK}	CTRL			E43	<b>Q 0</b>	0	{F7}	CE	
{WHT}	CTRL	2		E53	0 5	区	(F8)		
(RED)	CTRL	3	12	E63	G 6				



Now Available

# COMPUTE!'s First Book Of VIC

#### The newest title in COMPUTE!'s First Book series...

Our First Book of VIC contains the best of our VIC articles and applications published since the summer of 1981. In one convenient spiral bound volume, you'll find approximately 200 pages of information.

Chapter 1: Getting Started	Chapter 4: Color and Graphics
Chanter 2. Divergions _ Regrestion	Chanter S. Mang and Specifica

Chapter 2: Diversions – Recreation Chapter 5: Maps and Specifications and Education Chapter 6: Machine Language

Chapter 3: Programming Techniques

In addition to material previously published in **COMPUTE!**, several of the articles and programs including a screen print program, append, tutorials on screen formatting and keyboard input and others, are being published for the first time.

Order your copy of COMPUTE!'s First Book Of VIC today by calling TOLL FREE:

800-334-0868

In NC Call 919-275-9809

\$12.95 plus \$2 shipping and handling. MasterCard, Visa, and American Express accepted, or send your check or money order to: **COMPUTE! Books**, P.O. Box 5406, Greensboro, NC 27403. US funds only. Foreign order add \$5 for air mail, \$2 for surface delivery.

## **Demon Star**

#### BEFORE TYPING...

Before typing in programs, please refer to "How To Type COMPUTE!'s Gazette Programs" and "A Beginner's Guide To Typing In Programs" that appear before the Program Listings.

# Program 1: Demon Star – VIC Version (Main Program)

- 1 POKE36879,253:PRINT"{CLR}WAIT"
- 2 P=28:POKE56, P:POKE52, P:POKE51, PEEK (55)
- 3 FORI=7168T07679:POKEI,PEEK(I+32768-716 8):NEXT
- 4 OPEN1,1,0,"DF"
- 5 INPUT#1,X:IFX=999THEN7
- 7 CLOSE1:PT=0:BB=1000:INPUT "LEVEL (1-10)";SK:IFSK<10RSK>10THEN7
- 8 DØ=37154:D1=DØ-3:D2=DØ-2:CD=3Ø72Ø:C=22 :R=23:SP=32:FL=Ø:RG=8
- 9 V=36878:VN=V-1:VS=V-2:E=42
- 10 FORI=0TO2:FORJ=0TO2:SP=SP+1:MX%(I,J)= SP:NEXTJ,I:SP=32
- 11 DEFFNA(W)=7680+X+C\*Y:DEFFNB(W)=PEEK(F
  NA(W)):DEFFNR(W)=INT(RND(1)\*W)
- 12 PRINT"{CLR}":POKEV+3,128:POKEV+1,14:P
   OKEV-9,255
- 13 FORI=0TO3:0%(I)=E:E=E+1:NEXT:K=4:FORH =0TO3:FORJ=1TO(3\*SK):GOSUB70
- 14 POKERP, O% (H): POKERC, K: NEXTJ: K=K+1: NEX
  TH
- 15 MC=0:MR=-1:SX=3:SY=22:SH=8167:POKESH,
  36:POKESH+CD,3
- 16 FORT=128T024STEP-1:POKEV+3,T:FORD=1T0 10:NEXTD,T:FORH=1T01000:NEXT
- 17 PRINT" [HOME] [WHT] "PT" [BLU]": IFFL=ØAND FNR(10)=3THEN63
- 18 IFFL=2THENPRINT"[HOME][DOWN][GRN] ";R IGHT\$(TI\$,2);"[BLU]":IFTI>700THEN72
- 20 GOSUB60:IFFBTHENX=SX:Y=SY:PX=MC:PY=MR
  :GOTO34
- 21 U=Ø:W=Ø:IFJØTHENU=1
- 22 IFJ2THENU=-1
- 23 IFJ1THENW=1
- 24 IFJ3THENW=-1
- 25 IFU=@ANDW=@THENU=MC:W=MR
- 26 MC=U:MR=W:SX=SX+MC:SY=SY+MR:IFSY<ØTHE
- 27 IFSY>RTHENSY=0
- 28 IFSX>21THENSX=Ø
- 29 IFSX < ØTHENSX=21
- 30 X=SX:Y=SY:J=FNB(0):IFJ<48ANDJ>41THENF L=1:GOTO45
- 31 POKESH, SP: POKESH+CD, Ø: SH=FNA(Ø): POKES H, MX%(MC+1, MR+1): POKESH+CD, 3
- 32 IFFL<>2THENPRINT"[HOME][DOWN][BLK]
  [3 SPACES][BLU]"
- 33 GOTO17
- 34 FORI=1TORG:POKEV,15:X=X+PX:Y=Y+PY:POK EVS,241
- 35 IFI <> 1 THENPOKET, SP: POKET+CD, Ø
- 36 IFX>21THENX=Ø

- 37 IFX < ØTHENX=21
- 38 IFY>RTHENY=Ø
- 39 IFY<ØTHENY=R
- 40 J=FNB(0):IFJ=SPTHEN42 41 IFJ<48ANDJ>41THENI=RG:NEXTI:GOTO45
- 42 T=FNA(Ø):POKET,37:POKET+CD,1:POKEV,Ø: FORH=1TO25:NEXTH:NEXTI
- 43 POKET, SP: POKET+CD, Ø: IFPEEK (RP)=47THEN POKEV, 15
- 44 GOTO17
- 45 L=FNB(Ø):XP=FNA(Ø):IFFL=1THEN5Ø
- 46 IFL=47THENPT=PT+500:FL=0:RG=8:GOTO50
- 47 IFL < 46ANDL > 41THENPT=PT+((L-41)\*5)
- 48 IFL=46THENPT=PT+100:FL=0
- 49 IFPEEK(RP)=47THEN52
- 50 POKEXP, 58: POKEXP+CD, 2: POKEVN, 220
- 51 FORM=15TOØSTEP-1:POKEV,M:FORN=1TO25:N EXTN,M:POKEVN,Ø:POKEVS,Ø
- 52 FORM=1TO3:POKEXP,58:POKEXP+CD,2:FORN= 1TO25:NEXTN:POKEXP,SP:POKEXP+CD,Ø
- 53 FORN=1TO25:NEXTN, M:IFFL=1THEN56
- 54 IFPT>BBTHEN67
- 55 POKET, 32: POKET+CD, Ø: GOTO17
- 57 PRINT"{CLR}{BLK}SHIP DESTROYED. ENERGYTRANSMITTED: ";PT
- 58 INPUT ANOTHER GAME SHIFT-SPACE (Y/N)
  "; A\$: IFA\$ = "Y"THEN7
- 59 END
- 6Ø POKEDØ,127:P=PEEK(D2)AND128:JØ=-(P=Ø)
  :POKEDØ,255
- 61 P=PEEK(D1):J1=-((PAND8)=0):J2=-((PAND 16)=0)
- 62 J3=-((PAND4)=Ø):FB=-((PANDSP)=Ø):RETU RN
- 63 GOSUB7Ø:IFRP<77Ø6THENGOSUB7Ø:POKERP,4 7:POKERC,6:POKEVN,241:GOSUB75:RG=5:GO TO65
- 64 POKERP, 46: POKERC, 2: POKEV-4, 197
- 65 POKEVS, Ø: POKEV, 15: FORH=1TO200: NEXT: PO KEV-4,0
- 66 FL=2:TI\$="000000":GOTO18
- 67 POKEVS, Ø: POKEVN, Ø: PRINT" (CLR) (YEL) BON US 100": FORH=1T01000:NEXT
- 68 PT=PT+100:BB=BB+1000:IFPT>3000ANDSK<8 THENSK=SK+1
- 69 GOTO8
- 70 X=FNR(C):Y=FNR(R):IFFNB(0)<>SPTHEN70
- 71 RP=FNA(Ø):RC=RP+CD:RETURN
- 72 POKEV, Ø: IFPEEK (RP)=47THEN56
- 73 POKERP, SP:POKERC, Ø:PT=PT-500:IFPT<0TH EN56
- 74 PRINT"[HOME][BLK][6 SPACES]":FL=0:GOT 017
- 75 FORI=1T06:POKEV+1,30:FORJ=1T030:NEXT: POKEV+1,14:FORJ=1T030:NEXT:NEXTI:RETU RN

#### Program 2: VIC Data File Program

- 10 OPEN1,1,1,"DF"
- 20 READX: IFX < 0THEN 50
- 30 PRINT#1,X
- 40 GOTO20
- 50 CLOSE1
- 60 GOTO999
- 100 DATA7432,128,126,121,112,104,68,64,32

110	DATA7440,6,8,16,252,252,16,8,6
120	DATA7448,32,64,68,104,112,121,126,12
130	DATA7456,24,24,24,24,60,90,153,129
140	DATA7464,0,0,36,24,24,36,0,0
150	DATA7472,129,153,90,60,24,24,24,24
160	DATA7480,1,126,158,14,22,34,2,4
170	DATA7488,96,16,8,63,63,8,16,96
180	DATA7496,4,2,34,22,14,158,126,1
190	DATA7504,128,82,164,80,21,170,21,34
200	DATA7512,24,60,98,73,93,89,50,4
210	DATA7520,0,42,28,62,28,42,0,0
220	DATA7528,0,112,152,188,189,25,14,0
230	DATA7536,60,66,129,153,153,129,66,60
240	DATA7544,56,16,84,254,84,16,56,0
250	DATA7632,162,116,124,56,60,106,81,14
	4
260	DATA999,-1
999	END

```
Program 3: Demon Star – 64 Version
90 S=54272:FOR I=0TO28:POKES+I,0:NEXT
100 RESTORE
110 POKE53281,11:POKE53280,11:PRINT"
    {CLR} {WHT} HOLD ON A FEW SECONDS WHIL
    E I GET MYSELF"
120 PRINT"TOGETHER ... "
130 POKE 56334, PEEK (56334) AND 254: POKE1, P
    EEK(1)AND251
140 IF PEEK(14934) <> 56 THEN FORI=12288TO
    14935: POKEI, PEEK (I+53248-12288): NEXT
150 FOR I=12552T012679: READ A: POKEI, A: NE
    XT
160 POKE1, PEEK(1) OR4: POKE56334, PEEK(5633
    4) OR1
170 DIMMX%(2,2),0%(4)
180 \text{ K}(1)=3:\text{K}(2)=10:\text{K}(3)=13:\text{K}(4)=7
190 PT=0:BB=1000:INPUT "LEVEL (1-10)
    (3 RIGHT)5(3 LEFT)";SK:IFSK<10RSK>10
200 D2=56321:D1=D0-3:D2=D0-2:CD=54272:C=
    40:R=24:SP=32:FL=0:RG=10
210 E=42
220 FORI=0TO2:FORJ=0TO2:SP=SP+1:MX%(I,J)
    =SP:NEXTJ,I:SP=32
230 DEFFNA(W)=1024+X+C*Y:DEFFNB(W)=PEEK(
    FNA(W)):DEFFNR(W)=INT(RND(1)*W)
240 PRINT" (CLR)"
```

```
250 POKE 53272, (PEEK(53272)AND240)+12
260 FORI=0T03:0%(I)=E:E=E+1:NEXT:K=1:FOR
    H=ØTO3:FORJ=1TO(3*SK):GOSUB820
270 POKERP, O% (H): POKERC, K(K): NEXTJ: K=K+1
    :NEXTH
280 MC=0:MR=-1:SX=3:SY=24:SH=1987:POKESH
    ,36:POKESH+CD,3
290 FORH=1TO1000:NEXT
300 PRINT" [HOME] [WHT] [RVS] "PT" [BLU]": IFF
    L=ØANDFNR(1Ø)=3THEN75Ø
310 IFFL=2THENPRINT"[HOME][RVS][DOWN]
    (CYN) ";RIGHT$(TI$,2);"{BLU}":IFTI>1
    000THEN840
320 GOSUB720: IFFBTHENX=SX:Y=SY:PX=MC:PY=
    MR: GOTO460
330 U=0:W=0:IFJ0THENU=1
340 IFJ2THENU=-1
350 IFJ1THENW=1
360 IFJ3THENW=-1
370 IFU=@ANDW=@THENU=MC:W=MR
114 COMPUTEI's Gazette September 1983
```

```
380 MC=U:MR=W:SX=SX+MC:SY=SY+MR:IFSY<0TH
    ENSY=R
390 IFSY>RTHENSY=0
400 IFSX>39THENSX=0
410 IFSX<0THENSX=39
420 X=SX:Y=SY:J=FNB(0):IFJ<48ANDJ>41THEN
    FL=1:GOTO570
430 POKESH, SP: POKESH+CD, Ø: SH=FNA(Ø): POKE
    SH, MX% (MC+1, MR+1): POKESH+CD, 3
440 IFFL <> 2THENPRINT" [HOME] [DOWN] [BLK]
    {3 SPACES}{BLU}"
450 GOTO300
460 FORI=lTORG:X=X+PX:Y=Y+PY
47Ø IFI <> 1THENPOKET, SP: POKET+CD, Ø
480 IFX>39THENX=0
490 IFX < OTHENX=39
500 IFY>RTHENY=0
510 IFY < OTHENY=R
520 J=FNB(0):IFJ=SPTHEN540
530 IFJ <48ANDJ>41THENI=RG:NEXTI:GOTO570
540 T=FNA(0):POKET, 37:POKET+CD, 1:POKEV, 0
    :FORH=1TO25:NEXTH:NEXTI
550 POKET, SP: POKET+CD, 0: IFPEEK(RP)=47THE
    NREM
560 GOTO300
570 L=FNB(0):XP=FNA(0):IFFL=1THEN620
580 IFL=47THENPT=PT+500:FL=0:RG=10:GOTO6
590 IFL<46ANDL>41THENPT=PT+((L-41)*5)
600 IFL=46THENPT=PT+100:FL=0
610 IFPEEK(RP)=47THEN640
620 POKEXP, 58: POKEXP+CD, 1
630 FORM=15TOØSTEP-1:FORN=1TO25:NEXTN,M
640 FORM=1TO3:POKEXP,58:POKEXP+CD,1:FORN
    =1TO25:NEXTN:POKEXP,SP:POKEXP+CD,Ø
650 FORN=1TO25:NEXTN,M:IFFL=1THEN680
660 IFPT>BBTHEN790
670 POKET, 32: POKET+CD, 0: GOTO300
680 IFPT OTHENPOKE 53272,21:PRINT"[CLR]
    {BLK} [WHT] ENERGY LOSS: "; PT:GOTO700
690 POKE 53272,21:PRINT"(CLR)[BLK] (WHT)S
    HIP DESTROYED. ": PRINT "ENERGY TRANSMI
    TTED: ";PT
700 POKE 198,0:INPUT" (3 DOWN) ANOTHER GAM
    E(SHIFT-SPACE)(Y/N) {3 RIGHT}Y
    [3 LEFT]"; A$: IFA$="Y"THEN190
710 END
72Ø P=255-PEEK(56321):JØ=-((PAND8)=8)
730 J1=-((PAND2)=2):J2=-((PAND4)=4)
740 J3=-((PAND1)=1):FB=-((PAND16)=16):RE
    TURN
750 GOSUB820:IFRP<1068THENGOSUB3000:POKE
    RP,47:POKERC,1:GOSUB870:RG=6:GOTO770
760 GOSUB2000: POKERP, 46: POKERC, 1
770 FORH=1TO200:NEXT
780 FL=2:TI$="000000":GOTO310
790 POKE 53272,21:PRINT"[CLR] [YEL] BONUS
    100":FORH=1T01000:NEXT:POKE53272,28
800 PT=PT+100:BB=BB+1000:IFPT>3000ANDSK<
    8THENSK=SK+1
810 GOTO200
820 X=FNR(C):Y=FNR(R):IFFNB(0)<>SPTHEN82
830 RP=FNA(0):RC=RP+CD:RETURN
840 IFPEEK (RP)=47THEN680
850 POKERP, SP:POKERC, 0:PT=PT-500:IFPT<0T
    HEN68Ø
860 PRINT" [HOME] [BLK] [6 SPACES] ":FL=0:GO
    TO300
870 RETURN
```

```
880 DATA 128,126,121,112,104,68,64,32
890 DATA 6,8,16,252,252,16,8,6
900 DATA 32,64,68,104,112,121,126,128
910 DATA 24,24,24,24,60,90,153,129
920 DATA 0,0,36,24,24,36,0,0
930 DATA 129,153,90,60,24,24,24,24
940 DATA 1,126,158,14,22,34,2,4
950 DATA 96,16,8,63,63,8,16,96
96Ø DATA 4,2,34,22,14,158,126,1
970 DATA 128,82,164,80,21,170,21,34
980 DATA 24,60,98,73,93,89,50,4
990 DATA 0,42,28,62,28,42,0,0
1000 DATA 0,112,152,188,189,25,14,0
1010 DATA 60,66,129,153,153,129,66,60
1020 DATA 56,16,84,254,84,16,56,0
1030 DATA 162,116,124,56,60,106,81,144
2000 REM SOUND WHEN DEATH STAR APPEARS
2010 POKE 54296,15
2020 POKE 54277,20
2030 POKE 54278,175
2040 POKE 54276,33
2050 FORI=1TO7:POKE 54273,RND(1)*256:NEX
2060 POKE 54276,32
2065 POKE 54296,0
2070 RETURN
3000 GOSUB2000:GOTO 820
```

## **Potholes**

Note: The unusual characters found in lines 10030-10070 of Programs 2 and 3 represent the left-arrow key, found in the upper left corner of the VIC and 64 keyboard.

#### Program 1: Initialization (For VIC-20)

```
10 POKE 51,0:POKE 52,27
20 POKE 55,0: POKE 56,27:CLR
30 FOR I=6912 TO 6930
40 READ A: POKE I, A: NEXT
50 SYS 6912
60 FOR I=7384 TO 7439
70 READ A: POKE I, A: NEXT
80 POKE 52,28:POKE 56,28:CLR
90 PRINT" [CLR] [DOWN] [RIGHT] INITILIZE COM
100 PRINT" (3 DOWN) (RIGHT) LOAD MAIN PROG
    RAM"
110 NEW
120 DATA 162,0,189,0
130 DATA 128,157,0,28
140 DATA 189,0,129,157
150 DATA 0,29,232,208
160 DATA 241,96,0
170 DATA 84,124,84,16,16,186,254,186
180 DATA 186,254,186,16,16,84,124,84
190 DATA 14,228,78,254,254,78,228,14
200 DATA 112,39,114,127,127,114,39,112
210 DATA 0,0,24,24,24,0,0,0
```

220 DATA 0,0,0,0,0,0,0,0

250 DATA 0,0,0,0,0,0,0,0

230 DATA 170,85,170,85,170,85,170,85

#### Program 2: Main Program (For VIC-20)

100 POKE 36869,255

```
110 GOSUB 20000:GOTO 1010
300 GETD$:P=PEEK(203):IF P=64 THEN HA=4:
    RETURN
310 IF P=51 THEN P=0:GOTO 360
320 IF P=36 THEN P=1:GOTO 360
330 IF P=43 THEN P=2:GOTO 360
340 IF P=44 THEN P=3:GOTO 360
350 RETURN
360 IF PEEK(A+M(P))=33 THEN RETURN
370 HA=P:RETURN
400 IF HB<>4 THEN B1=B+M(HB)
402 IF CN>0 THEN RETURN
403 IF CN=0 THEN HB=4: RETURN
4Ø5 HY=INT((B-VR+1)/22)-INT((A-VR+1)/22)
410 HX=B-A-HY*22:CN=3
420 IF ABS(HX)>ABS(HY) THEN 450
430 IF HY>=0 THEN HB=0:RETURN
440 HB=1:RETURN
450 IF HX>0 THEN HB=2:RETURN
460 HB=3:RETURN
500 IF HA=4 THEN RETURN
51Ø A1=A+M(HA):D=PEEK(A1)
520 IF D=32 THEN RETURN
53Ø IF D=31 THEN 56Ø
540 IF D=33 THEN HA=4: RETURN
550 OV=1:RETURN
560 POKE SU, 251:S=S+TE:POKE SU, 219:PO=PO
570 POKE 214,3:S$=STR$(S):SL=LEN(S$):PRI
    NT SPC(22-SL)MID$(S$,2,SL-1)
580 POKE SU, Ø: RETURN
600 IF HB=4 THEN RETURN
61Ø B1=B+M(HB):D=PEEK(B1)
620 IF D=32 OR D=31 THEN RETURN
630 OV=1:RETURN
1000 GOTO 6000
1010 GOSUB 10000
1020 GOSUB 1100:GOSUB 1200
1040 IF OV=1 THEN 1700
1050 IF PO=0 THEN 1500
1060 GOTO 1020
1100 IF HA<>4 THEN POKE A, 32:A=A1:POKE A
     , CH(HA): POKE A+CR, 2
1110 GOSUB 300:GOSUB 500
1120 RETURN
1200 IF HB<>4 THEN POKE B, UN: POKE B+CR, 7
     :B=B1:UN=PEEK(B):POKE B,CH(HB):POKE
      B+CR, 6
1210 CN=CN-1
1220 GOSUB 400:GOSUB 600
1230 RETURN
1500 GOSUB 1100:POKE 214,15:PRINT""SPC(1
     6) "BONUS"
1510 BO=TE*20:S=S+BO:TE=TE+5
1520 PRINT SPC(16)BO
1530 GOSUB 3000: FOR I=0 TO 500: NEXT: GOTO
      1010
1700 GOSUB 1100
1710 POKE B, 32: POKE A, 42
1720 GOSUB 3200
1730 CA=CA-1:OV=0:IF CA=0 THEN 4000
1740 GOTO 1010
3000 FOR SL=0 TO 20
3010 POKE SU, 242: FOR S1=0 TO 40: NEXT
3020 POKE SU, 245: FOR S1=0 TO 20: NEXT: NEXT
3030 POKE SU, 0: RETURN
```

```
3100 FOR SL=0 TO 30
                                            Program 3: Potholes – 64 Version
3110 POKE SU, 214: FOR S1=0 TO 10: NEXT
3120 POKE SU, 221:FOR S1=0 TO 10:NEXT:NEX
                                            70 POKE 53280,1:POKE53281,1
                                            80 PRINT" {CLR } {BLK } HOLD ON A SECOND WHIL
3130 POKE SU, Ø: RETURN
                                               E I GET MYSELF [5 SPACES] TOGETHER ... "
3200 FOR SL=15 TO 0 STEP-1
                                            90 RESTORE: FOR I=0 TO 8: READ A: NEXT
3210 POKE 36878, SL
                                            91 POKE 56334, PEEK (56334) AND 254
3220 POKE SU+3,241:FOR S1=0 TO 9:NEXT:PO
                                            92 POKE1, PEEK(1) AND 251
     KE A+CR, 4
                                            93 FOR I=0 TO 511:POKE12288+I, PEEK(53248
3230 POKE SU+3,246:FOR S1=0 TO 9:NEXT:PO
                                               +I):NEXT
     KE A+CR, 1:NEXT
                                            94 POKE 1,55:POKE 56334, PEEK (56334) OR1
                                            95 I=125Ø5
324Ø POKE SU+3, Ø
                                            96 READ A: IF A<>256 THEN POKE I, A: I=I+1:
3250 POKE 36878,10:RETURN
                                               GOTO96
4000 GOSUB 3100
                                            99 POKE 53272,28
4001 PRINT" [HOME] [DOWN]"
                                            110 GOSUB 20000:GOTO 1010
4010 FOR S1=0 TO 18
                                            300 GETD$:P=PEEK(203):IF P=64 THEN HA=4:
4020 PRINT" [RIGHT] [13 SPACES] ": NEXT
                                                RETURN
4030 POKE 214,6
                                            310 IF P=30 THEN P=0:GOTO 360
4031 PRINT" {2 DOWN } {RIGHT } (GRN ) * GAME OV
                                            32Ø IF P=36 THEN P=1:GOTO 36Ø
     ER *"
                                            330 IF P=29 THEN P=2:GOTO 360
4040 IF S>HS THEN HS=S:PRINT" (2 DOWN)
                                            340 IF P=37 THEN P=3:GOTO 360
     {2 RIGHT} (CYN) TOP SCORE ... "
                                            350 RETURN
4050 PRINT" [3 DOWN] [BLU] [2 RIGHT] TRY AGA
                                            360 IF PEEK(A+M(P))=33 THEN RETURN
     IN?"
                                            370 HA=P:RETURN
4060 PRINT SPC(7)"[DOWN] <Y/N>"
                                            400 IF HB<>4 THEN Bl=B+M(HB)
4070 POKE 214,10:S$=STR$(HS):SL=LEN(S$)
                                            402 IF CN>0 THEN RETURN
4071 PRINT" {2 DOWN} "SPC(22-SL)MID$(S$,2,
                                            403 IF CN=0 THEN HB=4:RETURN
     SL-1)
                                            405 \text{ HY}=INT((B-VR+1)/40)-INT((A-VR+1)/40)
6000 GET D$: IF D$=""THEN 6000
                                            410 HX=B-A-HY*40:CN=3
6010 IF D$="Y" THEN 6100
                                            420 IF ABS(HX)>ABS(HY) THEN 450
6020 IF D$="N" THEN POKE 36869,240:PRINT
                                            430 IF HY>=0 THEN HB=0:RETURN
     "{CLR}{BLK}":END
                                            440 HB=1:RETURN
                                            450 IF HX>0 THEN HB=2:RETURN
6030 IF D$="{CLR}" THEN RUN
                                            460 HB=3:RETURN
6040 GOTO 6000
                                            500 IF HA=4 THEN RETURN
6100 CA=3:S=0:TE=5
                                            510 A1=A+M(HA):D=PEEK(A1)
6110 GOTO 1010
10000 PRINT" [CLR] [RED] ** POTHOLES **"
                                            520 IF D=32 THEN RETURN
10010 PRINT" [YEL] !!!!!!!!!!!!
                                            53Ø IF D=31 THEN 56Ø
10020 FOR I=0 TO 5
                                            540 IF D=33 THEN HA=4:RETURN
10030 PRINT"!44444444444"
                                            55Ø OV=1:RETURN
                                            560 S=S+TE:PO=PO-1
10040 PRINT"!4114114114114!"
                                            570 POKE 214,3:S$=STR$(S):SL=LEN(S$):PRI
10050 PRINT" 141141141141141": NEXT
                                                NT SPC(22-SL)MID$(S$,2,SL-1)
10060 PRINT"!4444444444"
                                            580 RETURN
10065 PRINT"|||||||||||||
                                            600 IF HB=4 THEN RETURN
10070 PRINT"[RIGHT] ← {BLU}="TE; TAB(10)"
                                            61Ø B1=B+M(HB):D=PEEK(B1)
      [GRN]["CA;
                                            620 IF D=32 OR D=31 THEN RETURN
10080 PRINT" [HOME] [BLU] [3 DOWN] "SPC(16)"
                                            63Ø OV=1:RETURN
      SCORE"
                                            1000 GOTO 6000
10090 S$=STR$(S):SL=LEN(S$):PRINT SPC(22
                                            1010 GOSUB 10000
      -SL)MID$(S$,2,SL-1)
                                            1020 GOSUB 1100:GOSUB 1200
10100 PRINT" [4 DOWN] "SPC(17) "HIGH"
                                            1040 IF OV=1 THEN 1700
10110 PRINT" [DOWN] "SPC(16) "SCORE"
                                            1050 IF PO=0 THEN 1500
10120 S$=STR$(HS):SL=LEN(S$):PRINT SPC(2
                                            1060 GOTO 1020
      2-SL)MID$(S$,2,SL-1)
                                            1100 IF HA<>4 THEN POKE A, 32:A=A1:POKE A
                                                 ,CH(HA):POKE A+CR,2
10130 A=45+VR:B=453+VR:UN=31
10140 POKE A, 28: POKE A+CR, 2
                                            1110 GOSUB 300:GOSUB 500
                                            1120 RETURN
10150 POKE B, 27: POKE B+CR, 6
                                            1200 IFHB<>4THENPOKEB, UN: POKE B+CR, 7:B=B
10200 HA=4:HB=4:PO=150:CN=20
                                                 1:UN=PEEK(B):POKE B, CH(HB):POKE B+C
10210 PRINT" [HOME] [3 DOWN] ": RETURN
20000 DIM M(3), CH(3)
                                                 R, 14
20010 VR=7680:CR=30720:CA=3:SU=36874:TE=
                                            1210 CN=CN-1
      5:0V=Ø
                                            1220 GOSUB 400:GOSUB 600
20020 RESTORE: FOR I=0 TO 3: READ M(I), CH(
                                            1230 RETURN
                                            1500 GOSUB 1100: POKE 214.15: PRINT""SPC(1
      I):NEXT
20030 DATA -22,27,22,28,-1,29,1,30
                                                 6) "BONUS"
20040 POKE 36878,10
                                            1510 BO=TE*20:S=S+BO:TE=TE+5
                                            1520 PRINT SPC(16)BO
20050 RETURN
116 COMPUTEI's Gazette September 1983
```

```
1530 GOSUB 3000:FOR I=0 TO 500:NEXT:GOTO 20020 RESTORE:FOR I=0 TO 3:READ M(I),CH(
      1010
1700 GOSUB 1100
1710 POKE B, 32: POKE A, 42
172Ø GOSUB 32ØØ
1730 CA=CA-1:OV=0:IF CA=0 THEN 4000
1740 GOTO 1010
3000 FOR SL=0 TO 20
3010 FOR S1=0 TO 40:NEXT
3020 FOR S1=0 TO 20:NEXT:NEXT
3030 RETURN
3100 FOR SL=0 TO 30
3110 FOR S1=0 TO 10:NEXT
3120 FOR S1=0 TO 10:NEXT:NEXT
3130 RETURN
3200 FOR SL=15 TO 0 STEP-1
3220 FOR S1=0 TO 9:NEXT:POKE A+CR,4
3230 FOR S1=0 TO 9:NEXT:POKE A+CR,1:NEXT
3250 RETURN
4000 GOSUB 3100
4001 PRINT" [HOME] [DOWN]"
4010 FOR S1=0 TO 18
4020 PRINT" {RIGHT}[13 SPACES]": NEXT
4030 POKE 214,6
4031 PRINT"{2 DOWN} [RIGHT] {GRN}* GAME OV
     ER *"
4040 IF S>HS THEN HS=S:PRINT"{2 DOWN}
     [2 RIGHT] [CYN] TOP SCORE ... "
4050 PRINT" [3 DOWN] [BLU] [2 RIGHT] TRY AGA
     IN?"
4060 PRINT SPC(7)"[DOWN] <Y/N>"
4070 POKE 214,10:S$=STR$(HS):SL=LEN(S$)
4071 PRINT" {2 DOWN} "SPC(22-SL)MID$(S$,2,
6000 GET D$:IF D$=""THEN 6000
6010 IF D$="Y" THEN 6100
6020 IF DS="N" THEN PRINT" (CLR) {BLK}":EN
6030 IF D$="{CLR}" THEN RUN
6040 GOTO 6000
6100 CA=3:S=0:TE=5
6110 GOTO 1010
10000 PRINT" (CLR) {RED} ** POTHOLES **"
10010 PRINT" [YEL] !!!!!!!!!!!!"
10020 FOR I=0 TO 5
10030 PRINT"! 444444444444444
10040 PRINT" 141141141141141"
10050 PRINT"!4!!4!!4!!4!!4!":NEXT
10060 PRINT" [4444444444444]
10065 PRINT"!!!!!!!!!!!!
10070 PRINT" {RIGHT} 4 {BLU} = "TE; TAB(10)"
      [GRN]["CA;
10080 PRINT" [HOME] [BLU] [3 DOWN] "SPC(16)"
      SCORE"
10090 S$=STR$(S):SL=LEN(S$):PRINT SPC(22
      -SL)MID$(S$,2,SL-1)
10100 PRINT" {4 DOWN } "SPC(17) "HIGH"
10110 PRINT" [DOWN] "SPC(16) "SCORE"
10120 S$=STR$(HS):SL=LEN(S$):PRINT SPC(2
      2-SL)MID$(S$,2,SL-1)
10130 A=81+VR:B=813+VR:UN=31
10140 POKE A, 28: POKE A+CR, 2
10150 POKE B, 27: POKE B+CR, 14
10200 HA=4:HB=4:PO=150:CN=20
10210 PRINT"{HOME} [3 DOWN]": RETURN
20000 DIM M(3), CH(3)
```

20010 VR=1024:CR=54272:CA=3:TE=5:OV=0

```
I):NEXT
20030 DATA -40,27,40,28,-1,29,1,30
20040 POKE 36878,10
20050 RETURN
30000 DATA 84,124,84,16,16,186,254,186
30010 DATA 186,254,186,16,16,84,124,84
30020 DATA 14,228,78,254,254,78,228,14
30030 DATA 112,39,114,127,127,114,39,112
30040 DATA 0,0,24,24,24,0,0,0
30050 DATA 0,0,0,0,0,0,0,0
30060 DATA 170,85,170,85,170,85,170,85
30070 DATA 0,0,0,0,0,0,0,0,256
```

## MiniTerm-20

#### BEFORE TYPING...

Before typing in programs, please refer to "How To Type COMPUTE!'s Gazette Programs" and "A Beginner's Guide To Typing In Programs" that appear before the Program Listings.

```
5 OPEN2, 2, 3, CHR$ (38)+CHR$ (224): POKE37136
10 POKE36879,137:PRINT"[CLR]"
20 PRINT" [HOME] [3 DOWN] DDDDDDDDDDDDDDDDDDD
   DDDDD"
30 PRINT"[BLK]MINITERM-20 FOR VIC-20"
100 GOSUB 1000
120 ID$(1)="71625,1620"
13Ø ID$(2)="JOHN DOE"
140 ID$(3)="GO CEM-450"
15Ø ID$(4)="OFF"
160 GOTO1900
200 PRINTCHR$(147)+CHR$(14)+"ON LINE":PR
    INTCHR$ (187);
210 GET#2, A$: IFA$=""THEN300
220 PRINTCHR$(157); CHR$(I%(ASC(A$))); CHR
    $(187);:IFI%(ASC(A$))=34THENPOKE212,
230 GOTO210
300 GETA$: IFA$=""THEN210
320 IFA$=CHR$(137)THENS=1:GOTO800
330 IFA$=CHR$(138)THENS=2:GOTO800
340 IFA$=CHR$(139)THENS=3:GOTO800
345 IFA$=CHR$(140)THENS=4:GOTO800
350 PRINT#2, CHR$ (O% (ASC(A$)));:GOTO210
800 FORX=lTOLEN(ID$(S))
810 T$=MID$(ID$(S),X,1)
820 PRINT#2, CHR$ (O% (ASC(T$)));
830 NEXT:PRINTCHR$(13):PRINT#2,CHR$(13)
840 IFA$=CHR$(140)THENPRINT"TERMINATING
    CONNECTION": FORX=1T02000:NEXTX: POKE3
    7136,98:END
850 GOTO210
1000 DIMI%(255),0%(255)
1020 FORZ=32T064:0%(Z)=Z:NEXT:0%(13)=13:
     O%(20)=B:O%(160)=32
1030 FORZ=65T090:Y=Z+32:0%(Z)=Y:NEXT:FOR
     Z=9ITO95:0%(Z)=Z:NEXT
1040 FORZ=193TO218:Y=Z-128:O%(Z)=Y:NEXT
1045 08(133)=03:08(134)=19:08(135)=17:08
     (136)=16
```

1050	FORZ=ØTO255:Y=O%(Z):IFY<>ØTHENI%(Y)	54 DIMA\$(15)
1000		55 DIMB(15)
	NEXT: RETURN	56 DIMC(15)
1900	PRINTCHR\$(147)+CHR\$(14)	57 DIMD\$(15)
1910	P\$(1)="4479012":P\$(2)="6341713":P\$(	58 DIME\$(15)
	3)="7638879":P\$(4)="7238131"	71 FORA=1TOVAR
	FORX=1TO4:PRINTX;+"-"+P\$(X):NEXT	74 PRINT"#";A;
1930	PRINT" 5 -MANUAL ENTRY"	77 INPUT"DATE"; A\$(A)
	PRINT: PRINT" SELECTION ?"	80 INPUT"CK NUM"; B(A)
	GETB\$:IFB\$=""THEN1950	83 INPUT "AMOUNT"; C(A)
	IFB\$="1"THENPH\$=P\$(1)	86 INPUT"PAID TO"; D\$(A)
	IFB\$="2"THENPH\$=P\$(2)	89 INPUT"FOR WHAT"; E\$(A)
	IFB\$="3"THENPH\$=P\$(3)	90 REM EDITOR STEP BACKFOR CORRECTIONS
	IFB\$="4"THENPH\$=P\$(4)	91 INPUT"OK"; OK\$
1970	IFB\$="5"GOTO2010	92 IFOK\$="NO"THENA=A-1:A=A
	GOTO2030	96 PRINT
2010	PRINT: PRINT"ENTER PHONE NUMBER": INP	97 NEXTA
	UTPHŞ	98 GOTO131
2020	IFLEN(PH\$)<7THEN2010	101 FORI=1TOVAR
2030	PRINT: PRINT"DIALING": POKE37136,1	104 PRINTC(I)
	ØØ:FORX=1T01ØØØ:NEXTX	107 GOSUB158
	FORPN=1TOLEN(PH\$)	110 NEXTI
2050	NN=VAL(MID\$(PH\$,PN,1))	113 $X=C(\emptyset)+C(1)+C(2)+C(3)+C(4)+C(5)+C(6)$
	GOSUB2500: NEXTPN	+C(7)+C(8)+C(9)+C(1Ø)
2070	FORDL=1T02000: IFPEEK(37136)=237THEN	116 GT=X+C(11)+C(12)+C(13)
	200	119 PRINT
	NEXTDL	122 PRINT"TOTAL="GT
	POKE37136,98	125 REM SEND TO PRINTER
2090	PRINT: PRINT"NO CONNECTION FOR NR."	128 GOTO176
2100	PRINT: PRINTPH\$: FORX=1TO2000: NEXTX:G	131 PRINT#4,"-*-*-*-*-*-*-*-*-*-*-*-*-*-*-*
	PRINTNN;: IFNN=ØTHENNN=1Ø	*_*_*_"
	FORX=1TONN	134 PRINT#4, CHR\$(14)X\$
		137 PRINT#4, CHR\$(15)
	POKE37136,100:FORXX=1TO24:NEXTXX	140 PRINT#4, CHR\$(16) "01DATE";
	NEXTX	143 PRINT#4, CHR\$(16) "10CK NUM";
2550	FORDL=1TO200:NEXTDL:RETURN	146 PRINT#4, CHR\$(16)"2@AMOUNT";
		149 PRINT#4, CHR\$(16) "30PAID TO";
		150 DDINT#A CUDS(16)"AGEOD WHAT"

# **Checkbook Reporter**

#### BEFORE TYPING...

Before typing in programs, please refer to "How To Type COMPUTE!'s Gazette Programs" and "A Beginner's Guide To Typing In Programs" that appear before the Program Listings.

```
20 REM CHECKBOOK REPORTER
23 OPEN4, 4
26 PRINT"{CLR}"
29 INPUT"CATEGORY"; X$
30 PRINT
32 PRINT"TYPE Ø IF NO BUDGET"
35 INPUT"BUDGET"; BG
36 PRINT
37 PRINT
38 PRINT"TYPE YES OR NO"
40 PRINT
41 PRINT"DO YOU WANT THE TOTAL";
42 PRINT
44 INPUT "AVERAGED"; WAC$
47 PRINT"[CLR]"
50 PRINT"*LIMIT OF 13 ENTRIES*"
53 INPUT"NUMBER OF ENTRIES"; VAR
```

```
152 PRINT#4, CHR$ (16) "46FOR WHAT"
153 PRINT#4, "-----
155 GOTO101
158 PRINT#4, CHR$(16) "Ø1"A$(I);
161 PRINT#4, CHR$ (16) "10"B(I);
164 PRINT#4, CHR$(16)"20"C(I);
167 PRINT#4, CHR$(16) "30"D$(I);
170 PRINT#4, CHR$(16)"46"E$(I)
173 RETURN
176 REMGRAND TOTAL AND AVERAGE
179 PRINT#4, CHR$ (16) "Ø7GRAND TOTAL="GT
182 REM BUDGET
185 IFBG=ØTHEN215
186 REM BUDGET ROUTINE
188 PRINT#4, CHR$ (16) "12 BUDGET"BG
191 IFBG>GTTHEN200
194 IFBG < GTTHEN 206
197 IFBG=GTTHEN212
200 PRINT#4, CHR$(16) "07UNDER BUDGET"BG-G
203 GOTO215
206 PRINT#4, CHR$(16)" D8OVER BUDGET"GT-BG
209 GOTO215
212 PRINT#4, "-EXACTLY ON BUDGET-"
215 REM AVERAGE
218 IFWAC$="NO"THEN227
221 Q=GT/VAR
224 PRINT#4, CHR$(16) "Ø6AVERAGE COST="Q
227 PRINT#4, "-*-*-*-*-*-*-*-*-*-
    *_*_*_*_*_*_*_*_*_*_*_*_*_*_*_"
```

+C(5)+C(6)

\*\_\*\_\*\_\*\_\*\_

# **States & Capitals** Tutor

#### Program 1: States Tutor (Main Program) - VIC Version

```
5 OPEN 1,1,0, "STATES"
10 DIM ST$(49,1)
15 FOR I=0 TO 49
20 FOR J=0 TO 1
25 INPUT#1,STS(I,J)
30 NEXT J
35 NEXT I
40 CLOSE 1
45 K=0:RT%=0:WR%=0:HE%=0
48 PRINTCHR$(147)
50 PRINT"STATES TUTOR"
55 PRINT: PRINT"THIS PROGRAM TUTORS
   [3 SPACES] THE STUDENT IN STATES AND C
   APITALS"
60 PRINT: PRINT" IF YOU DON'T KNOW AN
   [2 SPACES] ANSWER, TYPE 'HELP'"
65 PRINT: PRINT" PRESS ANY KEY TO CONT-INU 30 NEXTJ
   E"
70 GET A$: IF A$=""THEN70
100 R1%=INT((50-K)*RND(-RND(0)))
105 R2%=INT(2*RND(1))
110 PRINTCHR$(147)
115 IF R2%=0 THEN 130
120 PRINT"THE CAPITAL OF ": PRINTST$ (R1%,
    Ø);" IS"
125 GOTO 140
130 PRINTST$(R1%,1):PRINT:PRINT"IS THE C
    APITAL OF WHAT STATE?"
140 INPUT ANS
145 IF AN$=ST$(R1%, R2%)THEN170
150 IF ANS="HELP"THEN220
155 GOTO 250
170 RT%=RT%+1
175 PRINT"THAT'S RIGHT!"
180 FOR I=0TO1
185 I$=ST$((49-K),I)
190 ST$((49-K),I)=ST$(R1%,I)
195 ST$(R1%, I)=I$
200 NEXTI
205 K=K+1
210 GOTO 300
220 HE%=HE%+1
225 PRINT: PRINT"THE ANSWER IS..."
230 PRINTSPC(5)ST$(R1%, R2%)
235 GOTO 300
250 WR%=WR%+1
255 PRINT: PRINT "SORRY. THE CORRECT ANS-WE 120 DATA NORTH CAROLINA, RALEIGH, NORTH DA
    R IS "
260 PRINT: PRINTSPC(5)ST$(R1%, R2%)
300 PRINT: PRINT: PRINT: PRINT
305 PRINT"YOUR SCORE IS: "
310 PRINTSPC(5)RT%; " RIGHT"
315 PRINTSPC(5)WR%; " WRONG"
320 PRINTSPC(5)HE%; " HELPS"
325 IF RT%=50THEN400
330 PRINT: PRINT PRESS ANY KEY TO CONT-IN 140 DATA VIRGINIA, RICHMOND, WASHINGTON, OL
    UE"
335 GET AS: IF AS=""THEN 335
340 GO TO 100
```

400 IF WR%+HE%=0THEN430 405 PRINT"THAT'S ALL. BUT NOT[3 SPACES]A LL YOUR ANSWERS WERE CORRECT OR I HA D TO{3 SPACES}HELP YOU." 408 PRINT"PRESS ANY KEY TO START OVER" 410 GET AS: IF AS=""THEN410 415 GOTO45 430 PRINT: PRINT"YOU DID IT!!!!" 435 PRINT"A PERFECT SCORE AND I DIDN'T H

440 PRINT: PRINT"PRESS ANY KEY TO START O

445 GET A\$: IF A\$=""THEN 445

450 GOTO 45

#### Program 2: File Maker (Data File) - VIC And 64

10 DIM ST\$ (49,1) 15 FOR I=0 TO 49 20 FOR J=0 TO 1 25 READ ST\$(I,J) 35 NEXTI 40 OPEN 1,1,1,"STATES" 45 FOR I=0 TO 49 50 FOR J=0 TO 1 55 PRINT#1, ST\$(I,J) 60 NEXT J 65 NEXT I 70 CLOSE 1

75 DATA ALABAMA, MONTGOMERY, ALASKA, JUNEAU , ARIZONA, PHOENIX, ARKANSAS, LITTLE ROCK

80 DATA CALIFORNIA, SACRAMENTO, COLORADO, D ENVER, CONNECTICUT, HARTFORD, DELAWARE, D

85 DATA FLORIDA, TALLAHASSEE, GEORGIA, ATLA NTA, HAWAII, HONOLULU, IDAHO, BOISE

90 DATA ILLINOIS, SPRINGFIELD, INDIANA, IND IANAPOLIS, IOWA, DES MOINES, KANSAS, TOPE

95 DATA KENTUCKY, FRANKFORT, LOUISIANA, BAT ON ROUGE, MAINE, AUGUSTA, MARYLAND, ANNAP OLIS

100 DATA MASSACHUSETTS, BOSTON, MICHIGAN, L ANSING, MINNESOTA, SAINT PAUL, MISSISSI PPI, JACKSON

110 DATA MISSOURI, JEFFERSON CITY, MONTANA , HELENA, NEBRASKA, LINCOLN, NEVADA, CARS ON CITY

115 DATA NEW HAMPSHIRE, CONCORD, NEW JERSE Y, TRENTON, NEW MEXICO, SANTA FE, NEW YO RK, ALBANY

KOTA, BISMARCK, OHIO, COLUMBUS

125 DATA OKLAHOMA, OKLAHOMA CITY, OREGON, S ALEM, PENNSYLVANIA, HARRISBURG

130 DATA RHODE ISLAND, PROVIDENCE, SOUTH C AROLINA, COLUMBIA, SOUTH DAKOTA, PIERRE

135 DATA TENNESSEE, NASHVILLE, TEXAS, AUSTI N, UTAH, SALT LAKE CITY, VERMONT, MONTPE L?IER

YMPIA, WEST VIRGINIA, CHARLESTON, WISCO NSIN, MADISON

145 DATA WYOMING, CHEYENNE

#### Program 3: States Tutor – 64 Version

For the 64 version, substitute the following lines into Program 1.

55 PRINT: PRINT "THIS PROGRAM TUTORS THE ST UDENT IN [6 SPACES] STATES AND CAPITALS 10

65 PRINT: PRINT" PRESS ANY KEY TO CONTINUE" 255 PRINT: PRINT"SORRY. THE CORRECT ANSWER IS "

330 PRINT: PRINT" PRESS ANY KEY TO CONTINUE

405 PRINT"THAT'S ALL. BUT NOT ALL YOUR AN SWERS"

406 PRINT"WERE CORRECT OR I HAD TO HELP Y OU."

# The Beginner's Corner

#### BEFORE TYPING...

Before typing in programs, please refer to "How To Type COMPUTE!'s Gazette Programs" and "A Beginner's Guide To Typing In Programs" that appear before the Program Listings.

#### Program 1: VIC Bouncing Ball

5 POKE 36878,15

10 PRINT "(CLR) (BLU)"

20 PRINT "PRESS [GRN] RETURN[BLU] TO STOP (2 SPACES) THE BOUNCING BALL.

30 PRINT "{3 DOWN} [GRN] [22 +3"

40 I=1:J=14:DI=1:DJ=1

5Ø POKE 768Ø+I+22\*J,81

60 POKE 38400+I+22\*J,2

70 POKE 7680+I+22\*J,32

80 I=I+DI:IF I=0 OR I=21 THEN DI=-DI:POK E 36876,231

90 J=J+DJ:IF J=7 OR J=22 THEN DJ=-DJ:POK E 36876,235

100 POKE 36876.0

110 GET A\$: IF A\$=""THEN 50

120 IF ASC(A\$) <> 13 THEN 50

130 PRINT "{CLR}{BLU}"

140 END

#### Program 2: 64 Bouncing Ball

5 POKE 53281,1:POKE53280,12

10 PRINT "{CLR}{BLU}"

20 PRINT "PRESS [GRN] RETURN[BLU] TO STOP {2 SPACES}THE BOUNCING BALL.

30 PRINT "[3 DOWN][GRN] [40 +3"

40 I=1:J=14:DI=1:DJ=1

50 POKE 1024+I+40\*J,81

60 POKE 55296+I+40\*J,2

70 POKE 1024+I+40\*J,32

80 I=I+DI:IF I=0 OR I=39 THEN DI=-DI

90 J=J+DJ:IF J=7 OR J=24 THEN DJ=-DJ

110 GET A\$: IF A\$=""THEN 50

120 IF ASC(A\$) <> 13 THEN 50

130 PRINT "{CLR}{BLU}"

140 END

#### Program 3: Defend For The VIC

1 POKE36878,15:TS=0

DEF FNR(X)=7745+22\*(INT(RND(0)\*20)):GO TO 200

PRINT" {CLR}": POKE36879, 107: N=7922: SC= Ø:D=10

20 POKEN, 90

22 I=FNR(X):J=FNR(X):K=FNR(X):H=FNR(X)

24 IFH=IORH=JORH=KORI=JORI=KORJ=K THEN 2

25 POKEH, 42: POKEI, 42: POKEJ, 42: POKEK, 42

30 GETA\$: IFA\$=CHR\$(136)OR A\$=CHR\$(32)THE N 60

32 IFA\$=CHR\$(94)THENPOKEN, 32:N=N-22:GOTO 90

34 IFA\$=CHR\$(17)THENPOKEN,32:N=N+22:GOTO 90

35 L=L+1:IFL<DTHEN30

36 H=H-1:I=I-1:J=J-1:K=K-1:L=Ø

37 IF(H-7680)/22=INT((H-7680)/22)THEN100

38 IF(I-7680)/22=INT((I-7680)/22)THEN100

40 IF(J-7680)/22=INT((J-7680)/22)THEN100

42 IF(K-7680)/22=INT((K-7680)/22)THEN100

44 POKE36876, 240: POKEH+1, 32: POKEI+1, 32: P OKEJ+1,32:POKEK+1,32:POKEH,42:POKEI,4 2:POKEJ, 42:POKEK, 42:POKE36876,0

50 GOTO30

60 FORM=200TO220:POKE36876,M:POKEN+30720 ,2:POKEN+30720,1:NEXT:POKE36876,0

62 IFH>NANDH<N+22THEN72

64 IFI>NANDI <N+22THEN74

66 IFJ>NANDJ<N+22THEN76

IFK>NANDK<N+22THEN78

70 SC=SC-5:GOTO82

POKE36877,160:POKEH,102:B=H:H=FNR(X): GOTO8Ø

74 POKE36877,150:POKEI,102:B=I:I=FNR(X): GOTO80

76 POKE36877,180:POKEJ,102:B=J:J=FNR(X): GOTO8Ø

78 POKE36877, 190: POKEK, 102: B=K: K=FNR(X)

80 SC=SC+10:POKEB, 32:POKE36877,0

82 PRINT" [HOME] [BLU] [RVS] [22 SPACES] [OFF] ": PRINT" [HOME] [WHT] SCORE ="; SC: I FSC>500THEND=5

84 GOTO3Ø

90 IFN<7724THENN=7724

92 IFN>8164THENN=8164

94 POKEN, 90:GOTO30

100 POKE36877, 220: FORC=38445TO38885STEP2 2: POKEC, 2: NEXTC: FORC=1T0100: NEXTC

110 FORC=38445TO38885STEP22:POKEC,1:NEXT C: POKE36877, Ø

120 PRINT" [WHT] GAME OVER"

130 FORC=1T01000:NEXT:POKE36879,27

140 PRINT" {CLR} (BLU) {2 DOWN} YOUR FINAL S CORE WAS [3 SPACES] ": PRINT" [RED] "; SC: PRINT"[BLU] [2 DOWN]

150 IF SC>TS THEN TS=SC

160 PRINT"HIGH SCORE = "; TS

170 PRINT"[GRN][3 DOWN]TRY AGAIN? (Y/N)"

180 GETA\$: IF A\$="Y"THEN 10

185 IF AS<>"N" THEN 180 190 PRINT"{BLU}":END

200 POKE36879,186:PRINT"[CLR][BLK]":PRIN TTAB(5); "\*\* DEFEND \*\* [2 DOWN] "

210 PRINTTAB(6); "BY REGENA"

220 PRINT" [2 DOWN] PRESS | TO MOVE UP":PR

- INT"PRESS CRSR DOWN TO GO DOWN"

  230 PRINT"{DOWN}PRESS F7 OR SPACE":PRINT
  "TO FIRE.{3 DOWN}"
- 240 PRINT"KEEP THE INVADERS FROMREACHING YOUR SIDE OF THE SCREEN."
- 250 PRINT" [2 DOWN] [RED] PRESS RETURN TO S
- 260 GETAS: IFAS=""THEN 260
- 270 IF ASC(A\$)=13 THEN 10
- 280 GOTO260
- 290 END

#### Program 4: Defend For The 64

- 1 TS=Ø:0=54272
- 2 DEF FNR(X)=1144+40\*(INT(RND(0)\*20)):GO TO 200
- 3 IFA\$=CHR\$(17)THENPOKEN,32:N=N+40
- 10 PRINT" {CLR}": POKE53281, 12:N=1464:SC=0
- 15 PRINT" [HOME] [53] [RVS] [40 SPACES] [OFF]": PRINT" [HOME] [WHT] SCORE ="; SC
- 20 POKEN, 90
- 22 I=FNR(X):J=FNR(X):K=FNR(X):H=FNR(X)
- 24 IFH=IORH=JORH=KORI=JORI=KORJ=K THEN 2 2
- 25 POKEH, 42: POKEI, 42: POKEJ, 42: POKEK, 42
- 30 GETA\$: IFA\$=CHR\$(136)OR A\$=CHR\$(32)THE N 60
- 32 IFA\$=CHR\$(94)THENPOKEN,32:N=N-40:GOTO
  90
- 34 IFA\$=CHR\$(17)THENPOKEN, 32:N=N+40:GOTO
- 35 L=L+1:IFL<DTHEN3Ø
- 36 H=H-1:I=I-1:J=J-1:K=K-1:L=0
- 37 IF(H-1024)/40=INT((H-1024)/40)THEN100
- 38 IF(I-1024)/40=INT((I-1024)/40)THEN100
- 40 IF(J-1024)/40=INT((J-1024)/40)THEN100
- 42 IF(K-1024)/40=INT((K-1024)/40)THEN100
- 44 POKEH+1,32:POKEI+1,32:POKEJ+1,32:POKE K+1,32:POKEH,42:POKEI,42:POKEJ,42
- 45 POKEK, 42: POKEH+O, 2: POKE I+O, 2: POKEJ+O, 2: POKEK+O, 2
- 50 GOTO30
- 60 FORM=200TO220:POKEN+O,1:POKEN+O,2:NEX
- 62 IFH>NANDH<N+40THEN72
- 64 IFI>NANDI<N+40THEN74
- 66 IFJ>NANDJ<N+40THEN76
- 68 IFK>NANDK<N+40THEN78
- 70 SC=SC-5:GOTO82
- 72 POKEH, 102:B=H:H=FNR(X):GOTO80
- 74 POKEI, 102:B=I:I=FNR(X):GOTO80
- 76 POKEJ, 102:B=J:J=FNR(X):GOTO80
- 78 POKEK, 102:B=K:K=FNR(X)
- 80 SC=SC+10:POKEB, 32
- 82 PRINT" [HOME] [53] [RVS] [40 SPACES] [OFF]": PRINT" [HOME] [WHT] SCORE ="; SC
- 83 IFSC>500THEND=0
- 84 GOTO30
- 90 IFN<1104THENN=1104
- 92 IFN>1984THENN=1984
- 94 POKEN, 90: POKEN+O, 0: GOTO30
- 100 FORC=55377T056257STEP40:POKEC,2:NEXT C:FORC=1T0100:NEXTC
- 110 FORC=55377TO55257STEP40:POKEC,1:NEXT
- 120 PRINT" [WHT] GAME OVER"
- 130 FORC=1T01000:NEXT:POKE53281,6:POKE53 280,14

- 140 PRINT"{CLR}{BLU}{2 DOWN}YOUR FINAL S
   CORE WAS{3 SPACES}":PRINT"{RED}";SC:
   PRINT"{BLU}{2 DOWN}"
- 150 IF SC>TS THEN TS=SC
- 160 PRINT"HIGH SCORE = ":TS
- 170 PRINT" [GRN] [3 DOWN] TRY AGAIN? (Y/N)"
- 180 GETAS: IF AS="Y"THEN 10
- 185 IF A\$<>"N" THEN 180
- 190 PRINT"[BLU]":END
- 200 POKE53281,12:PRINT"[CLR][BLK]":PRINT TAB(5); "\*\* DEFEND \*\*[2 DOWN]"
- 210 PRINTTAB(6); "BY REGENA"
- 220 PRINT"{2 DOWN}PRESS | TO MOVE UP":PR INT"PRESS CRSR DOWN TO GO DOWN"
- 230 PRINT" [DOWN] PRESS F7 OR SPACE": PRINT
  "TO FIRE. [3 DOWN]"
- 240 PRINT"KEEP THE INVADERS FROM"
- 245 PRINT"REACHING YOUR SIDE OF THE SCRE EN."
- 250 PRINT" {2 DOWN } {RED } PRESS RETURN TO S TART";
- 260 GETA\$: IFA\$=""THEN 260
- 270 IF ASC(A\$)=13 THEN 10
- 280 GOTO260
- 29Ø END

# Machine Language For Beginners

#### Program 1: VIC And 64 Disassembler

- 100 HE\$="0123456789ABCDEF":PRINT"{CLR}"
- 110 L\$="----":J\$="--->"
- 120 PRINT"{2 SPACES}DISASSEMBLER":PRINT: DIMM\$(15,15)
- 130 FORI=OTO15:FORB=OTO14:READM\$(I,B):NE
  XTB:NEXTI:PRINT"{CLR}";
- 140 REM START MAIN LOOP
- 150 PRINT"START ADDRESS (DECIMAL) ":INPUTS A:TA=SA
- 160 PRINT"{UP}{8 RIGHT}(HEX=";:DE=SA:ZX=
  3:GOSUB970:PRINTHS")"
- 170 IFSA<OTHENEND
- 180 I=SA
- 190 REM PRINT ADDRESS
- 200 PRINTI" ";
- 210 X=PEEK(I)
- 220 GOSUB1040
- 230 IFL%=150RM\$(H%,L%)="0"THENPRINT" ?
  {5 SPACES}"X:CK=0:LN=LN+1:GOTO260
- 240 PRINTMS (H%, L%);
- 250 GOSUB1070:IFEQTHENEQ=0
- 260 I=I+1
- 270 IFLN=18THENLN=0:GOTO1000
- 280 GOTO190
- 290 IFCK=12THEN320
- 300 B=PEEK(I+1):IFB>127THENB=((NOTB)AND2 55)+1:B=-B
- 310 BAD=I+2+B:PRINT"{3 SPACES}"BAD:I=I+1 :RETURN
- 320 IFH%>8THEN730
- 330 IFH%=2THENJ=1:GOTO750
- 340 IFH%=6THENPRINT:PRINTLS:EQ=1:RETURN
- 350 IFH%=6THENRETURN
- 360 PRINT
- 370 RETURN
- 380 IFCK=12THEN410

```
940 DATABNE, CMP, 0, 0, 0, CMP, DEC, 0, CLD, CMP,
390 PRINT" ("PEEK (I+1)"),Y"
                                                   0,0,0,CMP,DEC,CPX,SBC,0,0,CPX,SBC,IN
400 I=I+1:RETURN
410 PRINT" ("PEEK(I+1)",X)"
                                              950 DATAO, INX, SBC, NOP, O, CPX, SBC, INC, BEQ,
420 I=I+1:RETURN
                                                   SBC,0,0,0,SBC,INC,0,SED,SBC,0,0,0,SB
430 IFCK=12THEN460
                                                   C
440 PRINT" "PEEK (I+1)",X"
                                              960 DATAINC
450 I=I+1:RETURN
                                              970 REM MAKE DECIMAL INTO HEX
460 PRINT"{2 SPACES}"PEEK(I+1)
                                              980 H$="":FORM=ZXTOOSTEP-1:N%=DE/(16 M):
470 I=I+1:RETURN
                                                   DE=DE-N**16 M: H$=H$+MID$ (HE$, N*+1,1)
480 IFCK=12THEN510
                                              990 NEXT: RETURN
490 PRINT" "PEEK (I+1) ", X"
                                              1000 PRINT"TYPE C FOR" I
500 I=I+1:RETURN
                                              1010 GETK$: IFK$=""THEN1010
510 PRINT"{2 SPACES}"PEEK(I+1)
                                              1020 IFKS="C"THENSA=I:TA=SA:GOTO170
520 I=I+1: RETURN
                                              1030 INPUTSA: TA=SA: GOTO170
530 IFCK=12THEN510
                                              1040 REM ANALYZE H & L OF OPCODE
540 IFH%=9ORH%=11THENPRINT" "PEEK(I+1)",
                                              1050 H%=X/16:L%=X-H%*16
    YII
                                              1060 : RETURN
550 IFH%=70RH%=150RH%=50RH%=3THEN480
                                               1070 REM FIND ADDRESS TYPE & GOSUB
560 IFH%=13THEN440
                                              1080 CK=H%/2:IFCK=INT (CK) THENCK=12
570 PRINT:GOTO500
                                               1090 L%=L%+1
580 PRINT: RETURN
                                              1100 ONL%GOSUB290,380,730,1130,480,480,5
590 IFCK=12THEN730
                                                    30,1130,580,590,580,1130,610,680,70
600 I$="Y":GOTO750
610 IFCK=12THEN630
                                              1110 CK=0
620 I$="X":GOTO750
630 IFH%=6THENPRINT" (IND. {2 SPACES}";:I
                                              1120 LN=LN+1
                                               1130 RETURN
    =I+1
640 IFH%=2THEN750
                                               Program 2: RAMtest Fragment
650 IFH%=4THENPRINTJS;:GOTO750
660 IFH%=80RH%=100RH%=120RH%=14THEN750
                                               800 FORADRES=884T0930:READ DATTA:POKEADR
670 GOTO380
                                                   ES, DATTA: NEXTADRES
680 IFCK=12THEN750
                                               882 DATA169,8,133,58
690 IS="X":GOTO750
                                               888 DATA169,0,133,57,160,0
700 IFCK=12THEN750
                                               894 DATA24,141,0,4,145,57
710 IFH%=11THENI$="Y":GOTO750
                                               900 DATA209,57,240,21,152,72
720 I$="X":GOTO750
                                               906 DATA165,58,72,32,179,3
730 PRINT" { 3 SPACES } # "PEEK (I+1)
                                               912 DATA104,133,58,104,168,169
740 I=I+1:RETURN
                                               918 DATAO, 230, 57, 208, 7, 230
750 N=PEEK (I+1) +PEEK (I+2) *256
                                               924 DATA58,24,105,1,208,221,200
760 IFIS=""THEN800
770 IFI$="X"THENPRINT"{2 SPACES}"N",X"
                                               Program 3: Disassembly Of Fragment
780 IFIS="Y"THENPRINT"{2 SPACES}"N",Y"
                                               884
                                                    LDA
                                                           # 8
790 I$="":I=I+2:RETURN
                                                           58
800 PRINTN: I = I + 2
                                               886
                                                    STA
                                                           #
                                               888
810 RETURN
                                                    LDA
                                                           57
                                               890
                                                    STA
820 DATABRK, ORA, O, O, O, ORA, ASL, O, PHP, ORA,
                                               892
                                                    LDY
                                                           # 0
    ASL,0,0,ORA,ASL,BPL,ORA,0,0,0,ORA,AS
                                               894
                                                    CLC
                                                    STA 1024
830 DATAO, CLC, ORA, 0, 0, 0, ORA, ASL, JSR, AND,
                                               895
                                               898
                                                         (57),Y
                                                    STA
    0,0,BIT,AND,ROL,0,PLP,AND,ROL,0,BIT
                                                         ( 57 ), Y
840 DATAAND, ROL, BMI, AND, 0, 0, 0, AND, ROL, 0,
                                               900
                                                    CMP
                                                            925
                                               902
    SEC, AND, 0, 0, 0, AND, ROL, RTI, EOR, 0, 0, 0
                                                    BEQ
                                               904
850 DATAEOR, LSR, O, PHA, EOR, LSR, O, JMP, EOR,
                                                    TYA
    LSR, BVC, EOR, 0, 0, 0, EOR, LSR, 0, CLI, EOR,
                                               905
                                                    PHA
                                               906
                                                    LDA
                                                           58
860 DATAO, O, EOR, LSR, RTS, ADC, O, O, O, ADC, RO
                                               908
                                                    PHA
                                               909
                                                    JSR 947
    R, O, PLA, ADC
870 DATAROR, O, JMP, ADC, ROR, BVS, ADC, O, O, O
                                               912
                                                    PLA
                                               913
880 DATAADC, ROR, 0, SEI, ADC, 0, 0, 0, ADC, ROR,
                                                    STA
                                                           58
                                               915
                                                    PLA
890 DATAO, O, STY, STA, STX, O, DEY, O, TXA, O, ST
                                               916
                                                    TAY
                                                           # 0
                                               917
    Y,STA
                                                    LDA
900 DATASTX, BCC, STA, 0, 0, STY, STA, STX, 0, TY
                                               919
                                                           57
                                                    INC
                                               921
                                                            930
    A,STA,TXS,0,0,STA,0,LDY,LDA,LDX,0
                                                    BNE
910 DATALDY, LDA, LDX, 0, TAY, LDA, TAX, 0, LDY,
                                               923
                                                    INC
                                                           58
    LDA, LDX, BCS, LDA, 0, 0, LDY, LDA, LDX, 0
                                               925
                                                    CLC
920 DATACLV, LDA, TSX, 0
                                               926
                                                    ADC
                                                           # 1
930 DATALDY, LDA, LDX, CPY, CMP, 0, 0, CPY, CMP,
                                               928
                                                    BNE
                                                            895
                                               930
    DEC, 0, INY, CMP, DEX, 0, CPY, CMP, DEC
                                                    INY
```

## **Power BASIC**

#### 64 Searcher

- 40 T=49152:FORI=TTOT+150:READA:POKEI,A:C S=CS+A:NEXTI
- 50 IFCS<>20528THENPRINT"ERROR IN DATA ST ATEMENTS": STOP
- 60 PRINT" (CLR) SYS"; T; "TO START": END
- 100 DATA160,0,177,43,133,251,200,177,43, 133,252,160,0,177,251,208
- 110 DATA1,200,177,251,208,1,96,160,0,177 ,251,141,52,3,200,177
- 120 DATA251,141,53,3,200,177,251,133,99, 200,177,251,133,98,200,24
- 130 DATA165,43,105,5,133,67,166,44,144,1 ,232,134,68,177,251,240
- 140 DATA55, 162, 0, 193, 67, 240, 4, 200, 24, 144 ,242,192,0,240,10,136
- 150 DATA230, 251, 208, 2, 230, 252, 24, 144, 242 ,160,0,177,67,240,8,209
- 160 DATA251, 208, 218, 200, 24, 144, 244, 169, 3 5,32,210,255,166,99,165,98
- 170 DATA32,205,189,169,32,32,210,255,173 ,52,3,133,251,173,53,3
- 180 DATA133,252,24,144,134
- 190 DATA173,230,159,141,19,3,173,231,159 ,141,19,3,169,128,32,144,255,Ø

# **64** Explorer

#### BEFORE TYPING...

Before typing in programs, please refer to "How To Type COMPUTE!'s Gazette Programs" and "A Beginner's Guide To Typing In Programs" that appear before the Program Listings.

#### Single Drive File Copy

- 20 REM SINGLE DRIVE FILE COPY
- 40 POKE 52,31:POKE 56,31:CLR
- 45 FOR I=Ø TO 173
- 50 READ D:POKE 7936+I,D:NEXT
- 55 POKE 785,0:POKE 786,31
- 60 PL\$=CHR\$(19)
- 65 FOR I=1 TO 24:PL\$=PL\$+CHR\$(17):NEXT
- 70 FOR I=1 TO 39:CL\$=CL\$+" ":NEXT
- 75 CL\$=CL\$+CHR\$(13)+CL\$+CHR\$(13)
- 80 CL\$=LEFT\$(PL\$,21)+CL\$+CHR\$(145)+CHR\$( 145)
- 85 OPEN 15,8,15: REM OPEN ERROR CHAN
- 90 GOTO 1000
- 110 REM READ THE DIRECTORY
- 130 POKE 785,0: REM SELECT READ FUNCTION
- 140 PRINT#15, "I": OPEN 2,8,2, "\$"
- 150 NB=USR(2): REM LOAD DIR INTO MEM
- 160 CLOSE 2:GOSUB 800: REM CHECK ERROR
- 170 RETURN
- 210 REM DISPLAY DISK NAME
- 230 POKE 785,6: REM SELECT FETCH CHAR
- 240 PRINT LEFT\$(PL\$,3);CHR\$(18);
- 250 FOR K=142 TO 169
- 260 PRINT CHR\$(USR(K));:NEXT
- 270 PRINT CHR\$(146)
- 280 RETURN

- 310 REM PRINT DIRECTORY ENTRY DE
- 330 POKE 785,6: REM SELECT FETCH CHAR
- $340 \text{ IX} = (DE-1) \times 32 + 254 \text{INT} ((DE-1)/8) \times 2$
- 345 IF USR(IX)<128 THEN RETURN
- 350 TY=USR(IX)-128:IF TY=0 OR TY>3 THEN RETURN
- 360 FOR K=IX+3 TO IX+18
- 370 PRINT CHR\$(USR(K));
- 380 NEXT:PRINT TAB(16);",";
  390 PRINT MID\$("SPU",TY,1):RETURN
- 410 REM GET DESTINATION DISK
- 430 PRINT CL\$;
- 440 PRINT "INSERT DESTINATION DISK."
- 450 PRINT "PRESS "; CHR\$(18); "RETURN";
- 460 PRINT CHR\$(146); " WHEN READY."
- 470 GET DM\$: IF DM\$="" GOTO 470
- 480 IF DM\$<>CHR\$(13) GOTO 470
- 490 PRINT#15,"I": RETURN
- 510 REM GET A FILE TO COPY
- 530 PRINT CL\$;: IF EN=63 GOTO 580
- 540 IF UE=128 THEN PRINT NMS; " TOO LARGE
- 550 IF EN=62 THEN PRINT NM\$; " NOT FOUND.
- 560 PRINT "ENTER FILE, TYPE": NMS="":EN=0: UE=Ø
- 570 INPUT NM\$, TY\$: RETURN
- 580 PRINT NM\$; " EXISTS. ENTER NEW NAME"
- 590 EN=0:NMS="":INPUT NMS:RETURN
- 610 REM READ THE FILE
- 630 POKE 785,0: REM SELECT READ FUNCTION
- 640 OPEN 2,8,2,NM\$+","+TY\$+",R"
- 650 GOSUB 900: IF EN <> 0 THEN CLOSE 2: RETU
- 660 NB=USR(2): REM READ THE FILE
- 670 CLOSE 2:GOSUB 800:REM CHECK RESULTS
- 680 RETURN
- 710 REM WRITE THE FILE
- 730 POKE 785,3: REM SELECT WRITE FUNCTION
- 740 OPEN 2,8,2,NM\$+","+TY\$+",W"
- 750 GOSUB 900: IF EN <> 0 THEN CLOSE 2: RETU
- 760 NB=USR(2): REM WRITE THE BYTES
- 770 CLOSE 2:GOSUB 800: REM CHECK RESULTS
- 780 RETURN
- 810 REM CHECK USR() RETURN VALUE
- 830 NB=NB-(NB<0)\*65536
- 840 IF NB<61440 THEN UE=0:RETURN
- 850 IF NB=61440 THEN UE=128:RETURN
- 860 PRINT CL\$;
- 870 IF PEEK(785)=0 THEN PRINT "READ";
- 880 IF PEEK(785)=3 THEN PRINT "WRITE";
- 890 PRINT " ERROR #"; NB-61440: END
- 910 REM READ ERROR CHANNEL
- 940 INPUT#15, EN, EM\$, ET, ES
- 950 IF EN=0 OR EN=62 OR EN=63 THEN RETUR
- 960 CLOSE 15:PRINT CLS:
- 970 PRINT "DISK ERROR #"; EN
- 980 PRINT LEFT\$ (PL\$, 22); EM\$: END
- 1010 REM MAIN ROUTINE
- 1030 PRINT CHR\$(147);: REM CLEAR SCREEN
- 1040 PRINT "{7 SPACES}SINGLE DRIVE FILE COPY"
- 1050 PRINT: PRINT "READING DIRECTORY"
- 1060 GOSUB 100: REM READ THE DIRECTORY
- 1070 GOSUB 200: REM DISPLAY TITLE
- 1080 NS=INT((NB+1)/254)
- 1090 IF NS=1 GOTO 5000: REM NO FILES
- 1100 DS=1
- 1110 IF NS<=DS THEN DS=1:REM START OVER

```
1120 PRINT LEFT$ (PL$, 4);
1130 BE=(DS-1)*8+1:LE=BE+15
1140 IF DS+1=NS THEN LE=BE+8
1150 FOR DE=BE TO LE
1160 GOSUB 300: NEXT: REM DISPLAY FILES
1170 FOR I=PEEK(214) TO 20: REM CLEAR
1180 PRINT "[20 SPACES]"
1190 NEXT
1200 GOSUB 500: REM GET FILE NAME
1210 IF NM$="" THEN DS=DS+2:GOTO 1110
2010 REM COPY THE FILE
2030 PRINT CL$;
2040 PRINT "READING ": NMS
2050 GOSUB 600: REM READ THE FILE
2060 IF EN=62 OR UE=128 GOTO 1200
2070 BC=NB: REM SAVE COUNT
2080 GOSUB 400: REM GET DEST. DISK
2090 PRINT CLS; "WRITING "; NM$
2100 GOSUB 700: REM WRITE THE FILE
2110 IF EN=0 GOTO 3000
2120 GOSUB 500: REM GET NEW FILE
2130 IF NM$ <> "" GOTO 2098
2140 PRINT CLS; "FILE NOT COPIED"
2150 GOTO 3100
3010 REM DISPLAY COMPLETION STATUS
3030 PRINT CL$;
3040 IF NB<>BC GOTO 3060
3050 PRINT "COPY SUCCESSFUL. [2 SPACES]";
     :GOTO 3070
3060 PRINT "ERROR. ONLY "; NB; " OUT ";
3070 PRINT BC; "BYTES COPIED."
3100 PRINT "PRESS "; CHR$(18);
3110 PRINT "RETURN"; CHR$(146);
3120 PRINT " TO COPY ANOTHER FILE"
3130 GET DM$: IF DM$="" GOTO 3130
3140 IF DM$=CHR$(13) GOTO 1000
315Ø END
4010 REM NO FILES ERROR HANDLING
4030 PRINT LEFTS(PLS, 21);
4040 PRINT "NO FILES ON THIS DISK."
4050 PRINT "PRESS RETURN TO TRY ";
4060 PRINT "ANOTHER DISK.";
4070 GET DM$: IF DM$="" GOTO 4070
4080 IF DM$=CHR$(13) GOTO 1000
4090 END
10000 DATA 76,15,31,76,88,31,76,154
10010 DATA 31,108,3,0,108,5,0,32
10020 DATA 9,31,152,170,32,198,255,168
10030 DATA 176,57,169,0,133,251,169,32
10040 DATA 133,252,160,0,32,207,255,145
10050 DATA 251,230,251,208,2,230,252,165
10060 DATA 144,208,13,165,252,201,160,14
10070 DATA 235,32,204,255,160,0,240,19
10080 DATA 164,144,32,204,255,192,64,208
10090 DATA 10,164,251,165,252,56,233,32
10100 DATA 76,12,31,169,240,76,12,31
10110 DATA 32,9,31,152,170,32,201,255
10120 DATA 168,176,240,165,251,141,174,3
10130 DATA 165,252,141,175,31,169,0,133
10140 DATA 251,169,32,133,252,160,0,177
10150 DATA 251,32,210,255,164,144,208,20
10160 DATA 230,251,208,2,230,252,165,252
10170 DATA 205,175,31,144,234,165,251,20
10180 DATA 174,31,144,227,32,204,255,76
10190 DATA 73,31,32,9,31,132,251,24
10200 DATA 105,32,133,252,160,0,177,251
10210 DATA 168,169,0,76,12,31
```

## **VICreations**

#### BEFORE TYPING...

Before typing in programs, please refer to "How To Type COMPUTE!'s Gazette Programs" and "A Beginner's Guide To Typing In Programs" that appear before the Program Listings.

```
Rolling Dice
1 POKE36879, 27:SC=7771:CO=38491:X=RND(-TI
   ):GOTO10
2 A=A+4: RETURN
3 A=A+7: RETURN
10 PRINT" {CLR} [DOWN] (BLK) YOU THREW A:
    [DOWN]"
20 PRINT" [2 SPACES] 0 5 T P"TAB (13) "O
    £5 T}P"
30 PRINT"[2 SPACES] EG3 "TAB(8) "EM3 "TAB
    "EM3"(91)"EG3"(E1)
40 PRINT" [2 SPACES] EG3 "TAB(8) "EM3 "TAB
    (13) "EG3 "TAB(19) "EM3"
50 PRINT"{2 SPACES} EG3 "TAB(8) "EM3 "TAB
    (13) "EG3 "TAB(19) "EM3"
60 PRINT"{2 SPACES} EG3 "TAB(8) "EM3 "TAB
    (13) "EG3"TAB(19) "EM3"
70 PRINT"{2 SPACES}EG3"TAB(8)"EM3"TAB
    (13) "EG3" TAB(19) "EM3"
80 PRINT" [2 SPACES] LE5 @3@"TAB(13)"L
    E5 @3@(BLU)"
9Ø A=SC:B=81:FORC=1TO3:POKEA,B:GOSUB2:POK
    EA, B:GOSUB3: POKEA, B:GOSUB2
100 POKEA, B: A=A+29: NEXT
110 FORD=1TO25:A=CO:FORC=1TO3
112 Cl=INT(RND(1)*8)+Ø
114 C2=INT(RND(1)*8)+Ø
116 C3=INT(RND(1)*8)+0
118 POKEA, C1: GOSUB2: POKEA, C2
120 GOSUB3:POKEA, C3:GOSUB2:POKEA, C1:A=A+2
150 NEXTC: NEXTD
160 D1=INT(RND(1)*6)+1
170 D2=INT(RND(1)*6)+1
180 A=SC:B=32:FORC=1TO3:POKEA,B:GOSUB2:PO
     KEA, B:GOSUB3:POKEA, B:GOSUB2
185 POKEA, B: A=A+29: NEXT
190 A=CO:B=0:FORC=1TO3:POKEA,B:GOSUB2:POK
     EA, B: GOSUB3: POKEA, B: GOSUB2
195 POKEA, B: A=A+29: NEXT: POKECO+46, Ø: POKEC
     0+57,0
200 A=0:OND1GOSUB210,215,220,225,230,235
205 A=11:OND2GOSUB210,215,220,225,230,235
     :GOTO300
210 POKESC+46+A,81:RETURN
215 POKESC+A, 81: POKESC+92+A, 81: RETURN
22Ø POKESC+A,81:POKESC+46+A,81:POKESC+92+
     A,81:RETURN
225 POKESC+A,81:POKESC+4+A,81:POKESC+88+A
      ,81:POKESC+92+A,81:RETURN
230 POKESC+A, 81: POKESC+4+A, 81: POKESC+46+A
      ,81:POKESC+88+A,81:POKESC+92+A,81
232 RETURN
235 POKESC+A, 81: POKESC+4+A, 81: POKESC+44+A
     ,81:POKESC+48+A,81:POKESC+88+A,81
237 POKESC+92+A, 81: RETURN
```

300 PRINTTAB(4)" [DOWN] "D1; TAB(15)D2

310 FORT=1T01500:NEXTT:GOT010

## TeleTerm 64

- 1 CLOSE2: RESTORE: CLR 2 OPEN2, 2, 3, CHR\$ (6+32)+CHR\$ (32+64) 5 PRINT" {CLR}" 6 POKE53280,0:POKE53281,0 10 REM 64 TO ASCII 20 DIMO% (256) 3Ø FORX=ØTO255 35 0%(X)=X40 IFO%(X)>64ANDO%(X)<99THENO%(X)=O%(X)+ 50 IFO%(X)>192ANDO%(X)<219THENO%(X)=O%(X )-128 51 0%(20)=127 52 0%(133)=8 53 REM SPECIAL FUNCTIONS (OUT) CAN GO HE 60 NEXTX 70 REM ASCII TO 64
- 8Ø DIMI%(256) 90 FORY=0TO256 100 IFI%(Y)>64ANDI%(Y)<9ITHENI%(Y)=I%(Y) +128 110 IFI%(Y)>96ANDI%(Y)<123THENI%(Y)=I%(Y )-32 123 18(8)=157 124 I%(Y)=Y 125 REM SPECIAL FUNCTIONS (IN) CAN GO HE RE) 130 NEXTY 140 PRINT"READY" 145 FORT=1TO100:NEXT 210 PRINTCHR\$(14); "[CLR]"; 300 GETO\$: IFO\$=""THEN400 320 B%=ASC(O\$):O%=O%(B%):O\$=CHR\$(O%):PRI NT#2,0\$;:POKE646,1 400 GET#2, I\$: IFI\$=""THEN300 420 A%=ASC(I\$):I%=I%(A%):I\$=CHR\$(I%):PRI NTIS;:GOTO300 45Ø END

# Bug-Swatter: Modifications And Corrections

A few errors in our Premier Issue of COMPUTE!'s Gazette have been brought to our attention by readers:

• In "Skydiver" for both the VIC and 64, a quirk in the way the printer listed the program makes it unclear that two spaces should be typed in line 100. The absence of these spaces causes the plane to appear as a continuous streak. A space should be typed before pressing the RVS key each time in line 100. Here is a proper listing:

100 PRINT"{HOME}{DOWN}";TAB(A);"{OFF} {RV S}E\*3{2 LEFT}{DOWN}{OFF} {RVS}E2 I3": A=A+1

• In the column "Machine Language For Beginners," the sample program fell victim to the compatibility problem we explained in "Commodore 64 Video Update" in the same issue. In that article we described how a change to the Commodore 64's video chip has altered the clear-screen routine in newer-model 64s. This means that some of you with computers affected by the change saw nothing but a blank screen when you tried the sample program accompanying "Machine Language For Beginners."

For a fix, try typing this small routine before running the sample program:

FOR X=1 TO 1000:POKE 55295+X,1:NEXT
[Press RETURN]

As explained on page 44 of the Premier Issue, this fills color memory with the code for white so that characters POKEd directly into screen memory will actually appear. It takes several seconds to execute. There are several other, faster ways of accomplishing the same thing; watch future issues.

• In the "VICreations" column, an equals sign was inadvertently omitted from Program 5 on page 77. Line 40 should read:

40 TI\$="000000":SYS7168:PRINT TI/60:END

This statement resets the VIC-20's built-in realtime clock to zero, jumps to the machine language routine, and then prints the elapsed time in seconds before ending the program. Without the equals sign, line 40 would result in an error message.

We also received a modification for a program in the Premier Issue:

 "Alfabug" can be changed so that the child must press a key to move the bugs just one step instead of the whole length of the race course.
 Helen J. Festa suggests altering line 115 in either the VIC or 64 version so that "THEN81" reads "THEN76". The complete line should look like this:

#### 115 CR=CR+IN:IN=IN\*-1:IFF<53THEN76

We appreciate receiving both corrections and suggested modifications from readers. Please address them to:

Bug-Swatter c/o COMPUTE!'s Gazette P.O. Box 5406 Greensboro, NC 27403





-Character color and mode set for each character, and screen color commands.

-B Power magnification for editing area.

-Ax5 animation area cycles through as many as eight user-selected character collections.

-Ax6 animation area cycles through as many as eight user-selected character collections.

-Coaracter collections devices.

-Loads set from all input devices.

-Coaracters edited at one time.

-Fits in an unexpanded VIC-20.

-Em64 and EXPANDED VIC-20 VERBION -256 characters edited i 192 available at one time for CBM64, 64 available for VIC-20.

-90 degree rotation command.

-Move command shifts pixels of one character, as a group, up, down, right, or left.

-VIC-20 program fits in any VIC with at least an BK expansion.

Please specify the type of computer, and if it is expanded.

CMSSIII-II,7 SIMILIFALIS (CA REI AND SI TALI)

Just Another Software Co., Dept. A9

P.O. Box B93, Palo Alto, CA 94301

#### GATOS INTERNATIONAL

C-64 SOFTWARE

\$12.95 GATOS LETTER Prints Letters to Paper or Tape \$12.95 MEOWDEM Outputs to Screen or Paper (ABOVE FOR MODEL 1525 PRINTER)

GATOS HOME MANAGEMENT SYSTEM INVENTORY CHECKBOOK FILE LIBRARY

\$9.95 each all 4 for \$26.95 ROCKY LARUE'S CASINO \$29.95 Let Mr. LaRue show you his casino!

> SLOTS - BLACKJACK - KENO -POKER - CRAPS and Madam Magenta's Lounge!

GATOS INTERNATIONAL

**218 ROSE** SF. CA 94102

#### Wasting Money? We Have the World's Most Cost Effective Development System.



+ Prices

Promqueen 64

8K board w 1 Eprom 16K board w 1 Eprom

8K ROM board

w/1 Eprom-C64

- Includes Hexkit 1.0. a powerful 100% machine code editor debugger utility program that makes coding for 8-bit Micros a snap.
- Program from Commodore VIC-20 keyboard into built-in 4K ROM emulator
- Jumper to target ROM socket
   Test programs in circuit
   Built-in EPROM programmer and
- power supply Burns & runs EPROMS for the Commodore VIC-20, too

PROMQUEEN CARTRIDGE ONLY \$199 U.S. \$269 CAN. U.S. Can

Can. \$299.00 \$399.00 \$ 29.95 \$ 39.95 \$ 39.95 \$ 49.95 \$ 39.95 \$ 49.95

Distributed in U.S. by Arbutus Total Soft, Inc.

4202 Meridian, Suite 214 Bellingham, WA 98226 Ph. 800-426-1253, in Washington 206-733-0404

Distributed in Canada by

**IBC/Distribution Canada** 4047 Cambie St., Vancouver, BC V5Z 2X9 Ph. 604-879-7812

#### COMMODORE 64= **American Peripherals**

EDUCATIONAL
(on lape)
644 Type Tufor 19.95
645 Assembly Language
Tufor 19.95
647 Factional Parts 14.95
648 Fractional Parts 14.95
649 Tufor 14.95
649 The Tufor 14.95
649 The Tufor 14.95
649 Many Addition 14.95
649 Many Addition 14.95
649 Many Addition 14.95
640 Many Addition 14.95
641 Maps and Capitals 19.95
643 Maps and Capitals 19.95
643 Sprite Edition 19.85
904 Sound Symmester Tufor 19.
659 Diagramming
Sentences 14.95
659 Mont-Less 14.95
659 Mont-Less 14.95
659 Mont-Less 14.95
658 String AVERAGES 14.95
658 String AVERAGES 14.95
658 String AVERAGES 14.95
659 Mont-Less 14.95
650 EDUCATIONAL

American Peripherals 122 Bangor Street Lindenhurst, NY 11757

Please send your complete 84K catalog

Writers. programmers...

COMPUTE!'s Gazette is looking for articles on the VIC and 64.

#### HOW TO MAKE MONEY with your **VIC 20**

**COMMODORE 64** PERSONAL COMPUTER

You've made the investment-now spend just \$4.95 more to learn how to get it all back-and more. New 1983 compendium of practical, proven methods for operating a profitable business right in your own home has just been published. Includes latest software listings. Sent postpaid the same day we receive your check for \$4.95.

Practical Ap Box 336 Edwardsbu	rg, MI 49112	SEND	
Name			
Name			
Address City			



STX-80 (Thermal) . 60 cps . \$175 Gemini-10x.....120 cps . \$315 Gemini-15 ..... 100 cps . \$415

Send check or money order, plus \$11 (shipping/handling). Calif add 6% tax.
TO: COMPUTER OUTLET 5857 Mission Gorge Rd., San Diego, CA 92120 SEND ME STX-80 Gemini 10X Zip Address State Driver's Lic # Ехр. \_\_ Allow 1 week for delivery No C.O.D.

And now for your

Note

Pro

Call

301-366-8138



Note Pro Bridge-Copyable machine language routine which can be added to your programs to give high speed SID control and play of Note Pro files Tape-\$24.95, Disk-\$27.95

Powerful Utility Software

for creating

\* SOUND EFFECTS

\* HI-RES GRAPHICS

Note Pro I-Starter sound and music editor. Tape-\$24.95, Disk-\$27.95

Note Pro II - Advanced sound

and music editor. Tape-\$45.95, Disk-\$49.95

Plot-a-lot - Hi-res drawing board Use hi-res screens in your own programs. Tape-\$14.95, Disk-\$17.95

Visa/MC \* Order Today

\* Dealer Inquiries Welcomed

Electronic Industries

P.O. box 7167 100 W. 22nd Street Balto., Md. 21218

Free Brochure!

# ATARI AND VIC-20 CONFRONTATION AT VEGA THREE: The spacewar strategy-adventure game that transforms your computer into a starship. Realistic tactical displays, intelligent enemy ships and full-blown command logic make this one a galactic commander's dream! (16k required) \$12.95 on cassette TRIPLE PLAY: Three games for less than the price of one: X-Patrol, Pickups, and Balls! (no expansion required)

\$9.95 on cassette Send check or m/o to:

> P.O. Box 51545 Jacksonville Beach, FL 32250

Prices include postage/handling. Florida residents add 5% sales tax. Atari & VIC-20 are registered trademarks

\$ PAYROLL \$

- \* USER Friendly
- PRINTS Employee Pay Stub
- \* W-2's At the end of year.
- \* FEDERAL & F. I. C. A. STATE Calculations
- \* TOTALS FOR QUARTERLY TAX REPORTS: Prints all emoloyees on file pives you their combined totals.
- \* FULL DOCUMENTATION ONLY \$89.95 C-64 DISK ONLY

J. D. Warren P. O. Box 297 Clallam Bay, Wa. 98326 PHONE 206-963-2693

#### FREE OFFER!

#### COMPUTER CASSETTES 58¢

FREE VIC-20 Compatible "Party Trivia Game" with each order of 20 or more C-10's

- C-10 Length 5 Screw Shell/Free Labels
- Lifetime money back guarantee Storage Box add 12¢ each
- \$2.00 shipping charge any quantity (Canadian orders \$4.00 shipping)
- NJ Residents add 6% sales tax Send check or money order to

#### PARALLEL SYSTEMS

**Box 772** Blackwood, NJ 08012 609-227-9634

#### **BUDGET AIDE \$69.95**

Family budget assistance in money management, menu driven, chart of accounts, user define categories, integrated checkbook with reconciliation, color graph analysis of budget management and more.

#### **DDB-ONE \$89.95**

Relational data base for your 64. Minimal set-up time required with the self prompting aids. Search, Text Retrieval, Field Editing, Auto File Advance, Flagged Files, Any Print Format, and all this from the screen.

Dealer inquiries are welcomed.

(send check or money order and \$1.50 for handling)

To: MicroTechniques P.O. Box 192 Chesterfield, MO 63017

#### **BIBLE Software**

For Commodore 64™ Bible learning games for home and Sunday school. Action game JONAH and the WHALE only \$16.95. Order or request information to:

**BIBLE Software** 

4169 S.E. Davidson Albany, Oregon 97321

#### A COMPUTER WITH WHEELS? WELL . . . ALMOST



POWERMASTER™ MOBILE POWER SUPPLY FOR YOUR CAR OR VAN

For ATARI® VCS game console or computer or COMMODORE VIC\* or 64\*. Just plug POWERMASTER Into your car's cigarette lighter and you're ready to travel. Designed to protect your computer. Great for business or vacations. Keeps the kids happy, too.

DISTRIBUTORS INVITED Call RANDOM ACCESS MARKETING P.O. BOx 1561, Newport Beach, CA 92663 (714) 640-5119

Manufacturer, HIGH TECH ENTERPRISES 43 Corporate Plaza, Suite 202, Newport Beach, CA 92660

#### COMMODORE 64 **OWNERS ONLY**

· SHARE · LEARN · ENJOY ·

Monthly Newsletter

 Public Domain Software · Reports of Recent 64 Articles

Local Chapter Meetings

 Product Discounts - Service Advice Bi-Monthly Magazine . Advice on Training

**Annual Convention** 

Member Bulletin Board

Send Name, address, phone no. and annual dues (\$25) to:

The Commodore 64 Users Group P.O. Box 572 Glen Ellyn, Illinois 60137

#### Or Call:

(312)790-4320 (weekdays 9:00 am - 5:00 pm - Central Time) "An independent not-for-profit organization"

# **ADVERTISERS INDEX**

Read	ler Service Number/Advertiser Page	ı	Reader Service Number/Advertiser	Page
102	Aardvark L.T.D		Micro Digital	43
	Abacus Software		122 Microlog	47
103	Academy Software		123 MicroSystems Development, Inc	45
-	Accalade Computer Products 107		MicroTechniques	127
	AdVentures		MicroWare Distributing Inc.	109
	American Peripherals		Micro World Electronix Inc.	79
104	A-1 Computer Services		124 Midwest Micro Inc.	
105	Apropos Technology		Olympic Sales Company	
105	Arbutus Totalsoft Inc		Parallel Systems	127
100			125 Parsec Research	
107	Bible Software			
	Boone Corporation		Practical Applications	
	Broderbund Software IFC		126 Precision Technology, Inc.	
	Bytes & Pieces		127 Professional Software Inc.	
	Byte-Ryte		The Program Store	61
111	Cardco, Inc IBC		128 Progressive Peripherals & Saftware	103
	Cass-A-Tapes		129 Protecto Enterprizes	75
112	Castle Software		Quality Computer	
	Cedar Island Software 127		130 Random Access Marketing	
113	Century Micro Products 97		Rondom Access Marketing	127
	Comm*Data Computer House, Inc 31		Rainbow Computer Corporation	91
	Commodore Business Machines Inc BC		Screenplay	25
114	Commodore 64 Users Group		Selective Engineering Technology	36
	Compu Sense		Sierra On-Line	
	Compu Sense		Sim Computer Products Inc	35
	Compu Sense		SJB Distributors Inc.	101
115	Compu Sense		131 Skyles Electric Warks	87
	Compu Sense		SMA	35
	Compu Sense		Soft-Aware	57
	Computer Moil Order		Software Guild	
114	Computer Moli Order		Southern Solutions	
	ComputerMat			
117	Computer Outlet		Spinnaker	2,3
	Computer Outlet		132 Star Micronics	
	Computer Software Associates		133 Synapse	
	Creative Software		<b>134</b> T & F Software	
	Data Equipment Supply 103		Toylormade Software	
	Eostern House		Technical Products	
118	Electronic Lob Industries		<b>135</b> Timeworks, Inc	23
	Foxfire System, Inc		136 Toronto Pet Users Group	77
119	French Silk		137 Totl Software, Inc.	29
	French Silk		Tri-Micro	19
	Gatos International		Tronix	11,12,13
	Genesis Computer Corporation 81		U.S. Technologies	105
	Hewitt's National Wholesale		Victory Software Corp	67
	House of Software 90		Voice World	97
	Human Engineered Software		York 10 Computerware	57
	Hytec Systems		, or a composition of the transfer	
	Institutional Computer Development Corp 37	-	the area and the second of the	
	Interesting Software			
120	Jini Micro-Systems, Inc		COMPUTE!'s First Book of VIC	
120			COMPUTE!'s Gazette	33
101	J. O. Warren			
121	Just Another Software Co	1		
	Lightning Software			
	Little Wizard Monufacturing 57			

# A Cartridge Word Processor for the VIC-20°...



# WRITE NOW!

The WRITE NOW! Word Processor provides you with the easiest to use & fastest to learn format available for your VIC. It gives you the features you expect in a professional word processor & some unique features not available in any other VIC word processor.

With WRITE NOW! you have unlimited recall of often used text: alobal string search makes it easy to find or replace any copy. Editing copy is made easy with simple commands and the full block command enables you to move or delete blocks of copy. You can insert or delete text at will as you scroll up or down through your document line by line, page by page, or you can jump directly to the beginning or the end of your document. WRITE NOW! gives you the option of text centering & justification, along with the use of multiple line headers & footers. Page numbering can be set at the top or bottom of a page and either in Arabic or Roman numbers.



- allows the use of up to 1-3k and 2-16k RAM cartridges in the combination of your choice
- optional joystick control for scrolling.

Included with WRITE NOW! is a 30 minute audio cassette instruction course and the easy-to-understand instruction booklet—all for the Manufacturer's Suggested Retail Price of \$39.95.

Other features of WRITE NOW! include:

- program on cartridge (time not wasted loading from disk or tape)
- works in an unexpanded VIC-20®
- save text to tape or disk
- sends any 'special' codes to the printer — even in the middle of text (special codes are 'user-definable')
- up to 38k of text storage more on-line storage than any other word processor for the VIC-20®



See a complete line of American made Cardco Products at a computer store near you, today.

313 Mathewson • Wichita, Kansas 67214 • (316) 267-6525



# IF PERSONAL COMPUTERS ARE FOR EVERYBODY, HOW COME THEY'RE PRICED FOR NOBODY?

A personal computer is supposed to be a computer for persons. Not just wealthy persons. Or whiz-kid persons. Or privileged persons.

But person persons.

In other words, all the persons whom Apple, IBM, and Radio Shack seem to have forgotten about (including, most likely, you).

But that's okay. Because now you can get a high-powered home computer without taking out a second mortgage on your home.

It's the Commodore 64. We're not talking about a low-priced computer that can barely retain a phone number. We're talking about a memory of 64K. Which means it can perform tasks most

\$1395\*

LE® Ile 64K TRS-80® I

other home computers can't. Including some of those that cost a lot more. (Take another look at the three computers above.)

By itself, the Commodore 64 is all the computer you'll ever need. Yet, if you do want to expand its capabilities some day, you can do so by adding a full complement of Commodore peripherals. Such as disk drives. Modems. And printers.

You can also play terrific games on the Commodore 64. Many of which will be far more challenging than those you could ever play on a game machine alone

And as great as all this sounds, what's even greater-sounding

is the price. It's hundreds of dollars less than that of our nearest competitor.

So while other companies are trying to take advantage of the computer revolution, it seems to us they're really taking advantage of something else:

Their customers.

ишиниши

FEIG

\*Manufacturers' suggested list prices as of March 20, 1963. Monitor included with TRS-80 ill only. Commodore Business Machines, PO. Box 500R, Conshohocken, PA 19428; Canada-3370 Pharmacy Avenue, Agincourt, Ont., Can. M1W 2K4.



