
**ISSUE 9** 

OCTOBER / NOVEMBER, 1982

**VOLUME IV, ISSUE 5** 



The Independent U.S. magazine for users of Commodore brand computers.

for fast development of fast, tight programs...

step beyond FORTH, to

**RPL** 

High speed, low memory requirements, and user-friendly development tools are no longer mutually exclusive. Reverse Polish Language, a FORTH-like language now available for the PET and CBM computers, is faster than FORTH, easier to debug than BASIC, and more space-efficient than any other language known, including assembly language. Here's what Loren Wright, MICRO magazine's PET Vet, says about it:

"RPL is generally faster and more conservative of memory than FORTH . . . RPL will serve well the need for a language that is faster than BASIC yet easier to program than assembly language. The package is well-thoughtout and well-documented."

RPL uses the ordinary Commodore BASIC screen editor for program entry and editing. And the full power of BASIC, in both immediate and program modes, remains available to the user throughout a development session. The RPL Compiler and Symbolic Debugger reside in the top 8K of memory, ready to be invoked at any time, directly from BASIC, via the commands "compile" and "debug". RPL source code is saved to disk or cassette just like BASIC source, and is compiled memory-to-memory for quick compilation turnaround and instant source accessibility. RPL supports separate compilation of program modules through the use of the compiler's "global symbol" features, which also permit the development of true "subroutine libraries".

The language itself is concise and straightforward, making it much easier to learn and master than most other computer languages. A total of only 47 special keywords and symbols provide the following capabilities:

- Nestable, multi-line IF . . . THEN . . .
   ELSE constructs.
- Nestable FOR . . . NEXT loops.
- Named subroutines and functions of arbitrary length.
- Compile-time constants and code ORGability.

- Full 16-bit integer arithmetic and logical manipulations.
- · Built-in character-string handling.
- Stack-management directives including n-index, n-rotate.
- GET, INPUT, and PRINT operators
- Forward and backward symbolic references, including GOTO.
- Easy access to machine language.
- Predefined arrays with numeric and/or string contents.
- Local and global symbols.

... and much more. The 60-page RPL manual is clear and well-organized, making the language easy to learn and easy to use: Loren Wright says that "the documentation is about the best I have ever seen."

The Samurai RPL Symbolic Debugger is a screen-oriented, object-level debug facility using a soft-key-driven command syntax for ultra-ease of use. Features included are:

- Full visibility into both stacks at all times.
- Single-stepping, with source-level next-step display.
- Breakpointing in both auto-singlestep and "go" modes.
- Address specification using expressions with symbols.
- · Stack-edit capability on both stacks.
- Debugger video usage is transparent to target program.
- Extra run-time error-checking during debugging only.

... and, of course, much more. Here's what **Robert Baker**, author of the PET-pourri column in Kilobaud Microcomputing, says about it:

"RPL offers an unbeatable combination of speed, memory space efficiency, and ease of use. It is well-designed, well-implemented, and well-documented, and it deserves the serious consideration of every PET/CBM programmer. The Samurai RPL Symbolic Debugger, in particular, must be seen to be believed."

The compiler includes a special option making it very easy for you to create "execute-only" object modules from which all development-utility software and memory allocations have been excluded. The price you pay for the compiler also includes an unlimited license to resell the RPL "run-time library" (not the compiler) in conjunction with "execute-only" application object modules of your own.

The Samurai RPL Compiler is now available at the special introductory price of \$49.95, which includes the manual in a nice 3-ring binder and First Class postage within the continental U.S. Media supplied is of top quality, and is not copy-protected (this permits you to make backups for yourself without hassles). Compiler and debugger together are \$80.91, complete. Manuals are available separately at \$10.00 and \$4.00, respectively, and will be credited toward software purchase. Please specify machine type, memory size, ROM version, and media type (cassette, 4040, or 8050 diskette) when ordering.

Order anytime, day or night, 7 days a week

Outside Florida:

800-327-8965

(ask for ext. 2)

Within Florida: 305-782-9985

VISA and Master Charge accepted
All orders shipped within 2 days of receipt

(For technical inquiries, please phone 305-782-9985)

For more information, or to order by check or money order, please write:

SAMURAI SOFTWARE P.O. Box 2902 Pompano Beach, FL 33062

The <u>Midnite Software Gazette</u> was published quarterly from September 1980 to July 1982 by members of the Central Illinois PET Users Group, and paid for by donations and ads. It went to all who provided stamped self-addressed envelopes. Beginning with this issue, the <u>Midnite</u> also goes to subscribers of <u>The PAPER</u>, one of the first PET resources, adopting their subcription policies. This means:

- \* The Midnite/PAPER is published bi-monthly by Midnite Software, Inc.
- \* Subscriptions cost \$20 (US) via first class mail in the U.S., \$25 (CDN) in Canada, \$30 by surface mail overseas, and \$40 via air mail overseas.
  - \* Pre-paid camera-ready advertisements now cost \$100 per page.
  - \* Orders of 6+ copies to one address are welcome, at one-half cost.
  - \* The Midnite/PAPER now also accepts articles, as well as reviews.
  - \* The Midnite/PAPER has the large format and type of The PAPER.

\*

#### TABLE OF CONTENTS

### MIDNITE SOFTWARE GAZETTE

NOTES:	CBM/PET/64 REVIEWS:
Midnite Meanderings, by Jim Strasma2	Book Reviews17
ATUG Notes, by Brent Anderson4	Business Reviews: Accounting18
CBM/PET Programming Notes5	Data Base Managers19
CBM 64 Notes, by Ken Penny7	Word Processors, Other19
Commodore Notes9	Education Reviews20
Competitor Notes10	Game Reviews20
Copyright Notesll	Ham Radio Reviews21
Dealer Notes12	Hardware Reviews: Computers22
Disk Notes12	Disk Drives, Printers23
Education Notes12	Interfaces, Upgrade Modules24
Ham Notes, by Clark Stewart13	Magazine Reviews26
Modem Notes13	Modem Reviews26
Reader Questions and Comments14	Utility Reviews27
User Group Notes: Special Interests15	
By Locality15	VIC REVIEWS:
VIC Notes16	Assembler Reviews28
Want Ads and Answers (Product Needs)-16	Book Reviews28
	Business Reviews29
RESOURCES32	Education Reviews29
	Game Reviews30
COMING UP and ADVERTISEMENTS41	Monitor Reviews31
THE PA	APER
ARTICLES:	
General:Keep the Spirit, by Ralph	Bressler33
Hardware:A Cheap PET to VIC to CBM	
Printer:PET Hi-Res on the MX-80,	
BASIC:Easter Dates, by Zoltan S	
Other Languages: A Variable-Length-String-	-Shurrier in KPL, by Tim Stryker39
Machine Language: -A Random Bit Generator, b	by Jim Fowier41
-Commodore 64 Memory Map,	by mark NiggemannCenterfold
	,,,,,,,,,,,,,,,,,,,,,,,,,,,,,,,,,,,,,,,

Copyright 1982 by Midnite Software, Inc., 1280 Richland Av., Lincoln, IL 62656. Permission is hereby granted for individuals to copy this issue in small quantities for non-commercial use only.

......

\*\*\*\*\*\*

Send subscriptions, advertisements, & product reviews to Jim Oldfield at:

The Midnite/PAPER 635 Maple Mt. Zion, IL 62549 USA Telephone: 217/864-5320

The editors, Jim and Ellen Strasma, may be reached at:

Midnite Software, Inc. 1280 Richland Av. Lincoln, IL 62656 USA Telephone: 217/735-2703 Send articles to Ralph Bressler at:

Centerbrook Software Designs P.O. Box 460 Livingston Manor, NY 12758 USA Telephone: 914/439-3591

Send requests for public domain programs to Brent Anderson at:

ASM/TED User Group (ATUG) 200 S. Century St. Rantoul, IL 61866 USA Telephone: 217/893-4577

\*\*\*\*\*\*\*\*\*\*\*\*\*\*\*\*\*\*\*

Several names are abbreviated throughout this issue: Brent Anderson (BA), Ralph Bressler (RB), Jim Fowler (JF), Jerry Key (JK), Amie Lowe (AL), Mark Niggemann (MN), Jim Oldfield (JO), Jim (JS) and Ellen (ES) Strasma, Chris Werth (CW), and Larry Woolard (LW). We also thank all those whose names appear beside their comments and reviews for their help.

\*

#### MIDNITE MEANDERINGS

WELCOME TO...

Welcome to issue 9 of Midnite Software Gazette. Welcome also to Vol. 4, no. 5 of The PAPER. You received this because you sent stamped envelopes requesting the Midnite, you subscribed to The PAPER, or we hope you'll subscribe to the new Midnite/PAPER. Don't worry, the envelopes didn't go to waste. Picture, if you will, publisher Oldfield soaking in his bath, surrounded by sopping wet envelopes, removing stamps to mail the new Midnite!

Naturally, there are complications. Subscribers to The PAPER will get one more issue free, courtesy of Ralph Bressler, out of your volume 4 subscription fees. You must then re-subscribe. Those having made significant gifts to Midnite can also receive later issues in thanks only if you request this. Otherwise, we assume gifts were for past costs. For those who have received the Midnite or The PAPER as a courtesy, this is your last issue. We can't justify charging some over \$3 an issue, while others get it free.

Notice what you've gained: No more tiny type, no more crease down the page, no more remembering to send stamped envelopes. Instead, you've got full-size pages fastened together durably, six issues a year instead of four, a new

articles section edited by Ralph Bressler, and professional illustrations. You also retain one of our best features, first class delivery. It's why we cost more per issue than <u>Compute!</u> — but it's also very fast and reliable. In two years, we've only had 2 <u>Midnite</u>'s returned. Our church newsletter, on the other hand, averages two changes of address a month out of 305 familes.

If you haven't yet, please send us a check for your subscription now. In North America, send \$20 US or \$25 CDN. Overseas, send \$30 US for surface mail or \$40 US for airmail (overseas prices are outrageous, but barely cover postage).

#### SURGERY AT MIDNITE:

We have always tried to publish everything we receive for Midnite. Mind you, few escape the editorial knife, but everything gets in. Unfortunately, that would require 100 pages this time, and we can only afford 48. We hope the leftovers will fit next time. But perhaps not, as new material arrives daily. The cure is more subscriptions. Remember, our workers are still waiting for their first dollar, and other available jobs WOULD pay.-JS

#### NEW ADDRESS FOR THE STRASMA'S:

Jim and Ellen Strasma have a new address. Jim has accepted a special clergy appointment to Lincoln College in Lincoln, IL. He is teaching computer science there and at nearby Logan Prison. To contact them, write to:

R/M Jim & Ellen Strasma

Midnite Software, Inc. or at: Lincoln College 1280 Richland Av. 300 Keokuk St.

1280 Richland Av. 300 Keokuk St. Lincoln IL 62656 USA 217/735-2703 217/732-3155x289

Please include a stamped reply envelope if you need a personal answer.

#### CONTEST MARKS MERGER:

To celebrate the merger with <u>The PAPER</u>, a contest is underway to rename the merged magazines. The person suggesting the best name (whether adopted or not) will receive a free VIC computer, courtesy of Computer Country of Springfield, Illinois. Judging will be by the editors, and in case of ties, by subscribers. (Ralph Bressler urges you to vote for our temporary name, <u>Midnite/PAPER</u>). Send your entries by Nov. 1, 1982, to: Midnite/PAPER, 635 Maple, Mt. Zion, IL 62549.

#### WHITHER TORPET?

Is it over? The Toronto PET user group newsletter has included Midnite from their very first issue (November, 1980), but we've just learned Midnite will no longer be printed in Torpet. We find this distressing. For one thing, Midnite has been the primary content of TorPET. For another, breaking with TorPET costs us over half our readers. But most important, we haven't said goodbye. The printed notice is a brief paragraph, nestled among descriptions of competing PET magazines. Is that any way to treat a friend whose free labor helped earn thousands of dollars? This is not our decision. Some 3,500 newsletters containing the notice were printed before we or TorPET editor, Chris Bennett, learned of the change. We are told it's for our own good, so TorPET readers will subscribe to Midnite. I hope so, but all we feel is pain. If this is goodbye, let's say it properly, with this issue I'm sending Chris Bennett for the next TorPET. I hope that TorPET readers WILL choose to stay with us in the coming year by subscribing to the Midnite/PAPER.-JS

#### TRIVIA: WHAT DO YOU DO WITH AN OLD MIDNITE?

We recently received a diskette from MN, who fabricated its envelope from Midnite 7! Oh well...-JS

#### ATUG NOTES

by Brent Anderson, ATUG Librarian 200 S. Century Rantoul IL 61866 USA

As your Asm/Ted Users Group (ATUG) Librarian, I gather, organize, help document, and distribute useful PET/CBM "public domain" diskette files containing BASIC and machine code programming, WORDPRO documentation, and "source code" files that PET assembler packages can edit and translate into machine code. We SPECIALIZE in SOURCE files for CARL MOSER'S ASSEMBLERS for PET (MAE, Asm/Ted, and MacroTeA sold by Eastern House Software, Skyles Electric Works, and others). You're a "member" by ordering ATUG diskettes in either 4040 or 8050 format, and especially by contributing useful public domain material. To obtain ATUG diskettes, send \$10 PER DISKETTE to the above address. I now have an 8050 Disk Drive. Thank you, Bob Baker, for handling 8050 diskettes in the past!

#### 15 OFFICIAL ATUG DISKETTES as of 9/82:

The Whole PET Catalog contains a recent annotated directory of all diskette contents. They include diskette ID numbers UA, UB, UC, UD, UE, UF, UG, UH (includes POWER AID), UI, UJ, UK, UM, UV, UX and C2. To receive the latest annotated directory of ATUG Diskettes, send a letter-sized, double-stamped SASE and request ATUG INFO.

EVEN IF YOU DON'T OWN AN ASSEMBLER, we also have available over 20 diskettes of mixed material, provided 'as is'. They include 1) CEAB #1 thru #7 (Canada Education Advisory Board) on 6 4040-format diskettes, 2) FINZER ONE (1 disk of Education programs), 3) 1 HELP diskette (BASIC and source files for the 3rd edition of the Osborne CBM and PET guides), 4) 1 O'VENTURES diskette from a group member, and 5) 12 monthly Toronto PET Users Group (TPUG) diskettes, which I am gradually documenting, including tpug #1 (12/80), #2/bus #1 , #3 (2/81), t4 (3/81), #5/#6, nov/81, dec/81, jan/82, feb/82, mar/82, apr/82 - newly annotated, may/82, and utilities #1/#2.

We have the following NEW diskette!:

(PD) Commodore 64 Exchange Diskette

(It does NOT require an assembler, but does require a CBM 64!)

The following diskettes have been REVISED:

- (C2) Campbell#2 (Asm/Ted adapted for MAE disk files). \*\*\*Restriction: you must include proof you own cassette-based ASM/TED or Skyles MacroTEA, such as the serial # on your manual.\*\*\*
  - (UA) atuq.sourcel: PET MAE source files
  - (UD) atug-directions: Documents ATUG Files (UA-UG)
  - (UE) atug asm #2: Has NEW TINY PILOT version for BASIC 4
  - $\overline{\text{(UM)}}$  mail list: This  $7\overline{/19}/82$  version fixes some earlier bugs.
- $\overline{\text{(UX)}}$  xtnd monitor: This <u>8/82 revision</u> corrects a flaw in the way previous MICROMON 'E's stored important vectors, to keep you from occasionally losing control of your PET.

HELP disk (7/19/82 version) updates the "mail list 4040" program.

The ATUG exchange library constantly increases, with your help. This summer I received source and object code for bsr appliance controller, disk disassembler (Rockwell version), hexadecimal input purely from the numeric keypad, machine language "program compactor," machine language addition/subtraction of very larger numbers, and some religious programs. These programs will be forming new ATUG diskettes and additions to existing ones.

\*\*\*\*\*\*

#### CBM/PET PROGRAMMING NOTES

#### Helpful Hints:

#### ON BLANKING THE 8032 SCREEN:

Try POKE59520,1:POKE59521,0 to blank the screen and POKE59520,1:POKE59521,40 to restore it to normal.-JK

#### ON ANNOTATING DISK FILE NAMES:

Would you like to add a comment after disk file names in the directory? Simply include a SHIFTED-SPACE character in the file name. Once in the directory, the SHIFTED-SPACE will be replaced by the closing quote of the file name, and whatever followed SHIFT-SPACE in the original name will appear after the directory entry. Here is an example:

If you type in: dsave "name[SHIFT-SPACE]comment"

Directory reads: XX "name"comment prg

Note that it is possible, via this technique, to write two files with the same name. This makes the second one inaccessible unless a SHIFTED-SPACE is again used in the DLOAD command.-KRP

#### ON MONITORING CASSETTE FILES:

There is a simple way to discover how data is feeding to and from the tape. Place a radio that has TV bands near your PET. While a tape is Loading, tune around the lower end of the LOW TV band. You will hear the data. After practicing with SAVEing and LOADing programs and data files, you will become familiar with them, plus having an excellent monitoring system. For example, you will know immediately if you are trying to load a blank tape.—Norman Girard

#### Handling Those Pesky "Bugs":

#### CBM 64 BUGS:

Jim Halsey of Execom Corp. sent JS a list of bugs in the '64'. One of them, a difference in the way the line-wrap works at the end of a line, is actually a vast improvement over PET BASIC. No longer will a following line accidentally become attached to the line you're using, a 'feature' that really upsets beginning PET users. Instead, as Jim noted, a new line is inserted just below the one in use. Jim also reports, "PRINT FRE(X) gives a minus 26627 on power-up. If you enter code, the free space numbers get more negative." This is true, and it is a cost of having more free memory than an integer number can properly address. It is similar to Apple having users use CALL(-151) to get to their monitor. To see the correct amount of memory free on a 64 takes a bit more work now. Here is a line that usually works:

10 memleft=fre(x):if memleft<0 then memleft=65535+memleft

The exception would be situations when PET BASIC would also report negative memory free, such as after loading a ROM image into a 32K PET with DLOAD. Typing NEW after the load is the cure for these exceptions.

Halsey has also found a fatal bug in the 64's screen editor. As he says, "If you're on the 23rd, 24th or 25th line of the display, with anything else displayed above that line on the screen, and type a BASIC DATA or REM line longer than 80 characters, but less than 120 characters (using the screen wrap function), and try to delete the 80th character, the system tries to do an auto load and run. If there is a program present, the program will run and seem to 'hang'. If there is no program present, it just 'hangs' the system. In other words, if there is a program resident, it will run, but cannot be stopped with

the stop key. If there is no program resident, then the keyboard is disabled. The fix for this is going to have to come from Commodore, because they are using 8k ROMs (2 of them soldered in) for the operating system. Personally, I feel they should replace the existing ROM (part number 901227-01 located at U4) at no charge to existing owners."

"Commodore is aware of these 'bugs' and I hope, going to do something about them. I contacted them on August 30th, and again August 31. I did receive a return call, from a secretary. This would mean there is possible hope for their 'new' look, as far as customer support is concerned."—Jim Halsey

#### BASIC AID BUG:

Users of the 1019 version of BASIC-AID may cause themselves trouble using the CONCAT command, if they use file names over 12 characters in length. The fix is to 1) shorten names before using CONCAT, or 2) KILL BASIC-AID before using CONCAT, or 3) reassemble BASIC-AID using \$038C as the start of the variable area instead of \$0380. To see which version you have, view the last four bytes of the BASIC AID code; they contain the revision date. On ATUG and HELP disks, the date is also part of the file name on the directory.-JS

#### WORDPRO HINTS:

Reader Carl Cohen has called our attention to a "bug" in WORDPRO 4+" that kicks it into continuous mode when restarting a global output from the top of the current page. He asked if there is another way to restart, without going into continuous mode. The latest version of WP 4++ has more lines for main text, a 4-column selective directory, and other improvements, which may solve Carl's problem. Meanwhile, here's the method we use at Midnite:

- 1) I start every linked series of files with one containing only the format commands (margins, header, footer, etc.) I'll say why in a moment.
- 2) When the error occurs, I halt the output. The file containing the top of the page containing the error is then either in memory or in one just past. If not already in memory, I then reload it.
- 3) Now delete the top of the offender file, down to the beginning of the text of the offender page.
  - 4) Save the altered file under the name "temp".
- 5) Load the header file. Change the "nx" destination link to "temp". Also add the format command "p#XX", where XX=the first page number in the part to be redone.
  - 6) Save the altered header file under the name "temp head"
  - 7) Do a global output, starting with temp head.
- 8) when finished, do "[control].s0:temp\*" to scratch the temp files (assuming they are on drive zero).

I'm sure this method will work for single sheets. To halt on a given page, either hit [control] instead of "c" at the end of the last page desired. Or else set up another temporary file that ends there, and point the prior link to it instead of the usual destination. With these techniques, we've easily printed three books in the past year, and are still very pleased with WORDPRO.-JS

#### CBM 64 NOTES

#### by Ken Penny

Welcome to the adventures of Max Maxwell, Electronic Private Eye. In telling his story, these pages will soon speak to that question of questions, "What is a 64 and why is everyone saying those wonderful things about it?"

The CBM 64 is an exciting new product for many reasons. It is a true extension of the Commodore line, unlike the SuperPET and more so than the VIC. Those of you who are familiar with BASIC 2 or 4 will only need to modify your thinking, not start over. Those of you who are just starting with the 64 will find a great body of information and programs already collected for the 64.

This series of articles is written for relatively knowledgable users of Commodore Computers. We will assume, for instance, that you know BASIC lines need line numbers and that [clear/home] is a button on the keyboard, not a command, but that 'pha pha rts' is NOT yet part of your daily vocabulary. We hope it will help bring you to a greater level of understanding of the CBM 64, to the mutual benefit of both you and your 64. Now, to our story....

#### The Adventures of Max Maxwell, Electronic Private Eye

Max Maxwell, private eye, picks up the Video Tape behind the privacy fence at the home of Moose Morley, well known midget. He takes it to The Video Source to read the message. The tape is found to be blank, except for the words, 'CBM64 arriving first flight: analyze & report!' Video Source's best VCR self destructs as Max slips out the side door.....

#### DAY ONE: The 64 Wonders of the CBM 64

#### NIGHT ONE, 10:34 PM:

A box arrives mysteriously in the laboratory of super sleuth Max Maxwell, Max Squared for short. His mission: determine why this electronic device makes people forget their budgets, wives and old habit of sleeping at night. He cracks open the box under an intense ultraviolet light....

Funny thing about a CBM 64 - it looks like a VIC, but it's not. It uses some of the same technology, but is much more than 'a VIC with lots of memory'.

A good analogy is that a VIC is like a Volkswagen while a CBM 64 is a Porshe. Both do about the same job, but the greater of the two does it with more options, more possibilities, and perhaps a little more class. For a trip to the corner store, each is capable, but for that quarter mile drag, for those laps at Riverside Raceway, for merging on the freeway, certain differences appear.

So what does a 64 have that makes it the Porshe of computers? The answer is VIC, SPRITE, SID and more. There is also the RAM, alternate processor, I/O, and more, but these three are a good start.

#### VIC:

VIC stands for Video Interface Chip. It handles the interface between the computer and screen. All screen activity used to be done by the main processor, but the VIC chip does it differently.

The VIC chip is a separate circuit that looks at the same memory that the main processor does, like the old PET, but with much more intelligence. The normal screen location in memory is \$0400 to \$0800, but because of the intelligence of the VIC chip, it can be moved to any location in memory.

In the bells and whistles department, the VIC chip won't let you down. It puts out 16 colors, with high resolution graphics of 320 bits by 200 bits. It

allows programmable characters, direct light pen interfacing, and a smooth scrolling mode, with both up/down and right/left scrolling options.

#### SPRITES:

The VIC chip also takes care of other things, like Sprites. Sprites are a little like a programmable character, but much more flexible. For example, a sprite may be defined as a certain shape, perhaps a spaceship. Once it is defined, just two pokes will cause the VIC chip to move the sprite to a new location. The VIC chip also lets you know if your sprite has hit anything.

Eight sprites may be defined at one time. They have priority, from  $\emptyset$  to 7, so that sprite  $\emptyset$ , if intersecting with sprite 1, will appear to be in front of sprite 1. Similarly, sprite 1 will pass in front of sprite 2. Sprites are defined in a 24 by 21 matrix, and may be expanded in either dimension, or both. They are located within a rectangular coordinate system of about 360 by 242.

#### SID:

Speaking of separate chips, the SID is a prime example of just what can be done when some of the special chores are handled outside the main processor. SID stands for Sound Interface Device, interfacing the 64 with your ears. The SID has been likened to a mini-Moog on a chip. This is because it is completely programmable in many parameters. The huge number of combinations make the number of possible sounds truly incredible.

The SID has three voices. Each voice is controllable in frequency, attack, decay, sustain, release, wave form, and volume. The SID also has a programmable filter, variable resonance, and auxilury input (for mixing). The voice range is not quite as great as the old CB2 sound on the PET, but the tonal quality is something you really must hear to believe.

The SID, VIC and SPRITES will get closer scrutiny in later issues.

#### OTHER INTERESTING FEATURES:

There is the 64K RAM that we keep hearing about. Two joystick ports grace the starboard side of the case (two joysticks or four paddles). A very good modu lator built into the case lets you plug your RCA connector video cable right in with no extra black boxes (except the switcher up by the antenna jack). A switch on the back lets you choose between channels 3 and 4.

Because most of the power supply circuitry is in the remote power supply, the 64 tends to run cooler than the VIC. This means that the power supplies are different, with a DIN plug instead of an AC type plug.

The cartridge slot is much smaller, and very different in design. Thus, VIC plug-ins may not be used in the 64. However, this new design does allow one interesting option: CP/M. The rumored price is \$300 (\$100 for the hardware and \$200 for the CP/M software itself).

The user port is still there, as is the cassette port. Cassette operation is slightly different due to some timing considerations with the VIC Chip, but the regular C2N cassette drive works just fine.

That's a quick overview. The next issue will be about 64 peripherals and their compatability with the Commodore line.

#### NIGHT ONE, 2:47 AM:

Police headquarters received a call from one Jessica Roberts complaining of a 417, loud party in progress. Officers arrived at the address to find loud music issuing from the labratory vent of our Max Squared. When informed that the noise was the arcade sounds of the new 'singing space invaders' game, Jessica was passified with the promise of three plays of said game each night for the next 10 weeks. Case closed.....

\*\*\*\*\*\*

#### COMMODORE NOTES

#### ON PRICES:

Commodore had good news for dealers and customers August 17. Prices on several items were significantly reduced. Included were all three printers: the 4022P dropped from \$795 to \$495, the 8023P from \$995 to \$795, and the 8300P from \$2250 to \$1995. Also dropping in retail price was the 1541 single disk drive, from \$595 to \$395. Although the retail price of the VIC remains unchanged, its dealer cost was also reduced. Unfortunately, one other item was dropped — the 4016 is no more. So far the 4032 is still in production, despite rumours to the contrary. However, we have heard an interesting rumour about a new model using the 4032 video tube and case with the keyboard and main board of the 64, for a price between those of the 64 and 4032. It would be a highly welcome model in the school market, where hiding cables inside the case is initially far more important than a color display.—JS

#### ON SALES:

According to a June issue of the <u>Chicago Tribune</u>, an amazing thing has happened: Commodore is now outselling Apple (and everybody else), not only world—wide. The <u>Trib</u> credited Commodore with about 40% of the U.S. market in dollar sales, and said it also leads in units sold.—JS

#### ON EMULATORS FOR THE 64:

A preliminary copy of the PET emulator for the CBM 64 is being distributed by Commodore dealer reps. It is rumored that more features will be added later. Even this preliminary version is very impressive. In several hours of testing Cursor programs, we only found one which did not work UNCHANGED on a 64 with emulator. This includes such difficult items as zero-page pokes, screen pokes, and CB2 sound. The only feature often used in PET programs, but missing on the VIC and 64, is a numeric keypad. In a rumored new version of the PET emulator, the joystick may replace the numeric keypad. This would be highly fitting, since Cursor programs use the keypad primarily as a joystick! The Emulator also includes the DOS wedge, providing BASIC 4.0 disk commands lacking in the 64.

Apparently the dealer reps were also given a 64 version of the Commodore assembler and editor and enough other stuff to fill 4 or 5 diskettes.

According to another rumour, UMI is also developing an emulator for the 64 that allows it to run VIC programs and cartridges. Considering the flood of games available for VIC now, this would be a welcome offering.

Peter Smith of Richvale Telecommunications in Toronto reports his company has already developed an IEEE interface for the 64, and we've heard the same about companies in the U.S. and Germany. We've ordered Peter's interface and hope it arrives in time to report on next issue.

As if that wern't enough, we also understand The Computer Works went to the San Jose computer fair with still another emulator for the 64. Apparently for about \$75, it temporarily alters the 1541 VIC disk to read APPLE and TANDY diskettes. Since the 64 can match the Apple II feature for feature, this should be a VERY popular product. However, don't try to buy it just yet. Several large companies are trying to buy the rights to it. Do you suppose the bidders could include Apple or Tandy?

Based on these rumours and what we hear from other software suppliers, the 64 should be floating away in good software within 6 months. The only dark cloud on the horizon is that, supposedly, Commodore recently fired several programmers for wanting a royalty on cartridge games. Three chip designers at MOS may also have left. This may slow the introduction of new chips and programs.—JS

#### ON CBM WOES:

We hear so often about the woes of people dealing with Commodore that we forget Commodore also has its troubles. For instance, CBM staffers are currently upset about a rumour circulating in the Texas area that a particular former Commodore employee holds the patents to the VIC, and was somehow beaten out of his due. I have good reason to believe that this is a false rumour. The VIC as we know it was designed by Bill Seiler, assisted by Chuck Peddle. I remember chatting about it with Bill at the time, and I have recently verified it with another "Old-timer", Bob Fairbairn.

Another CBM woe is dealers who fudge in explaining why they no longer sell Commodore equipment. There is, for example, a big difference between dropping Commodore, and being dropped by Commodore.

Along the same lines, I got a big chuckle out of the current issue of Computer Retailer. A ComputerLand dealer is quoted as saying he dropped Commodore because "software was a major problem and it never made it as a personal machine. It just couldn't compete with Apple." But then later in the article, the same dealer is quoted again, saying, "Right now the VIC-20 is in a toy store and K-Mart and Minnesota Fats (a cut-rate department store.)" Is it really that VIC can't compete with Apple, or is it that ComputerLand can't compete with K-Mart?

Of all CBM's woes, the "no software" reputation has to be the worst. Again and again we hear this complaint, especially from teachers and video game freaks. I made a quick count tonight—my library includes at least 350 diskettes, with at least fifteen devoted to education, and another fifteen to games, even though my interest in these is low. How many programs does one need? And surely it hasn't escaped EVERYone's attention that CBM versions of UCSD PASCAL and VISICALC are better than Apple II Equivalents, not to mention how much better WORD PRO is than APPLE WRITER and SCRIPSIT.—JS

#### COMPETITOR NOTES

The new battleground of Personal Computer sales is department stores. According to a recent article in <u>Computer Retailing</u>, Atari, Tandy, Commodore, Texas Instruments, NEC, Panasonic and Sinclair are running this race, and there is room for perhaps 6 survivors, with 3-4 dominant.

Who's winning? It's the Atari 400, according to MicroPro's Will Luden, who calls the TI 99/4A a high end learning aid, and says Commodore is close to Atari. Atari recently reduced the price of the 400 by \$50. According to Yankee Group's Clive Smith, this indicates weakness; the computer has "a lousy keyboard and a lousy upper range" of memory. Atari is supposedly planning a new 600 model for sometime in '83.

Smith also says Commodore's share of the market will increase substantially from the "3,000 outlets the company had at the start of the year because of recent sales agreements with K-Mart...Woolco...and Toys-R-Us." [also Wards-ED.]

Radio Shack, which was number 2 last year, has 8,000 outlets, but warns Portia Isaacson of Future Computing, "Radio Shack is losing the edge." To their credit, Tandy has hired a credible answer to Commodore's "Admiral Kirk" as spokesman—Isaac Asimov, grand old man of American science fiction.

Xerox, reports the <u>Wall Street Journal</u>, "botched" its entry into the low-end personal computer market with a since-replaced 820. According to David Kearnes, president, "We botched up our entry into the personal computer business, and it cost us more than we had expected." The loss, according to EN, July 19, was \$90 million last year. Xerox admits this year's losses are even higher.

IBM, on the other hand, seems to be doing fine, and finally making enough PC's to offer them to a few dealers other than Sears and Computerland.—JS

#### COPYRIGHT NOTES

#### NO MORE "COPY ME, I WANT TO TRAVEL"?:

Alert readers will notice something new about our page headers. we're making a special effort to get the issue number correct for a change. Beyond that, the phrase "Copy Me, I Want to Travel" no longer appears on each page. We can't both charge a subscription fee and encourage widespread copying. We still don't mind if you copy a few pages for a few friends. amounts to free advertising. However, if the Midnite/PAPER doesn't earn enough to pay its staff what we could earn elsewhere, then it will be discontinued. printed a thousand copies of this first issue in the new format. If any remain at the end of the year, we fold. Very simple.

That leaves those of you with free access to copiers in a dilemna. you pay more per page than it costs to copy us, or there will be nothing to copy. Need we remind you we are the last independent all-Commodore magazine in the U.S.? If you got this issue courtesy of Brother Xerox, how about subscribing?

#### WHO IS SUING WHOM THIS MONTH?:

Astrocade, a Columbus OH company is suing both Atari and Commodore for their use of bit mapping in video games. Apparently, Astrocade markets what was once known as the Bally Arcade video game. Bally itself declined to enter the suit, and has an agreement with Commodore that allows Commodore to use Bally games. Atari, in turn, has a similar arrangement with Lucasfilms (of Star Wars fame).

#### HERE IT COMES, THE ANTI-WARRANTY!:

Last year I wrote a very negative unpublished software review. complaint then was that the printed warranty was totally unacceptable. At the time, I thought it was unique, but now I find similar words on a new product from a company we've dealt with happily for years. If users tolerate its "disclaimer of warranty", I know we'll see more like it.

According to a recent article in Computer Retailer, a product or program sold without a warranty is usually covered by an implied warranty of "merchantability". This requires that a product "be fit for the ordinary purposes for which such goods are used." However, some states allow companies to disclaim this implied warranty, because liability is becoming a real problem, even for software houses. Companies try to avoid liability with carefully worded warranties.

Here is a slightly edited copy of the current "anti-warranty":

#### Warranty Disclaimer

Although the enclosed programs are carefully tested prior to release, the program, and files which are included on the floppy diskette, and the ROM device, as well as this documentation are provided to the purchaser with no warranty of any kind. No representation is made about these products' fitness for any use or about the accuracy of their operation. The manufacturer, its distributors, retailers, and representatives therefore assume no liability arising from the use of these programs.

To their credit, the sellers tested the product; not everyone does. However, if the diskette arrived folded in half, with all the pins broken off the ROM, and the manual completely blank, their legal position could be "you bought it; it's yours." Indeed, they DENY the program is good for anything, let alone accurate. They also refuse liability for nasty results of using the product.

This anti-warranty might not stand up in court. One reason is the user can't read it until AFTER buying the product. Another is that it lacks the word "merchantability". Users might also have two other hopes: first, some states don't allow anti-warranties (the automatic warranty still applies), and second,

11

you may be able to force the company to live up to advertising claims. Perhaps one of our many lawyer readers will say more on this subject next time. Meanwhile, don't buy anti-warrantied products until you are happy with your copy "as is". If it turns out to be defective, contact the company. They may provide more support than the disclaimer would indicate.—JS

#### DEALER NOTES

#### ECLECTIC SYSTEMS CORPORATION:

Oops! I misunderstood Jerry Key's comments in The Whole PET Catalog. Sorry, Jerry!-ES. As corrected, review #2 should have said: "Rockwell employees who buy their own equipment on the company plan actually received their equipment from ECLECTIC SYSTEMS CORPORATION, but frequently don't receive the accompanying Osborne/McGraw Hill manual with it! Not receiving everything Commodore packs with their computers seems like underhanded dealing to me..."-JK

#### GREAT WESTERN SOFTWARE:

For those of you trying to track down Paul T. Eckert's BASIC Pseudo-Source Code, he is now located in Fort Worth, Texas. His new address is: The Great Western Software Co., Attn: Paul T. Eckert, 2520 McKinley Avenue, Fort Worth TX 76106 (phone:817/625-7357).-ES

#### DISK NOTES

#### FIXING BAD DISKETTES :

If you have an aggravating diskette with some bad sectors, first copy the good files to a new diskette. Then use an electrically powered bulk tape eraser to clean the offending diskette. After using this on two bad diskettes, I was able to HEADER, BACKUP, and COPY with no further problems.—BA

#### EDUCATION NOTES

#### EDUCATIONAL RESOURCE CENTERS:

Commodore is now broadening their coverage of the educational aspects of the microcomputer business. If you receive Commodore magazine, you've seen their call for educators to join. As their ad says: "Commodore wants to create a spirit of cooperation with institutions and microcomputer laboratories where Commodore products are used for education applications. The end result of this combined effort will be the creation of EDUCATIONAL RESOURCE CENTERS throughout the country." (Apr/May issue, 1982)—JO

Have any of you readers become a part of this network yet? So far, we haven't heard of anyone who has, or what function these centers are supposed to perform. Meanwhile, see the <u>Educational Resources</u> notebook review later on.—ES

#### NO MORE THREE FOR TWO, BUT...:

The three for two educational deals are now defunct. Instead, all approved educational institutions get a 10% reduction on the cost of equipment. It isn't much, but it's something.-JO

#### DUMP MATE:

If you need to dump a program from one PET to several others, get a copy of TRANSACTOR V3, I4. Our Canadian friends have a device called DUMP MATE, which not only does that, but is also an audio-video interface.-R. Dale Connely

#### HAM NOTES

by Clark L. Stewart, W8TN 104 Henrietta St. Ravenswood WV 26164

For those ham PET users who have not yet received the three newsletters and the HAM PUG address list which I have prepared, please send a large SASE with \$0.37 postage to me at the above address. Please indicate by letter that you want the HAM PUG (Ham PET Users Group) List, and include the appropriate information if you want to be listed in or receive future mailings of these newsletters.

There are at least two PET NETs presently on the air: Saturdays beginning at 8:30 a.m. Eastern Time on 7.156 MHz and Sundays at 12 Noon Central Time on 14.240 MHz. Both nets juggle the frequency to get around the QRM.

I have more good news for those of you with the Macrotronics RTTY program. VE3BLL has modified the program to run on 4.0 BASIC. If you want him to upgrade your copy to 4.0, send it on either cassette or 4040 diskette to Jack at: P.O. Box 563, Lakefield, ONTARIO KØL 2HØ, CANADA. Please include sufficient Canadian postage (or IRC's) for him to return your program. For the same program, K4EVY still has his machine language subroutine which allows you to get hard copy. However, Hank has moved back to North Carolina and his address is now: 6408 Secret Drive, Raleigh, NC 27612.

A late note from WA2YNT says that he has acquired a Kantronics CW-RTTY-ASCII interface for his VIC-20. Bob reports that both the hardware and software work well and contain many features similar to the Macrotonics program.

Those of you having anything of interest to ham PET users are invited to send it to me, but please enclose an SASE if you wish a reply.-73, de W8TN

#### MODEM NOTES

#### COMPUSERVE'S COMMODORE NETWORK:

I recently saw a demonstration of the Commodore bulletin board offerings on COMPUSERVE. They are quite impressive! When you have a LOT of time to kill, take a look at the huge volume of information there. One bulletin board is a HELP service, in which users ask questions and find answers the next day. However, my guide frequently finds his questions answered before he finishes using the system. Hundred of questions on this board are answered by Commodore employees, who consult experts as needed. Surprisingly, many users ask the same questions, without even reading answers given to others.

For those with lots of paper (and money!), 100 pages of technical hints are available on another bulletin board. Anyone in need of customer support from Commodore would be well advised to get a modem and sign on to COMPUSERVE. JS

#### COMPUSERVE'S CB NETWORK:

COMPUSERVE also has two other good ideas. One is a paged menu access system. This allows beginners to get anywhere in the system by going from one menu to another. However, each page accessed also has a page number, allowing skilled users to go directly to particular spots.

The other good idea is the CB network. It works much like CB radios, but without static, and with everyone having an equal chance to talk. The only problem is keeping track of several conversations simultaneously on a swiftly-scrolling screen. This was especially noticeable on a channel somewhat comparable to channel 19 on CB radios, except this time the attraction is "eros," not truckers. It certainly seemed foolish to watch a dozen or more people trying to be sexy via keyboard, when separated by thousands of miles of wire. I doubt if I would use the CB network; I can talk more quickly than I can type.

\*\*\*\*\*

Electronic mail, on the other hand, makes a lot of sense, because the recipient can call in to check mail from anywhere, 24 hours a day.-JS

#### PET BULLETIN BOARD SYSTEMS:

For those of you just learning about modems and bulletin boards (like me), I just discovered that a 'sysop' is the person running a specific bulletin board system (that's right, it's the abbreviation for 'system' and 'operator').—ES

#### READER QUESTIONS AND COMMENTS

#### QUOTEABLE QUOTES:

"The President's Science Advisory Committee report is as appropriate today as it was when it was presented in 1967. 'After growing wildly for years, the field of computing now appears to be approaching its infancy'."—Quoted by Doug Jones in Computer Retailing

#### RE: NMI SOFT RESET SWITCH:

Reader, York Lam writes, "I am wondering if an uncrasher can be made by using only the parallel user port?"

The answer is no. Neither the RESet signal nor NMI is brought out to that port in PET or CBM models. On the other hand, it is easy to make an uncrasher that doesn't use the parallel port at all. The diagnostic reset line that such switches usually trap there can just as easily be trapped at the memory expansion port, using pin A20 on connector J9. Making an uncrasher is described in our new third edition of Osborne/McGraw-Hill's CBM and PET Guides.-JS

#### RE: VIC HARD RESET SWITCH:

Resetting is mainly used in debugging machine language programs. You can use it with BASIC, but you'll need to UN-NEW the program. An excellent article that explains this in better detail is found in Compute!, no.24 (p.135).

You may press the RUN/STOP and RESTORE keys together on a VIC to get out of a crash if you work with BASIC. However, if you work with machine language, it's a whole different game: the RESTORE key rarely works! You can remedy this by wiring in a reset switch. Memory will not be wiped out, because the memory testing routine is non-destructive!

There are 3 places on the VIC where you can wire a reset switch. I mounted mine next to the memory port and ended up drilling a hole in the case, voiding the warrantee. A better place to mount the switch is on a 24 pin edge connector connected to the user port. Run one wire from the switch to the RESET line and run the other wire to GND.—Mark Niggemann

#### RE: 64 RESET SWITCH:

Jim Halsey of Execom Inc. has figured out how to add a RESET switch to the '64. He explained it to me on the phone, but JS couldn't make sense of the notes. Contact Halsey if you need this.—ES

#### USER GROUP NOTES

#### NATION-WIDE SPECIAL INTEREST GROUPS:

#### CASSETTE TAPE-ORIENTED USER GROUPS:

Jim Cychler of Ann Arbor, MI, asks, "Is there any PET Public Domain cassette tape exchange group still active?" To date, we know of three (listed in The Whole PET Catalog):

- 1) The PET Program exchange, run by A.B. Computers.
- 2) Richvale Telecommunications in Toronto, ONT. Richvale offers tape copies of all TPUG diskettes:
- 3) ICUSS (Illinois Commodore Users Swap System), run by Robert Lemon and Frank Burzynski, for educational programs.

#### USER GROUPS BY LOCALITY:

#### MINNESOTA:

#### Mankato PUG, Mankato MN:

Mitzi Hamman, Computer Coordinator of St. Clair School in Mankato, MN writes that they are just starting a PET users' group. Her letter didn't include a return address, but you can reach her through Transonic Laboratories, also of Mankato, at 249 Norton St.

#### PUERTO RICO:

Ken Burch is trying to organize Commodore users in Puerto Rico by collecting a library of public domain programs. If you're in the area, contact J.K. Burch, Jr., at 1607 Calle Colon, Santurce, P.R. 00911

#### TEXAS:

#### RPCC (Rockwell Personal Computer Club), Richardson TX:

Rockwell International is a heavy purchaser of Commodore computers, with active groups at various factories around the U.S. PET owners in the Richardson, TX areas may contact the Rockwell Personal Computer Club via: Denise Gerneth, S oftware Librarian, RPCC, 3200 E. Renner Road CS7, m/s 462-250, Richardson TX 75080. The Richardson group has about 80 members, and is active with PET/CBM tutorial classes at each meeting, on the second Monday of each month.

#### NEW ZEALAND:

#### NZPUG, Port Nelson NEW ZEALAND:

New Zealanders now have a new PET User group. Convenor, secretary, office boy, librarian Gary Walker reports they have 16 members at present, and that the group grows with each issue of the semi-annual newsletter. Anyone interested is invited to contact: NZPUG, c/o Gary Walker, P.O. Box 5104, Port Nelson, NEW Z EALAND, or phone: NN85494 (evenings) and 81175 ext. 65 (days)

#### AND FOR YOU LONELY COMMODORE OWNERS...:

Have you ever wondered if there were Commodore owners nearby but unknown to you? Perhaps we can help. We have listed in zip code order most of the PET users who have contacted us through July, 1982. This list includes about 700 local areas in all, and a few of you are lucky enough to have more than one in your own postal code. If you are feeling lonely, you may send me a post card with your own name, address and other information on it to mail on to a lucky neighbor. Be sure to include U.S. postage for the postcard, and to enclose it in an envelope when you send it.-JS

\*\*\*\*\*\*

### VIC NOTES

\*\*\*\*\*\*

#### INPUT# BUG:

Bob Baker reports there is a bug in the VIC when using the keyboard as a file to keep users from falling out of INPUT statements As has been said before, INPUT is more convenient, but not as bullet-proof as GET.-JS

#### DEBUGGING VIC PROGRAMS:

Having trouble with VIC programs, especially those that run only in the original 5K? Make friends with a PET owner. The extra memory and the resident monitor make a good place to look them over. You won't be able to run them there, but you can use TOOLKIT, MICROMON, etc., to work them over.-JK

#### WHY NO VIC "DOUBLES" GAMES YET?

"Why do none of the current VIC games play "doubles"? Some of the games on The SOURCE and COMPUSERVE can do this, by having up to eight people call in to the same game. Why is this, since the VIC can do so much more than the Atari or Intellivision video games, but can't seem to play "doubles" or have variations of games?"-CW

One answer is that the VIC only comes with one joystick port, although multiplexing could solve that.-JS

#### WANT ADS AND ANSWERS (Product Needs)

WANTED: PET Risk

Jim Cychler of Ann Arbor, MI, a self-proclaimed "risk-nut" wants to buy PET Risk, reviewed in Midnite #7. Anyone know how to reach Pendulum Software?

#### WANTED: Trust Accounting System for a lawyer

James Fiorentini, of 3 Washington Square, Suite 303, Haverhill MA 01830, wants someone to write or adapt a TRUST ACCOUNTING package for the Commodore 8032/8050 system, to which he would eventually add a General Ledger system and time billing package. All this should hopefully interface with VISICALC and WORDCRAFT, and the "Safequard one-write peg board system." We have a copy of his specifications. Have any of you users and programmers already attempted this, or want to try? If so, please contact James Fiorentini or the Strasmas (at the address inside the front cover)-ES

#### AVAILABLE: GEOTECHNICAL programs

Donald W. Tubbs, Consulting Geologist, has geotechnical programs for Commodore computers. His company is: GEO-LOGIC, P.O. Box 46608, Seattle WA 98146, (PH: 206/762-0313)

#### AVAILABLE: PET Graphic ROM for Epson MX-80 printers

As noted in The PAPER (v.4, no.3, p.8), John Nuttall has "programmed a character generator for the Epson MX-80 printer to enable it to do PET graphics. It is a single chip which replaces the old one and can be fitted in about three minutes. All the usual features are available plus TRS-80 block graphics. However, no cursor controls are printed and reverse field characters appear normal...A firm in England is offering this chip at a substantial discount. It is a pirated sample we sent and contains several bugs." For further details, send \$2 to: Micro Electronics, 32 Orchard Av., Worthing, Sussex, ENGLAND.

### CBM/PET/64 REVIEWS

#### BOOK REVIEWS

THE WHOLE PET CATALOG, edited by J.&E. Strasma with B. Beach. \$10 from the editors, AB Computers, Richvale Telecommunications, Eatons, and others.

REVIEW #1: "I hope to be among the first to congratulate you fine folk on the excellent job you did in putting The Whole PET Catalog together. My fellow SNUG (Sabine Neches User Group) member, Mayland Harriman, bought a copy and brought it to me today for my review. There are no other words to say, except you just did a tremendous job and I hope it was a labor of love."—Conway (Slim) Wilson

 $\frac{\text{REVIEW } \#2\text{:}}{\text{THAT }} \text{ which are a copy of the Whole PET Catalog-what a massive job } \\ \frac{\text{THAT }}{\text{must have been.}} \text{ Congratulations, and if it doesn't become a best-seller, I } \\ \text{don't know what would!"-John Easton}$ 

REVIEW #3: Sue and Jerry Key called to say that it was an excellent book, nicely organized, and well worth the money. Sue liked the extra "white space" for making notes in the margins, while Jerry considered it wasted space. They were glad they didn't have to go through all 7 of the old Midnite's to find what they were looking for!-ES

(We'd suggest readers buy a copy now, as future <u>Midnite/PAPER</u> issues will refer back to it, there are no other back issues available, and 80% are already sold, with no plans for reprinting.—JS)

#### <u>Update:</u>

PROGRAMMING THE PET/CBM, by Ray West. \$25 plus shipping from Compute! magazine or \$35 from Level Limited (outside North America).

Since I never got the second British copy I requested, I ordered and received 2 copies from <u>Compute!</u> instead. In content, the two editions are virtually identical, except that the <u>Compute!</u> version has a one page addendum. However, there are three other differences: 1) The <u>Compute!</u> edition is cheaper, \$28 overall. 2) It is also of cheaper construction, including: a) paper that is thicker and more yellow; b) it uses a glued binding instead of a sewn binding; and c) its printed text is larger, but its margins narrower. 3) It arrived in only one week, rather than two months (transatlantic).

These differences may seem trivial, but for one purpose they definitely are not: my wish for a hardbound edition. I've recently found a bookbinder willing to rebind West's book. However, the differences listed above make it easy to rebind the British edition and effectively impossible to rebind the Compute! one. Unfortunately, since West is no longer offering the British edition to North American readers himself, you'll have to order it from another British supplier if you want it hardbound.

Having decided to make the plunge, I've gone all the way, for a genuine red leather binding from Engel Bindery Co. (322 S.W. Blvd., Kansas City MO 64108). They estimate the work will take two months and cost \$45. (Ordinary hardbinding would have been \$25.) In sum: a British copy of the book costs about \$35, the binding is \$45, and during the 2 month wait, you'll need a \$28 second Compute! copy, making for a total investment of \$108. Obviously, it's an amazing book, to be worth the trouble. However, I still wouldn't recommend it to users with no previous computer experience, for the same reason I wouldn't use my Emergency Medical Technician textbook as a Scout first aid merit badge manual.—JS

#### BUSINESS REVIEWS:

#### Accounting Packages

#### FINANCIAL REPORT, \$60 from Comm-Data Systems.

For a home or very small business, it would manage a simple check journal on any 16K+ PET with cassette or disk. Disk version has new quickloader startup by Strasma. Limited to 100 to 300 possible entries per file.

PLUSES: When one file filled, one would note its account balances and carry them over to newly created file. Error recovery and use of 40 column screen and keyboard input is pretty good. With Strasma's fast SUBSORT, it quickly reports data in order by check number, date, account name, or description and calculates ending balance(s). May select tight screen or more detailed printer output. WORDPRO instructions (12 pages) and sample data are adequate.

MINUSES: Screen display should allow an 80 column text mode which would be as attractively spread as the printout. Price is OK, considering SUBSORT is \$35 alone. Menu-driven programming, better use of disk files, and other polish would make a better value. Recommended.-BA

#### Updates:

\*\*\*\*\*\*

#### B.P.I. GENERAL ACCOUNTING, \$395 from Commodore.

Requires 80 columns and 8050 disk drive. Excellent double-entry accounting package which by itself can handle general ledger and registers or journals for: payroll, accounts receivable and payable, cash receipts and disbursements, invoices, and purchased merchandise. For \$395 each, add ACCOUNTS RECEIVABLE, ACCOUNTS PAYABLE, PAYROLL and other packages, which will do more detailed handling, such as check-writing and will post the data for use by GENERAL ACCOUNTING. [not tested.-ED]

Many NICE FEATURES: Handles more than one company or department. A queue can run a series of commands. Makes standard monthly entries. Accounts and customers, payors/payees, vendors, and employees are related by a system of prompts which appear on the screen ready for data entry. Outputs trial balance, profit and loss, or any of the above journal/registers. Disk files are cleared by end-of-month, -quarter, or -year functions. But the system won't let you do that until you post, print journals and statements, and backup data disk. Great manual/workbook lets you practice the package using sample set of books on demo diskette. Then it leads you through customizing the package for your own accounts and printer. Even with limited accounting experience, I wouldn't be afraid to use BPI to computerize a set of books. HIGHLY recommended.-BA

#### CMS ACCOUNTING PACKAGE, from CMS:

"B & C Office Supply...has sold many C.M.S. Accounting Packages. We think they are super. We can modify them to fit the customers' requirements. All our customers are very happy with it."—Dan Underwood

#### Promises, promises...

- 1) Cimmaron promised to send us a review copy of their new DENTAL ACCOUNTING SYSTEM, but hasn't.
- 2) Cyberia promised to send us review copies of their MARI medical accounting package and CYBER-FARMER agricultural accounting package, but hasn't. When and if they arrive, we will review them. Meanwhile, guest reviews about these programs are very welcome. JS

#### Data Base Manager/Mail List Update:

#### JINSAM:

"I'm steamed every time I use JINSAM. For example, my address list is limited to 1200 records, but I can't get at the names because 'out of memory'. So I had to cut down #1 Prime key name to 3 letters. When I use additional fields, such as ZIP or state, again 'Try again--out of memory'."-Reinhold Aman

#### Word Processors

WORD PRO 5+, \$450 from Professional Software.

"When I got WORDPRO 5+, I had to buy a triple-flip. The 96K memory is not one block, but 5 little blocks of memory. I could scream. Why didn't I buy SILICON OFFICE, which you endorsed in your MID.GAZ? Too late now."—Reinhold Aman

#### WORD PROCESSOR, \$20, from William Robbins.

Versions for everyone! V5.06d for PET/CBM/64. These versions are well done and highly functional. Uses I/O well. Automatically indents first line of each paragraph, sends a spool file to disk, tape or disk load and save, good format controls for printing. Both versions tested functioned very well. With a little practice, this program provides an excellent alternative to the high priced word processors and is constantly being improved. Documentation a little weak, but not much needed, as menu provides most information. This is an excellent buy. Highly recommended. JK

#### Other Related Programs

COPYCALC, \$20, (\$15 with any other program) from William Robbins.

Versions for all! V7.05 for PET/CBM/64. Matrix oriented super calculator. Excellent program for budgeting, estimating or any math oriented use. Program is well written but the VIC screen column limitations do not do it justice. Like Robbins WORD PROCESSOR, the documentation is a little weak, but not much needed. Takes some getting used to but with practice it serves its purpose well. Able to save or load files from disk or tape. Printout for more than six columns automatically repositions on paper so that all columns print in one pass (eat your heart out VISICALC!). Well worth the money. Highly recommended.—JK

SPELLMASTER, \$195 from Management Systems Alternatives. Legal or Medical dictionary options \$75 each.

Requires 80-columns and dual disk drive. 40 column PET/64 version is coming. Works on WORDPRO files. WORDCRAFT and SILICON OFFICE versions planned. Functional 4K ROM at \$9000. Mostly self-documenting. Comes with a typical manual (utterly free of spelling errors!). Also has HELP screen and useful prompts.

Finally, a decent spelling program for the PET! It is far faster than MCI's WORDCHECK, and instead of a trivial 3000 word dictionary, SPELLMASTER's has 40,000+ words. Even better, it presents suspect words for editing in context, in reverse field, on a typical WORDPRO screen display. Those words may then easily be corrected or added to the dictionary for future reference (up to 3,000 more words on the 4040, and 20,000 more on the 8050.) Corrected files are resaved to disk, avoiding the hassle of reloading the word processor to search for errors. Can check up to ten linked files at once while you do other chores, and then, on request, show the suspect words in each file in turn. In my first use, an 8 page technical article took 4 minutes to check and found about 100 suspect words, of which only 2 were faulty. After adding often-used words to the dictionary, a second check listed far fewer suspect words. An option checks only 6500 words, plus user-added ones, saving a little scanning time, but creating a much longer list of unmatched words. In my review copy, it was easy to skip past a word when

editing; with a newly-available fix, you hit [home] to redo words on the current page. In summary, if you do word processing and don't spell well, you need SPELLMASTER. We now use it to check Midnite. Highly recommended.-JS

Update: VISICALC 8096 is a \$20 upgrade from Visicorp, for owners of earlier VISICALC versions.-ES

#### EDUCATION REVIEWS:

EDUCATIONAL RESOURCES; Commodore Educational Marketing, \$25 from Commodore.

Requires 8050 disk drive. HUGE (this thing has got to weigh ten pounds!) spiral bound notebook divided into six categories: Commodore Software; Hardware Information; Education Resources; Users Clubs and Users Groups; VIC Product Information; and Corporate Communications. Includes four 8050-format diskettes of educational programs from CEAB (Canadian Education Advisory Board). for new Commodore users. Reads like an ad campaign: over half product announcements and magazine review reprints. Reprints pieces of the old CHANNEL DATA notebook. Veteran PET educators only need the new software house catalogs. As usual, some information is STILL incorrect, such our CIPUG address. notebook 1 ooks thrown together, but may fill a need. Worth the price IF you need lots of programs and aren't near a user group. I'd wait for a later edition.-JO

LIBRARY CIRCULATION UTILITY, \$60 from Comm-Data Systems.

On any 16K++ PET with cassette or disk, it would manage records of books checked out from a small library. Handles 100 to 300 possible entries per file. At some inconvenience, one might hand sort entries (by catalog no., due date, or student name) & post them to one of a group of files. Uses 40 column screen & keyboard input pretty well. Error recovery is OK. With Strasma's fast SUBSORT, it quickly reports data in order by checkout ticket number, date due, book's title or catalog no., or student's name or homeroom. May select tight screen or more detailed printer output. WORDPRO instructions (ca. 11 pages) and sample data are pretty good for understanding the package.

MINUSES: I had trouble loading the sample data file from disk. Limited capacity of a file. Screen display should allow an 80 column text mode which would be as attractively spread as the printout. Menu-driven programming and better use of disk files would make a better value. Recommended.-BA

#### GAME REVIEWS:

HIGH SEAS, \$15 from Briley Software.

Semi-adventure-action game for 8K PETs. Goal is to rid the ocean of pirates and reclaim buried stolen gold. Hazards include pirate ships, digging on deserted islands, hurricanes, icebergs, coral reefs, and the Bermuda Triangle. You mustn't run out of food or water (stocked for 50 days) and keep your crew of 18 safe from mutiny. There's enough variables in the game to keep you active. Each game has a different scenario. Recommended.-JO

KOSMIC KAMIKAZE, from UMI. CASSETTE. Joystick optional.

Yet another spin-off of SPACE INVADERS. Very similar to Cursor's ALIEN. You fire missles at the bad guys as they descend upon your movable base. Uses fair color and jerky animation. Not worth the unknown price.-JO

#### HAM RADIO REVIEWS

SATELLITE TRACKER V1.2, \$25 from Optimized Data Systems. Cassette.

Data calculator for orbiting amateur radio satellites. Printer optional. Written in BASIC. Apparently machine and ROM independent. Orbit Crossing Mode calculates the crossing time and longitude for each orbit subsequent to user supplied reference orbits. Output can be directed to the screen or printer. Track Plotting Mode calculates acquisition and loss of signal times and azimuth bearings, continuous azimuth and elevation headings and range to satellite. The subsatellite point is continuously plotted on the screen in reference to the user's location by using a map grid format. Data calculations are continuously updated on status lines above and below the grid. There is provision for real time tracking and calculation and display of a mutual contact window when the satellite is accessible to two separate stations.

As supplied the program lists three satellites: OSCAR 7, OSCAR 8, and the RS satellites are lumped together as one. Manual is quite good about identifying and locating variables used in the program so it can be customized for the user's location and updated with current orbital information for the listed satellites. Easily modified to list all the RS satellites individually or to include other preferred options.

I have used version 1.1 of this program for over two years and find it quite satisfactory after some minor modifications to allow defaulting on certain prompts. Overall, a very useful program with a pleasing display and relatively painless operation. I feel the price is a bit high, but probably justified because of the limited market.—Clark L. Stewart

WARNING: This diskette contains a special BAM-connected duplicate track, which checks on the absent of protect bytes, codenumbers etc. and writes direct into the memory of the disk-drive. Only home-made programs and illegal copies of business and commercial available programs may be duplicated on this special prepared diskette. Don't try to save a protected program, because it may result in destroying of this diskette or in big computer damage. Diskettes are fully warranted, but using them is for own risk and loss of information is usually guaranteed.

## **Commodore** care



from PET Benelux ExcHange

#### HARDWARE REVIEWS:

#### Computers

CBM 64, \$595 from Commodore.

REVIEW #1: Uses VIC peripherals, but VIC disk needs 1 new ROM for the 64. Outwardly a light brown VIC, the 64 is far better overall, due to: 64K of memory instead of 5K; better sound and graphics; 4Ø column display supported by BASIC; plus better attachments. These include a very high quality built-in RF modulator for connecting the 64 to TVs, a monitor/hi-fi sound output, and a second game port. Unlike early VICs, the unit runs cool. The power supply is massive, and far from the keyboard. You can easily use the 64 on your lap.

As usual for new machines, software is mostly "coming", as is the IEEE-488 interface and the CP/m option. I enjoyed a variation of  $\underline{\text{Cursor}}$ 's RATRUN maze game, and the CBM 64 assembler. The best software thus far is the EMULATOR.

Only 3 gripes: 1) The cables coming out of the 64 could be combined into a curly cable. 2) Default colors at power up are a hard-to-read blue on blue. 3) The cassette must be kept over 2 feet from the TV.

On balance, I recommend '64' over VIC and PET now, not to mention Apple, Atari, Tandy, et. al., but not over 80 column CBMs. Major software houses are close to market with '64' versions of most well-known packages and games, not to mention new products like LOGO.—JS

REVIEW #2: Lots of niceties, such as the professional feel of its keyboard. I had to strain to read text on a TV. You can run a monitor and a TV at once. Most sound effects in the user's guide need improvements. The guide mentioned a coming programmer's reference guide. Mono hi-fi output. Best documented feature is the Sprites. I was very impressed with the sprite demo programs.

Allows you to enable RAM where there's ROM with a few POKE's. You may also 'soft-load' other languages. In one configuration (of 8) you have 64k RAM. CBM soft-loaded BASIC 4.0 should be available shortly. Using CP/M, you could run FORTRAN on your 64 using the Z80 softcard!!!!

What confused me most was loading from tape: the screen goes blank until the file has been found. The screen then comes back on, displays the filename, then stops. To continue loading, press any key. Overall, the 64 is a very powerful machine. Its graphics features can only be matched by Atari. The sound can't be matched by any other computer. I love its expandability. In my opinion, it's Commodore's best computer to date.—MN

#### Disk Drives Update

CBM 8050 DISK DRIVE, \$1350-\$1800 from Commodore.

Many nice packages require the one-megabyte 8050, but it's taken a lot of heat in Midnite pages. Using Strasma's guidance, I recently purchased one with Micropolis drives and -06 & -07 upgrade ROMs. I tested it by BACKUP of diskettes from Drive 0 to 1 and vice versa. Likewise, I did a COPY of more than 8 files from Drive 0 to 1 and vice versa. It works fine, except needing initializing once in a while. For 3 times the capacity of the 4040 Drive, one does pay the price of slightly slower file access and much slower BACKUP (8 minutes). For me, the added capacity and compatibility with nice packages and users having only an 8050 disk drive is worth it.-BA

# Some Common Entry Points

# compiled by Mark Niggemann

The following entry points for all Commodore ROM sets are the most call routines in machine language programs. Check for proper setup of register memory locations, etc., before calling these routines.

I would like to thank Jim Butterfield for his articles, which inspired me most called registers,

compile these memory maps.

Common Entry Points, Original/Upgrade/4.0 Rom/VIC 20/CBM 64

l hex digit to	NA	NA	D763	E7B6	NA
Input 2 hex digits to .A	NA	NA	D754	E7A7	NA
	NA	NA	D722	E775	NA
Print a character	E716	E742	E202	E3D8	E3EA
Convert number to ascii string	BDDD	DDDD	CF93	DCE9	DCAF
Print floating pt value	BDD7	DDD7	CF8D	DCE3	DCA9
	BDCD	DDCD	CF83	DCD9	DC9F
	BC49	DC49	CD7F	DB55	DB1B
Copy FAC#1 to (X,Y) location	BBA2	DBA2	CDØD	DAE3	DAA9
Unpack memory variable to FAC#1	BBA2	DBA2	CCD8	DAAE	DA74
Multiply by ten	BAD2	DAE2	CC18	D9EE	D9B4
Multiply by memory loaction	BA28	DA28	CB5E	D934	D8FD
Add (from memory)	B867	D867	C99D	D773	D73C
Get two parameters	B7EB	D7EB	C921	D6C6	D6C4
	B7B5	D7B5	C8EB	D68F	D68D
Get byte to X reg	B7A1	D7A1	C8D7	D67B	D679
Fixed to float conversion	B391	D391	C4BC	D26D	D278
Float to fixed conversion	BlBF	D1BF	C2EA	DØ9A	DØA7
Bump variable address by 2	B185	D185	C2B9	DØ 69	DØ79
Find fl-pt variable, given name	BØE7	DØE7	C187	CFC9	CFD7
	AFØ8	CFØ8	BF00	CEØ3	CElC
Check for specific character	AEFF	CEFF	BEF7	CDFA	CE13
	AEFD	CEFD	BEF5	CDF8	CEll
Print character	AB47	CB47	BB46	CA45	CA49
1.21	AB45	CB45	BB44	CA43	CA47
	AB24	CB24	BB23	CA22	CA2D
	ABlE	CBlE	BB1D	CALC	CA27
Send RETURN, linefeed	AAD7	CAD7	BADF	C9E2	C9D2
Send RETURN, LF if in screen mode	AAD3	CAD3	BADB	C9DE	C9CE
Get fixed point number from Basic	A96B	С96В	B8F6	C873	C863
	A7AE	C7AE	B74A	C6C4	C6B5
Reset Basic to start	A68E	C68E	B622	C5A7	C59A
Do CLR	A65E	C65E	B5EC	C575	C56A
Reset Basic and do CLR	A659	C659	B5E9	C572	C567
Do NEW	A642	C642	B5D4	C55D	C553
Find Basic line	A613	C613	B5A3	C52C	C522
Crunch tokens	A579	C579	B4FB	C495	C48D
Fix chaining	A533	C533	B4B6	C442	C433
Fix chaining & READY	A52A	C52A	B4AD	C439	C430
Crunch & insert line	A49C	C49C	B41F	C3AB	C3AC
Warm start, Basic	A474	C474	B3FF	C389	C38B
Send Basic error message	A437	C437	B3CF	C357	C359
OIT OF MEMORY	A435	C435	B3CD	2255	7757
DESCRIPTION	64	VIC	4.0	Upar	Oria

FFCC FFCF FFD2 FFD5 FFD8 FFE1 FFE4	F85E F87F F88A F88B9 F8C1 F913 FBDC FD1B FFC6 FFC6	F579 F578 F58E F667 F667D F6666 F788 F778B	F2CD F32A F33F NA F3FF F411 F411 F43F F462 F495	Oriq E7DE F7DE F0B6 F0BA F12C F12C F12C F12C F167 F17A F17A F17E
FFE4	F855 F855 F85E F886 F88E F886 F876 F876 F709B	F505 F570 F576 F656 F667 F6770 F7770 F7780 F7780 F7780	F2AE F301 F315 F322 F40A F41D F447 F466 F466	Upgr F156 FØB6 FØBA F128 F128 F17F F17F F183 F183
FFCF FFCF FFD2 FFD5 FFD8 FFE1 FFE4	F89A F8A3 F8CB F8CB F8D3 F92B FCEØ FCEØ FFC6	F5AD F5AF F5E5 F695 F6AB F72F F7AF F7AF F7DF F857	F335 F349 F349 F449 F4486 F486 F486	4.0 F185 F0D2 F0D5 F143 F143 F19E F1B6 F1B6 F1B9 F1C0
FFCC FFCF FFD2 FFD5 FFD8 FFE1 FFE4	F8AB F8C0 F8E3 F8E8 F94B F94B F6C6 FFC6	F784 F784 F7AF F7AF F84D F854 FFCC FFC6 FFC6	FFE1 F1E2 FFD5 F647 F659 NA FFC9 FFC9	VIC F1E6 FFB4 FFB1 FF93 FF96 FFA8 FFAB FFAB
FFCF FFCF FFD2 FFD5 FFD8 FFE1 FFE1	F841 F849 F864 F869 F8DØ F8BE FCB8 FFC6	F701 F715 F715 F72C F7D0 F7D7 FFCC FFC6 FFC6 FFC9 FFC9	FFC3 FFE1 F12B FFD5 F5AF F5C1 NA FFC9 F7CA	F12F FEB4 FFB1 FF93 FF96 FFAB FFAB FFAB FFAB
Restore default 1/0 Input character Output character Load program to ram Save program from ram Check stop key Get character	ffe ffe der der der ctc	NOT E error any ta ape bu assett chanr nput c utput PLAY.	Chock stop key Check stop key Send message if direct Load subroutine Print "SEARCHING" Print file name Get load/save type parms Open channel for output Find specific tape header block	System message 'TALK' to bus 'LISTEN' to bus 'LISTEN' Secondary 'TALK' Secondary 'TALK' to bus 'UNTALK' to bus 'UNLISTEN' to bus 'UNLISTEN' to bus

## Commodore 64 Memory Map

Though the Commodore 64 has been on the market a very short time, memory maps are already available. I haven't had time to fully check memory pages zero through three. Use VIC maps for those pages for now, since almost all major locations are unchanged. The exception is locations 0 and 1, which are registers of the 6510 I/O port.

I have included detailed maps of the 6560 video chip, the 6581 SID chip, the 6510 I/O port and the two 6526 I/O chips. The 6510 is code compatible with the 6590. The only difference is the 6510 has an I/O port plus DMA capability.

6566 VIDEO DISPLAY CHIP	Decimal	53249 Sprite 8 V	53250 Sprite 1 X	53251 Sprite 1 Y	53252 Sprite 2 X	53253 Sprite 2 Y	53254 Sprite 3 X	53255 Sprite 3 Y	Sprite 4 X		Sprite 5	Sprite 5 Y	× 9	Sprite 6	53262 Sprite	53263	DØ10 53264 Sprite X MSB (can move	320 mivel X axis)	BIT 0-7 Corresponds to sprites 0-7		DØ11 53265 Multipurpose	T 7	9	2	4 (	BIT 3 Row Select (1=25 rows)	7-7	53266	DW12 33200 Master read (N/O)	53268	53269	BIT 0-7 Corresponds to sprites 0-/	Pale 53270 Miltinipose	T 7-5	4	3	BIT 2-0 Scroll in X direction	Carite expand in V dir.		BIT 0-7 Corresponds to sprites 0-7		53272	7-4	BIT 3-1 Character space base	S.	DØ19 53273 IRO Register	T 4-7	BIT 3 Light pen IRQ			
	Collect string Hex	in memory	string	or stack		Pertorm 'LEF'1'5' D005		Pertorm 'MIDS'	arameters		ode		rameter		Get parms to reference in \$17 \$15			Perform 'WAIT'	Add 0.5	Subtract-from	ACT.		Complement FAC#1	FINT OVERFLOW.	Perform 'L'G'	Perform 'MULTIPLY'	Multiply a bit			low	Multiply by 10	Divide by 10	-		FAC#1 to memory	FAC#2 to FAC #1 BAC#1 to BAC #1	FAC#1 CO FAC #2 Round FAC#1		'SGN'	Perform 'ABS'	t to mem	Float-flxed Derform 'Int'	Ottring to Bac	Stiny to Fac Get ascii digit	Float to ascii	cants		Perform 'SQR'	Periorm FOWER Derform 'NECative'	Perform 'EXD'	rettoriii Evr
	B606 B63D	t B67A		верв			B/2C	B/3/	B/6I			B/8B	B/9B	B/AU	B/EB P7F7	B/F/ B8017	B824	B82D	B849	B85Ø	B853		ets B94/	B9/E B983	BOEA	BAZB	BA59	BA8C	BAB7	BAD4	BAE2 BAE9	BAFE	BB12			BBFC				BC58		n BC9B BCCC	2000	BD7E	DODD	BF16			BF 7B	BEED BEED	מין זמ
	Perform 'RETURN' Perform 'DATA'	Scan for next statement	Perform 'IF'	Perform 'REM'	Perform 'ON'	Get fixed point number	Perform 'LET'	Perform 'PRINT#	Perform 'CMD'		Print msg from .Y & .A	Print format char.	Input routines	Perform 'GET'	Perform 'INPUI'#'	Pertorm 'INPUT'	Proline & Input	Input error msds	Perform 'NEXT'	Type-match check	Evaluate expression	Constant - PI	Evaluate within brackets	Check for ')'	Check for commis	Sylicax elloi Check range	Search for variable	Set up FN reference	Perform 'OR'	Perform 'AND'	Compare	Periorm DIM	Check alphabetic	Create variable	Array pointer subroutine	Constant - 32768	Float-fixed conversion	Print 'BAD SUBSCRIPT'	Print 'ILLEGAL QUANTITY	Compute array size	Perform 'FRE'	Fixed-float conversion	Perior Fox	Check II direct Perform 'DFF'	Check FN syntax	Perform 'FN'	Perform 'STR\$'	Calculate string vector	Set up string	Make room for string	Garbage collection
	A8D2 A8F8	A906	A928	A93B	A94B	A96B	A9A5	AA80	AA86	AAAØ	ABIE	AB3B	AB4D	AB7B	ABA5	ABBF	ABF9	ACFC	ADLE	AD78	AD9E	AEA8	AEF1	AEF7	AEFF.	AFBS	AF28	AFA7	AFE6	AFE9	BØ16	BNSI	BN0B	BIID	B194	BIA5	B1B2	B1D1	B248	B34C	B37D	B391	BSSE	B3A6 B3B3	B3E1	B3F4	B465	B475	B487	B4F4	B526
	651Ø I/O REGISTER	[ [ [ [ [ [ [ [ [ [ [ [ [ [ [ [ [ [ [ [	d Data Direction Beg.		7	6 Extension cart bit	2	4	3 Cassette write		1	Ø		a	ory configuration. By setting or	clearing these bits, it is possible for the	have 8 different memory	configurations.	MICEOSCIET BASIC INTERPOPERTED	MICHOGOET BROTC INTERVENIEN	ROM control vectors	Keyword vectors	Function vectors	Operator vectors	Keywords	Error messages	Mica maggacters	MISC MESSAGES	Mosse memory	Check stack depth	Check memory space	Print 'OUT OF MEMORY'	Error handler routine	Break entry	Ready for Basic	Handle new line	Re-chain lines	Receive input line	Cluncii cokenis Find BASIC line	Perform 'NEW'	Perform 'CLR'	Backup text pointer		Perform 'FOR'	Execute statement		Perform 'STOP'				Perform 'GOSUB'
			ממממ		LI				BIT	BIT	BIT	BIT		Note: S	in memory	clearin	64 to	conf.1gu			ABBB	ABBC	AØ52	A080	AØ9E	A19E	A328	A360	A3BB	A3FB	A408	A435	A43/	A474	A480	A49C	A533	A560	A5/9	A642	A65E	A68E	A69C	A742	A/ED	ABIC	A82F	A831	A857	A871	A883

D407 54279	D4Ø5 54277 D4Ø6 54278		D404 54276 BIT 7 BIT 6 BIT 5	D403 54275 BIT 7-4 BIT 3-0			6581 Decimal	DØ2C 53292 DØ2D 53293 DØ2E 53294			BIT 2 BIT 1 BIT 0 D01A 53274 D01B 53275 D01C 53276 D01D 53277
Voice 2 Frequency (LSB)	Attack/decay Voice 1 Sustain/release Voice 1	Triangle Test bit Ring modulated Sync Gate	Control Register Voice 1 Noise Pulse Sawtooth	Unused Pulse width (MSB)	Frequency (LSB) Frequency (MSB) Pulse width (LSB)	Voice 1	章	Sprite 5 colour Sprite 6 colour Sprite 7 colour	91224	Sprite-spr. collis. detect. Sprbkgr. collis. detect. Border colour Background colour 1 Background colour 2 Background colour 4 Sprite multi-colour 0 Sprite multi-colour 1	Sprite-Sprite collision IRQ Sprite-bkgrd. collision IRQ Sprite-bkgrd. collision IRQ Raster scan IRQ IRQ mask reg. (0=no IRQ) Bkgr. To sprite priority Multi-colour sprite select Sprite expand in X dir. (1=2x horiz. size) Corresponds to sprites 0-7
D418 54296 BIT 7 BIT 6	BIT 2 BIT 1 BIT Ø		D415 54293 D416 54294 D417 54295	D413 54291 D414 54292	BIT 2 BIT 1 BIT 0					BIT 4 BIT 3 BIT 2 BIT 1 BIT 1 BIT 0 BIT 0 54284 D40D 54285	
Filter mode select Off High pass	Voice 3 Voice 2 Voice 1	Bits 7-4 select filter resonance: 0=no resonance, 15=maximum) 11T 7-4 Resonance filter 11ts 3-0 if set, goes thru filter) 11T 3 External input	Cutoff frequency (LSB) Cutoff frequency (MSB) Programmed filter	Attack/decay Voice 3 Sustain/release Voice 3	Test BIT Ring Modulated Sync Gate	Sawtooth Triangle	Control Register Voice 3 Noise Pulse	Unused Pulse width (MSB)	Voice 3 Frequency (LSB) Frequency (MSB) Pulse width (LSB)	Triangle Test Bit Ring Modulated Sync Gate Attack/decay Voice 2 Sustain/release Voice 2	Frequency (MSB) Pulse width (LSB)  Unused Pulse width (MSB)  Control Register Voice 2 Pulse Pulse Sautooth
DDØ1 56577 BIT 7-0 BIT 7 Da BIT 6 C1	11	BIT 6 BIT 5 BIT 4 BIT 3 BIT 2	6576	DCØE 56334 DCØF 56335	DCØC 56332 DCØD 56333 DCØD 56333 BIT 4			DCØ2 56322 DCØ3 56323 DCØ4 56324	777	56320 IT 7-0 IT 7 IT 6 IT 4 IT 3-0	BIT 5 BIT 4 (Bits 3-0 i BIT 3-0 D419 54297 D41A 54298 D41B 54299 D41C 54300
Output data reg. B User port/RS232 Data set ready (DSR) Clear to send (CTS)	6566 video addr 15 6566 video addr 14	Serial CLK in Serial DATA out Serial CLK out Serial ATN out RS232 output	6526 CIA I/O CHIP #2  Output data reg. A Serial DATA in	Control reg. A Control reg. B	Hours Serial data register Interupt control reg. Cassette read/SRQ	Seconds		Data direction A Data direction B Timer A low	Output data reg. B Kybd row output Joystick button A Joystick A control	0526 CIA I/O CHIP #1  Output data reg. A Kybd column input Paddle buttons 2&3 Paddle buttons 8&1 Joystick button B Joystick B control	Band pass Low pass is volume: 0=min., 15=max.) Output Volume A/D converter for Paddle X A/D converter for Paddle Y Oscillator 3 Envelope 3
E505 E50A T E518 I E531 N			E284 F E3ØE F E37B W					EØ43 S	DDØE 569 DDØF 569	TT.	BIT 5 BIT 4 BIT 4 BIT 3 BIT 2 BIT 1 BIT 0 BIT 0 DD02 56 DD03 56 DD04 56
Set screen limits in .X & .Y Track cursor location Initialize I/O Noralize screen	THE KERNAL Set i/o base in .X & .Y	Initialize Basic Vectors for \$300 Initialize vectors Power-up messages	Perform 'TAN' Perform 'ATN' Warm start CHRGET for zero bage	Check for comma Parms for open/close Perform 'COS' Doefform 'CTN'	Perform 'OPEN' Perform 'CLOSE' Parms for load/save Check default parms	Perform 'VERIFY' Perform 'LOAD'		Series evaluate 1 Series evaluate 2	56590 Control reg. A 56591 Control reg. B MICROSOFT BASIC CONTINUED		4 Recieved line signal (DCD) 3 Ring indicator (RI ) 2 Data terminal ready (DTR) 1 Request to send (RTS) Ø Received Data (Sin) 56578 Data direction A 56580 Timer A low 56581 Timer A high

E544	Clear screen	EEB3	Delay 1 ms	F8E2	Adjust tape bit timing	FFCØ	Open logical file
E566	Home cursor	EEBB	RSZ3Z send (NMI)	FACC	Redu tape bits (IRV) Store characters	FFC3	Close logical file
FSAG	Set screen pointers	EFZE	Error or quit	FB8E	Reset tape read address	FFC9	Open channel out
E5A8	Set video chip defaults	EF4A	Compute bit count	FB97	Reset counters for new byte	FFCC	Restore default I/O
E5B4	Input from keyboard	EF59	RS232 receive (NMI)	FBA6	Toggle tape	FFCF	Input a byte
E632	Input from screen	EF'/E	Setup to receive	FBCS	Tabe write	FFD2	Ouput a byte
E684	Quote mark test	EFCA	Receive paricy error	FC57	Write tape leader (IRQ)	FFD8	Save from BAM
EGRE	Advance cursor	EFCD	Receive break error	FC93	Restore vectors	FFDB	Set time clock
FEDE	Wrap up screen line	EFDØ	Receive frame error	FCB8	Set vectors	FFDE	Read time clock
E6E9	Retreat Cursor	EFE1	File to RS232	FCCA	Turn off tape motor	FFE1	Check stop key
E701	Back into preivious line	FØ14	Send to RS232 buffer	FCD1	Check read/write pointer	FFE4	Get byte
E716	Output to screen	FØ4D	Input from RS232 buffer	FCDB	Bump read/write pointer	FFE7	Abort all files
E87C	Go to next line	FØ86	Get from RS232 buffer	FCE2	Power-on reset	FFEA	Update clock
E891	Do 'RETURN'	FØA4	Check serial bus idle	FDØ2	Check cart rom slot	FFED	Return screen size in X,Y
E8A1	Check line decrement	FØBD	Kernal control messages	FD15	Setup kernal	FFF0	Read/set cursor pos. in X,Y
E8B3	Check line increment	F12B	Print if direct	FD50	Initialize system constants	FFF3	Return i/o pointer in X,Y
E8CB	Set color code	F.1.3E	Get byte from que	FDOE	Test memory location		COCHOMI DOM MONTH
E8DA	Color code table	F.14E	Get Dyte Irom K5232	FUSB	Table of IRV Vectors		HARLWARE VECTORS
ESEA	Scroll screen	F15/	Input a byte	FDF9	INICIALIZE I/O	2000	Non-market
E365	Upen space on screen	FICA	Output a byte	FEGG	Save file details	FFFF	System reset (RES)
ENCO	Move screen line	FIDD	Output to tape	FE07	Get status	FFFF	Interior regiest break (IROHBBK)
EVEN FORM	Sync color transler	FZØE	Set input device	FE18	Flag status	4	יייני מלמנים בי
E3F0	Olong action line	F250	Set output device	FE21	Set timeout for serial bus		
EVE F	Clear Screen line	F291	Perform file close	FE25	Read/set top of memory		
CALS	Stare to screen	F30F	Find file	FE34	Read/set bottom of memory		
EALC	Store to screen	F31F	Set file values	FE43	NMI interupt entry		
EA24	Tribunt scan (TDO)	F32F	Abort files	FE64	RESTORE/STOP warm start		
EAST FAOT	Threfult Scan (INV)	F333	Restore default I/O	FE72	NMI RS232 sequences		
EAG /	Check Keyboard	F34A	Perform file open	FEBC	Restore reds. & exit		
FR79	Keyboard vectors	F3D5	Send Secondary address	FEC2	RS232 baud rate table		
FRR1	Keyboard mans	F409	Open RS232	FED6	RS232 recieve bit (NMI)		
FBC2	Shifted key matrix	F49E	Perform load	FFIA	Lookup baud rate		
ECØ3	Commodore key matrix	FSAF	Print 'SEARCHING'	FF43	Kybd scan entry during load		
EC44	Graphics/text control	F5C1		FF48	Main IRQ entry		
EC4F	Set graphics mode	F5D2	Print 'LOADING' or 'VERIFYING'				
EC78	Control key matrix	FSDD	Perform SAVE		JUMBO JUMP TABLE		
ECB9	Video chip defaults	F68F	Print 'SAVING'				
ECFØ	Screen line addrs low	F69B		FF8A	Restore vectors to defaults		
EDØ9	Send 'TALK'	FODD	Read time into .A .Y	U8.4.4	Change to user's vectors		
EDØC	Send 'LISTEN'	FOE4	That the Line is a . I	FF90	Control Kernal messages		
EDII	Send control char	FOED	Kernal error messades	FFGA	Send Hilk Sec. addr.		
EDAD	Send to serial bus	F72C	Find any tape header	PF99	Bead/set ton of memory		
EDBN	Illieout on serial	F76A	Write tape header	D644	Read/Set bottom of memory		
FURF	Clear and	F7DØ	rn	FF9F	Scan keyboard		
FDC7	Send TAIK Secondary Addr	F7D7	Set buffer start, end pointers	FFA2	Set timeout for serial bus		
EDDD	Send serial deferred	F7EA		FFA5	Handshake serial byte in		
EDEF	Send 'UNTALK'	F8ØD		FFA8	Handshake serial byte out		
EDFE	Send 'UNLISTEN'	F817		FFAB	Send UNTALK to serial bus		
EE13	Receive from serial bus	F82E	Check cassete switch	FFAE	Send UNLISTEN to serial bus		
EE85	Clock line on	F838	Frint 'PRESS PLAY & RECORD	FFBI	Send Listen to serial bus		
EE8E	Clock line off	F841	Initiate tape read	FFB7	Doed Current I / ctatus		
EE9/	Serial output 'I'	F875	Common tape I/O	FFBA	Set LA. FA. SA		
EEA9	Get serial input & clock	F8DØ	Test I/O complete	FFBD	Set filename addr & length		

#### Printers

OLYMPIA ES-100 DAISY PRINTER, \$1450 for printer and Dataface GRQ-10 RS232 interface, plus \$130 for TNW1000 IEEE to RS232 interface, from Kelley Business Machines and others.

Requires some commercially available, tested interfaces. The Olympia ES-100 is, for me, the answer to letter quality output for as little money as possible. It will NOT do listings very well, since one of the cursor controls causes the carriage to roll back and another causes a 10 second pause. However, for output with WORDPRO or another text processor, it is dynamite. My wife uses it as a typewriter, even when something else is running. I can go back and perform another function by just reaching over and doing it.

To work, plug in the TNW interface to PET, and install the Dataface inside the ES-100 at a 300 baud rate. Has print wheels in "script", "narrator" (large type face) and standard elite or pica. Assembled in Germany, printer seems built with real quality in mind. Overall, this is a super machine.—Ken Barroll

#### PRINTMASTER PRINTER, by C.Itoh; about \$2000 from Leading Edge dealers.

55 cps. daisy—wheel printer. Faster Starwriter F-10. Has optional sheet feeder. Stencil option allows printing 6 instead of 3 copies at once. Also adds 2-color ribbon capability, and has room for a 2K print buffer on board by adding an \$11 chip. RS232 version allows up to 9600 baud. Far lighter, quieter while printing, and lower than the older Starwriter 25. Includes a whisper fan, which is somewhat disturbing, but covers up the power supply noise that bothered me on the F10. Tractor feed, about \$200 extra, is now bi-directional, and VERY well done. Also has a bottom feed slot, missing in the older Starwriter-25. Line-feed switch is quite rapid and convenient for inserting forms. Option switches are now accessible near front of unit. However, the cover no longer simply swings up, as on the 25; removing it takes a good tug, and an interlock won't allow use without it. Also, changing from Pica to Elite is now done with a little DIP switch rather than the large switch on the 25. Fortunately, it is easy to add toggle switches for often-used functions.

The printer is still very well made and looks good. Preliminary manual omits the switch settings, but Leading Edge provided these immediately over their toll-free line. It presumably includes all the  $F-l\emptyset$  features, which are too numerous to list. (A trivial example: it includes not 1 but 3 test modes, depending on which front panel switch is pushed at start-up.) The printer uses Qume control codes, and Diablo ribbons and print wheels, that makes it industry-standard. Has full year warrantee, with service centers around the country.

It would be hard to find a better daisy-wheel printer today at any price. It is selling like hotcakes. The only reason to get a lesser printer for word processing is to save money. Highly recommended for all commercial uses.-JS

#### MX-80/MX-70 FRICTION FEED KIT, \$65 from Orange Micro.

Conversion friction feed kit containing a rubber platen with little rollers that hold the paper straight plus tractor feed sprocket wheels at either end of the platen. Installation takes less than 45 minutes. You can switch back to straight tractor feed in about ten minutes. The kit does not change the printer top's contour. The cover fits as well as ever and the top is almost flat.

Friction feed works fine, but would never do for a long roll. Tractor feed does not work as well as Epson's. Original tractor mechanism engages three sprocket teeth on each edge, which work against a guide holding paper about 90 degrees around the sprocket wheel. When the rubber platen is in place, tractor feed only makes half the contact, with no guides holding paper against the wheels. If the paper is pulled or pushed hard out of the printer, the sprocket holes may rip or throw the paper out of alignment. I left mine in the original tractor-feed mode. If you want friction feed, it's a good product.—JF

#### \*\*\*\*\*\*

#### Interfaces

PROCTOR, \$95 from Skyles Electric Works.

The PROCTOR daisy-chains a number of PET/CBM's (BASIC 2 or 4) to 1 IEEE bus and avoids interfering with each other while accessing IEEE devices. One PC board per computer. Uses three wire connector. You provide IEEE cables. Program at top of memory gives the user an abbreviated disk command set, eliminating SCRATCH and NEW commands. To install, attach a PC board to the parallel user and first cassette port; then connect the PETs via a three wire cable.

Doesn't automatically control IEEE bus. To avoid crashes, all must SYS first. Screen freezes until line is free when using the PROCTOR commands or SYS. This is confusing. Students using BASIC 4 could also SCRATCH a disk.

Relatively inexpensive. Understandable manual with good "test problem-solving" approach. Simple to use and does what it advertises. It's a good solution for a school on a tight budget. Especially recommended for computer assisted instruction, rather than teaching BASIC.-JO

#### TNW232D, \$370 from TNW.

Two channel bi-directional serial to IEEE-488 interface. Cables optional, \$25 or \$35. Refined product, typical of TNW, packaged in large (9x14x2") attractive case. Circuit board clearly identified and well made. Full manual, including schematic and parts layout. Power supply inside case, with true RS232 voltages. Detachable power cord matches current CBM products. Circuit is mostly small chips, with most control via 5 sets of DIP switches. I prefer this to software setup. Two channels are set independently. Has channel for program control of RS232 control lines and allows transmission of RS232 BREAK characters.

NEGATIVES: Uses four IEEE-488 addresses, with a base address that is a multiple of 4, that address +1 for control, and that address +2 for the second channel. This creates a problem for my use--driving an ASCII printer plus RS232 modem. Most terminal programs call the modem device 5, like the CBM 8010; this requires a slight hardware change on the 232D. Does not use the SRQ line of the IEEE-488 bus. Neither does CBM BASIC, but the CBM 8010 modem and some IEEE terminal packages do. TNW hopes to alter Punter's "terminal" program for their interface and modem. To set DIP switches or to change power fuse, you must remove the cover with a screwdriver. Has code correction between PET and true ASCII for Old ROM PETs only. Most major program packages now allow for ASCII printers. Though I have it, I rarely use code correction.

POSITIVES: One of its best features is its plugs. Instead of dangling behind the PET, only a small edge connector attaches to PET. The main connections are at the interface itself, which includes a spare IEEE port for other devices. Most amazing is that it worked perfectly right out of the box; the default switch settings are correct for my printer and modem. Another nice surprise was that the RS232 cable includes both male and female DB25 connectors. If you only need one RS232 channel, consider the cheaper TNW2000 interface (well-reviewed previously), but if you need two channels and can spare 4 IEEE addresses, this is the best interface we've seen. Recommended.—JS

#### Updates:

#### CMC INTERFACES:

CMC interfaces have an ingenious connector that hooks in line with an IEEE-488 edge connector, saving the cost of a cable. However, the connector has a tendency to loosen after a year or so. A preventive measure is to avoid plugging and unplugging the interface. Another is to keep the connector level, by propping it up. A cure, which also helps the PIE-C, is to add a P-I cable so the connection to PET is indirect.-JS

#### PIE-C INTERFACE:

In the Whole PET Catalog, we mentioned that thus far no one had suffered any damage from the excess height of the PIE-C interface from Lemdata Products. Gene Beals of A.B. Computers has since informed us that he personally has broken a connector off a PIE-C board by accidentally opening his PET with the interface installed, and knows of 3 others who have done likewise. Fortunately, the PIE-C breaks before the PET motherboard! Current PIE-C boards include a hook to keep the interface board from flexing the motherboard, but apparently that doesn't help if the computer case is opened with the board in place. JS

#### Upgrades

#### 80-COLUMN CONVERSION BOARD, \$250 plus \$75 installation from Execom.

REVIEW #1: For CBM and PET models with 9" screens, and BASIC 2 or 4. introduced, this board was incompatible with memory-mapped video . But a recent-revision works well with everything; only programs that alter IRQ fail. I am very pleased with it. Installation costs \$75 extra, but is worth it. Doing my own took 12 hours. Board changes are hidden under a 4X6" add-on video board. A \$25 option reverses the character generator, giving black type on a green screen. Without it, characters are either faint or fuzzy, depending on brightness. For another \$25, Execom provides a board to switch between normal and reverse video ROMs. Highly recommended.-JS

REVIEW #2: When you decide that your old 9" screen 16/32K PET has limited use after trying all the games and cheaper word processing programs, but you can't afford \$1500 to get the 80-column screen that you need to do serious processing, this product literally gives you a new machine. For my purposes (to run WORDPRO 4+), I upgraded to 4.0, and added 80 columns (\$325), a 9 character buffer screen editor (\$25), and a reverse character generator (\$15).

BAD POINTS: The 40-column programs must be converted to 80 columns. program CONVERT 80 to 40 won't work, because your machine lacks the 6545 chip.

GOOD POINTS: The 80-column business programs can now run on your machine. I feel that, next to games, word processing is the best use of a computer. With the 9 character buffer option, WORDPRO runs the same. Highly recommended.-JO

#### RB-4 BOARD, \$50 (or \$70 for RB-4) from Better Solutions.

Upgrades old PETs to BASIC 4 ROMs. RB-4a includes an IC clip to eliminate soldering to 5 pins on PET board IC). Versions for Old PETs with 24- or 28-pin ROMs. You must remove PET's circuit board, cut 2 places, and solder 2-7 locations. Illustrated documentation is pretty complete. Bob Mergy gives good aid over the phone and is improving documentation. When the board is installed, you install separately obtained 4.0 ROMs (or EPROM copies). I've made a 2K \$e000 EPROM containing two alterations: 1) a lookup table for graphic keyboards, and 2) a patch to slow screen scrolling and prevent aggravating screen flicker. I've also made a character generator EPROM, which gives upper case with shift and lower-case without. (Write me for details.) HIGHLY recommended if you have experience tinkering with circuit boards.-BA

#### MAGAZINE REVIEWS

JEFFRIES REPORT, \$15 for 6 issues, from the Code Works.

6 page monthly newsletter. Finally, a <u>Cursor Notes</u> with full-size printing. It's good to read Ron Jeffries' comments again. The first issue of his magazine does include both good new information about Commodore's planned 16+ bit microprocessor, and details beyond press releases on the workings of chips in the "64". The <u>Report</u> is well written, well printed, interesting, outspoken, and quite possibly worth its considerable cost.-JS

STRICTLY COMMODORE, \$18 for 6 bi-monthly issues, (twice listed as \$2/issue), from Strictly Commodore, Inc.

Add \$10 to join a planned program exchange. 36 page Canadian newsletter, the size and format of Midnite 1-7. It is "software-oriented" and "devoted to VIC-20, PET, CBM, and SuperPET". Contents include 3 pages of software and hardware they hope to sell by mail, 2 pages of hints, 4 tiny game listings with instructions, 4 reviews, 10 press releases, an ad for another magazine they plan to sell, and several pages about why you should subscribe.

We all have to start somewhere.... As a PUG newsletter, Strictly Commodore would be fine. As a competitor to magazines with similar prices, such as the Transactor, the TorPET, The Paper or current Midnites, let alone Micro or Compute!, it's hopelessly outclassed. Why? For instance, l) in calling MICROCHESS 2.0 "one of the best chess programs available for PET computers", the reviewer shows ignorance of SARGON II and PETCHESS, gives the wrong company name, omits the price, omits the reviewer's name, and neglects to mention which BASICs and screens can use it; 2) the tiny listings are barely readable, and not as good as user group equivalents; and 3) the "Crash-Proof Inputs" hint crashes machines with Upgrade BASIC 2.

The cover is a blatant copy of <u>Compute!</u>'s Commodore logo. As they say, "information from most major publications." Though it hurts to say this about a Commodore resource, NOT recommended.—JS

#### MODEM REVIEWS

TNW103, \$389 from TNW Corporation, plus \$159 for DAA to phone line.

Direct connect 300 baud MODEM, with auto-answer auto-dial. Includes PTERM 103 terminal program. Arrived too late for review, but does exist and work.-JS

PET TERMINAL EMULATOR, from Amplify, Inc.

"It takes about five minutes to install, and has performed flawlessly during the nine months I've been using it. It lets you choose from 3 popular terminals. Best of all, it permits you to keep a program in RAM while you are operating in terminal mode, and to switch back and forth from terminal mode to stand-alone operation with a single command. This makes possible all sorts of nifty maneuvers, like entering screen output from the terminal mode into the PET's memory. Highly recommended!"—William H. Panning

#### UTILITY REVIEWS:

SCREEN PRO, \$40 from KCCI. For 8032, CBM disk and printer.

Allows you to compose a screen. Adds a few more commands, and makes cursor vanish when you are done. Whole screen is then quickly saved as a sequential file on disk. The program is careful about file names, backup copies and so on. Has fast screen—disk interchange. Can also send the screen to a printer. Comes with two CBM printer versions (CBM 2022 and 4022). If you have an ASCII printer, you will have to change the machine language. An average manual tells you where each routine is located and generally how things work.

Includes 2 demo programs. The first is a linked series of files providing a good, efficient way to store and display long lists. Pick the series you want from a menu; the first full screen appears in a second or so, followed by the next, and so on. Hold down a key to stop. You can edit, but cannot sort or search. A series of screens could simulate movement. It takes a second or two to flip, but there is no blank interval. The second demo has screen-files linked in a tree structure, with unlimited branches at each level. The only limitation on screens is disk size—well over 200 on the 8050.

This is not a toy or game; it is the basis of a complete system of information storage. The casual programmer may find this system requires much attention to details (as do ALL good computer-based systems). Author Keith Peterson urges the user to incorporate the system into programs for special needs. If you write a lot of text, this is a neat and efficient way to program. I recommend this system to PET/CBM users who write serious programs needing lots of text or graphic displays.—JF

#### SORT, \$55 from Matrix Software.

REVIEW #1: 2K EPROM used at \$9000. Not for BASIC 1. Machine language sort and screen dump chip. "I've used this \$55 chip from Matrix for a couple of months now and I am very pleased. It solved two of my program problems. A fast screen print and a fast sort. I have never yet had a sort fail on me. I've enclosed the documentation that they send with the chip. It's not much but its all that really needed. I would recommend it to anyone who wants a ML sort and screen-dump in ROM."—Dan Underwood

REVIEW  $\sharp 2$ : According to an underlined section in the Dan's instructions, the screen print ignores PET graphics but works with both 40 and 80 column screens. SORT is a reputable competitor to my own SUBSORT, sold by A.B. Computers and others. Dan neglected to mention that SORT is the only such product to conveniently sort real number arrays. JS

#### SUBSORT Update:

Jim has updated his SUBSORT to use machine-language instead of BASIC to relocate itself in high memory for all CBM/PET BASICs. This makes loading his sort much faster. Owners may update, for our standard disk copying fee of \$15.-ES

#### VIC REVIEWS

#### NEW VIC OFFERINGS FROM HES:

Just after our editorial deadline for this issue, we received a large collection of VIC programs from Human Engineered Software. We have reviewed them elsewhere in this issue with the help of a quickly-assembled committee of brand-new VIC owners. The list of programs reviewed includes five cartridges, each able to work with both stripped and expanded VICs. The new offerings also include 7 cassette games, each of which works on a stripped VIC, chains through instructions first and then the game, requires a joystick, and allows the user to center the screen image. HES Programs have almost always received favorable reviews, not only in these pages, but in every magazine that has tested their wares. They have a reputation for excellent programs and documentation. JS

#### VIC ASSEMBLER REVIEWS

THE ASSEMBLER, \$25 cassette from French Silk.

REVIEW #1: An assembler, editor, and loader package written in BASIC. SLOW!!! Documentation was thorough. Can be used in stock VIC. Editor finds errors before you assemble. The coding is very similar to the old Personal Software assembler. I assembled a file I saved with the PS assembler and it worked!! Looks like an improved version of the PS assembler, for the VIC. Recommended for those who are inexperienced in 6502 assembly language.-MN

REVIEW #2: We were sent a review copy of this program too late to make this issue. The documentation, which seems to be fairly good, shows it to have a lot of power within the limitation of BASIC. HESBAL is its closest competitor at the moment, with apparently fewer features.-ES

Eastern House Software apparently now has ASM/TED for the VIC. If so, VIC users can now take part in ATUG (ASM/TED Users Group). Commodore has also adapted its official assembler to work on the 64. We have heard it is now being circulated by dealer reps, and we hope to be able to review it next time.-JS

#### VIC BOOK REVIEWS

UNDERSTANDING YOUR VIC, \$14 from TIS.

Another TIS manual to learn BASIC programming on the VIC. Author expects user to know high school math and a little BASIC. Slow, but not insulting, stepby-step approach. Tells you what to type, what will happen and what will appear. Works its way through BASIC, mentioning special VIC characteristics. Last 3 sections are particularly well done. First section handles program design in an interesting way, by reinforcing good programming suggestions given at the beginning of the book. Author uses pseudo-code (a structured English) to describe what must be done in a program. He then shows how to convert that to BASIC. This design is continued through next two sections on color and sound. Appendices list programs in full, and describe some mathematical and logical functions.

Some advanced VIC capabilities were left out, especially definable characters. All in all, a good beginner's manual, but those who know how to program a PET won't learn much. Teachers may want a copy just for the way program design is presented! Does a much more complete job than Commodore's.-RB

#### VIC BUSINESS REVIEWS:

#### Word Processors

HES WRITER, by Jerry Bailey. \$40 cartridge from HES. RAM expansion optional, but the instructions don't tell how to use them.

REVIEW #1: For disk or tape and VIC 1515 or IEEE printers. Should be quite adequate for correspondence.-JS

REVIEW #2: Instructions not very clear, but can be understood with a little effort. Holds 121 lines of text. Has good formatting capabilities. Can provide line numbers if you wish. Automatically numbers pages, centers, right justifies and breaks pages. Has full cursor control in edit mode. Much superior to VIC TYPEWRITER because of its formatting controls, with one exception: the VIC TYPEWRITER explains how to use RAM expanders for greater text capacity.—LW

VIC TYPEWRITER, \$17 cassette from Commodore. Easy to use with RAM expanders up to 32K. However, it holds fewer lines of text than HES WRITER and has NO formatting controls. I definitely prefer HES WRITER.-LW

WORD PROCESSOR, \$20 cassette from William Robbins. Version V5.09sd for VIC. See review in CBM/PET/64 review section.

#### Other Related Programs

COPYCALC, \$20 cassette (\$15 with 2nd program) from William Robbins. Version  $\overline{V6.28}$  for VIC. See review in CBM/PET/64 review section.

#### VIC EDUCATION REVIEWS

MATH BALANCE, \$7 cassette from Athena Software.

Educational drill program for balancing equations. It couldn't keep a grade school student's interest for more than 5 minutes. The documentation doesn't tell how to change the difficulty of those problems. Very dull.—MN

TURTLE GRAPHICS, by David Malmberg, \$40 cartridge from HES. RAM expander optional.

REVIEW  $\sharp 1$ : Very good cartridge to start out with if you are learning BASIC, because the commands are letters instead of whole words. Nice manual takes you through everything needed to get started. Has catalog of commands.—CW

REVIEW #2: Good for elementary children who know how to spell. However, 6 year old Jamie Strasma wasn't interested when I offered to let him run it.-AL

REVIEW #3: An "easy to learn" graphics language along the lines of LOGO.-JS

#### VIC GAME REVIEWS

AGGRESSOR, cartridge from HES. Requires joystick.

REVIEW #1: Like DEFENDER. Good color graphics, with constantly changing background (nice figures). Has different levels, but I couldn't figure out how to set them. Took awhile to learn, then easy to play. Fun, but not challenging.-AL

REVIEW #2: Goal is to keep space thieves away from loot while avoiding their fire, somewhat along the lines of Cosmic Jailbreak or Defender.-JS

\$16 cassette from HES. Adapted from DAM BOMBER, by Gunter Koch. Jim Butterfield's game of the same name. Requires joystick.

VIC version has much better graphics than the 8032 version (not just because of the added color!). Adds vertical movement to the bomber. Great sound.-AL

MAZE OF MIKOR, by Gunter Koch. \$18 cassette from HES. Joystick required.

REVIEW #1: MAZE has 3 levels. Good graphics and sound. Instructions are good, but quite lengthy and take a long time to view. Hard to tell which direction rifle is pointing. Fairly easy to play for any age group.-LW

REVIEW #2: It has a lot of instructions which are difficult to understand. Otherwise, it has very good graphics and I enjoyed the game. -CW

#### MILLIPEDE, \$15 cassette from On-Line Software.

REVIEW #1: BASIC and machine language. Needs standard 5K. optional. You must blast the millipede before it reaches the bottom of the screen and hits you. Uses the same characters as the PET version (such as diamonds, clubs and large dots) but with added color. Fair to good sound effects and excellent speed of play. I feel the only draw back of the game is in the graphics; if they had used HI-RES, I would have rated the game excellent. MILLIPEDE can provide hectic and exciting play for the younger gamers and even the people not so young. Recommended-JO

REVIEW #2: "I HIGHLY recommend that you get it. This is a fantastic program!!! Obviously based on Atari CENTIPEDE, with mushrooms, spiders, scorpions, poison mushrooms. Works only with old or upgrade ROMs, 40 columns, on cassette. 52 levels of play. I have barely gotten past level 12!!"-Jeff Porter

#### RENAISSANCE, \$50 cartridge from UMI.

An excellent game of Othello! Uses both joystick and keyboard. levels of play. Excellent use of color - it's easy on the eyes even after a few hours of playing). Screen displays all eight play options: PL (play), CH (change side, useful when losing a game), TA (take back), SE (set the board), HE (help, works only at levels 2-8 and gives you only a suggestion of a good move), LE (level, to choose a level of play), SA (save to tape, an excellent idea, especially on higher levels), LO (load from tape, a necessity from the previous command). Allows only legal moves when playing.

Rates very high as sophisticated computer board game. When we ran RENAISSANCE on the VIC next to the previous PET champion, MICROTHELLO (by Michael Riley), on the 32K PET, RENAISSANCE barely lost at level 1 on both. Haven't tested other levels yet, but RENAISSANCE always beats me at level 3. Price is steep, but is best Othello program for VIC so far, for play and programming quality.-J0

(NOTE: A good book on Othello is How To Win At Othello, by Goro Hasegawa with Maxine Brady, published by Jove.)

SKIER, by Gunter Koch. \$18 cassette from HES. Joystick required.

This game is the most fun one I've played so far! Very good graphics; a cute little ambulance comes out when skier hits a tree! I highly recommend it. 3 different skill levels. Cassette instructions made it very easy to play. I wouldn't get tired of it, because it has so many different random movements.—CW

SNAKMAN Update:

Is the best and most fun to play of any home computer game so far, but still doesn't seem quite as real as the arcade game.—CW

TANK TRAP, by Gunter Koch. \$18 cassette from HES. Joystick required.

[Amie and Chris had a hard time figuring out how to play this one.-ES] They could have done better on the graphics and added some more exciting sounds. Really needs written instructions to understand the object of the game!-AL

TANK WARS, by Gunter Koch. \$18 cassette from HES. Joystick required.

Good graphics and sound. Terrible game, because enemy tank often moves as a mirror image of your tank, making enemy tank really tough to hit. If enemy tank moved in a more random fashion, it could be fairly decent.—LW

PAC BOMBER, by John O'Hare. \$16 cassette from HES. Joystick optional.

Wasn't too exciting. Rather simplistic. All you do is move this guy back and forth to catch falling bombs. Recommended for elementary kids only.—AL

<u>VICTREK & VICTREK 8K</u>, by Gunter Koch. \$18 cassette from HES. Joystick required. 8K version, (untested), requires added memory.

Kiddie Startrek. Should I complain because the 3K Startrek lacks such standard options as phasors and shields, or rejoice that there even IS a Trek for the bare-bones VIC? Easier to master than standard Treks, but I vastly prefer my 24K version.-JS

### VIC MONITOR REVIEWS

HESMON, by Jerry Bailey. \$40 cartridge from HES.

Adapted from Bill Seiler's "Micromon" as enhanced by Arthur Cochrane, et al. Everything you could want in an extended monitor for VIC - more, in fact, than the PET versions. But somehow it isn't as usable as Commodore's similar VICMON. The main problem is the narrow VIC screen, but VICMON has a more pleasing and usable display, even though it only does about half as much. JS

### RESOURCES

Here are the addresses for products mentioned in this issue:

```
252 Bethlehem Pike, Colmar PA 18915
A.B. COMPUTERS
                                   5901 John Martin Drive, Minneapolis MN 55430
AID
                                               2325 McBride, Iowa City IA 52240
AMPLIFY, INC.
                                           55 Central Dr., Farmingdale NY 11735
ASSOCIATED MARKETING SYSTEMS, INC.
                                            727 Swarthmore Dr., Newark DE 19711
ATHENA SOFTWARE
                                            P.O. Box 581, Santa Teresa NM 88008
BETTER SOLUTIONS
                                              P.O. Box 2913, Livermore CA 94550
BRILEY SOFTWARE
CANADIAN MICRO DIST. (CMD)
                                     500 Steeles Av., Milton ONT L9T 3P7 CANADA
CIMARRON CORPORATION
                                  666 Bakert St.-Suite 319, Costa Mesa CA 92626
CONNECTICUT MICROCOMPUTERS (CMC)
                                            34 Del Mar Dr., Brookfield CT 06804
                                            5115 Menefee Drive, Dallas TX 75277
CMS SOFTWARE SYSTEMS (Charles M. Stuart)
                                                  P.O. Box 550, Goleta CA 93116
CODE WORKS
COMAL USERS GROUP & COMAL CATALYST
                                       5501 Groveland Terrace, Madison WI 53716
                                                      Box 325, Milford MI 48042
COMM-DATA SYSTEMS
                                The Meadows, 487 Devon Park Rd., Devon PA 19087
COMMODORE U.S.
                   5000 Arlington Centre Blvd., Po box 20212, Columbis OH 43220
COMPUSERVE
                                             P.O. Box 5406, Greensboro NC 27403
COMPUTE!
                                  221 E. Camelback, Suite 1 Phoenix, AZ 85012
COMQUEST
CONNECTICUT MICRO COMPUTERS
                                            34 Del Mar Dr., Brookfield CT 06804
CYBERIA, INC.
                                                2330 Lincoln Way, Ames IA 50010
DATAFACE INC.
                                         2372 Walsh Ave., Santa Clara, CA 95050
                                   Box 1166, 16260 Midway Rd., Addison TX 75001
ECLECTIC SYSTEMS CORP
EXECOM
                                              1901 Polaris Av., Racine WI 53404
                                            P.O. Box 207, Cannon Falls MN 55009
FRENCH SILK
                                             1429 Maple St., San Mateo CA 94402
HUH ELECTRONICS
HUMAN ENGINEERED SOFTWARE (HES)
                                                71 Park Lane, Brisbane CA 90066
                      c/o Robert Lemon, 326 Joliet St., West Chicago IL 60185
ICUSS NEWSLETTER
                                               P.O. Box 274, Riverdale NY 10463
JINI MICRO SYSTEMS
                                    5214 Blue Ridge Blvd., Kansas City MO 64133
KANSAS CITY COMPUTERS (KCCI)
                                              1820 Terry Ave., Seattle WA 98101
KELLEY BUSINESS MACHINES INC.
LEADING EDGE COMPUTER PRODUCTS
                                              225 Turnpike St., Canton MA 02021
                                               P.O. Box 1080, Columbia MD 21044
LEMDATA PRODUCTS
                                    P.O. Box 438, Hampstead, London NW3 1BH, UK
LEVEL LIMITED
                                       6219 - 13th Av., St. Petersburg FL 33707
MANAGEMENT SYSTEMS ALTERNATIVES
                                            315 Marion Av., Big Rapids MI 49307
MATRIX SOFTWARE
                                                       Box 2044, Orcutt CA 93455
ON LINE SOFTWARE
                                               P.O. Box 595, Placentia CA 92670
OPTIMIZED DATA SYSTEMS
                                     3150 E. LaPalma, Suite G, Anaheim CA 92806
ORANGE MICRO
                                            630 Bancroft Way, Berkeley CA 94710
OSBORNE/MCGRAW-HILL
                                               51 Fremont St., Needham MA 02194
PROFESSIONAL SOFTWARE
                                          38 Franklin St., Northampton MA 01060
RECREATIONAL SOFTWARE SERVICES
                                10610 Bayview, Richmond Hill ONT L4C 3N8 CANADA
RICHVALE TELECOMMUNICATIONS
                                             P.O. Box 3745, San Rafael CA 94912
WILLIAM ROBBINS
                                   231 E S. Whisman Rd., Mountain View CA 94041
SKYLES ELECTRIC WORKS
STRICTLY COMMODORE
                              49 Coachwood Pl. N.W., Calgary ALB T3H 1El CANADA
TOTAL INFORMATION SERVICES (TIS)
                                              P.O. Box 921, Los Alamos NM 87544
TNW CORPORATION
                                            3351 Hancock St., San Diego CA 92110
                              c/o Bruce Beach, Horning Mills ONT LØN 1JØ CANADA
TORPET
UNITED MICROWARE INDUSTRIES (UMI)
                                           3431-H Pomona Blvd., Pomona CA 91768
                                            2895 Zanker Rd., San Jose CA 95134
VISICORP
```

### **ARTICLES**

### Keep the Spirit

by Ralph Bressler

\*\*\*\*\*\*

Those of you who have been regular subscribers to The PAPER or who have picked up an occasional issue will recognize me as the publisher of that late newsletter. Late describes The PAPER in at least two ways. Over the past two years Doug Haluza, the editor, and I have tried to issue The PAPER on some kind of regular basis. We often fell short of our goal. Now The PAPER has combined with the Midnite Software Gazette to bring the readers of both publications the best in reviews, commentary, articles, rumors and answers to their questions. With all of us now working on each issue, I feel sure the readers will get the best information available on time.

I, like many of you, am a veteran Commodore user who had one of the original PETs when they first burst on the scene. I remember some of the first programs I typed in from magazines or created myself. After they were debugged, I traded them with friends to increase my library and show others what I could do. I also remember meeting with other users and discussing the newest bits of information we had gleaned from our machines. These activities became somewhat formalized in program exchanges and newsletters. The program exchanges have flourished, but most of the newsletters have died out. I am really at a loss to explain this phenomenon. Perhaps it is because programmers feel confident writing programs, but get cold feet when they start to write about their programs. several authors asked if I could pay them for articles, and I am sure those that run program exchanges get similar requests. These are not unreasonable or outrageous questions. When you stand on the outside and look in, it must seem like \$20 per subscription or \$10 per disk is enough to make a healthy profit. Let me assure anyone that feels this way that this money barely covers costs and does not begin to pay for the time of those that labor in these causes.

Why then do people spend so much of their time writing articles and programs, only to give them away? Why do others work far into the night to compile newsletters and program exchanges? It is because these people continue to have the spirit that started the free exchange of ideas when the first PET users knew little about their new machine. These people remember the thrill of learning a new technique and passing it on to a friend or a group of fellow users. Don't get me wrong, I am not starting a campaign to canonize these people. I just feel we would be in much worse shape if everyone felt they must be paid for everything they contributed. I also feel that authors should be rewarded in some way. Perhaps a small fee for submitting an article would be possible, but I prefer some kind of contest. Each issue the readers could vote on the best article, and the winning author would garner a small prize. In this way, each author has a chance to win, generating some suspense for both the author and the readers. However, I hope this remains subordinate to the willingness of most people to contribute ideas just to help out other users.

As we start a new publication, I hope everyone will realize they can contribute in some way. Articles and reviews are always needed, as are questions and comments. Many people just need to get over that initial "fear" of writing some of their ideas down. Other readers want to know if you have had good or bad luck with a particular product or company. Maybe you have learned something about a Commodore machine that you think is common knowledge but that others are unaware of. Remember that many users are just starting. Your niche may be to explain some very simple concept in a new way they can understand. Come join with us in the thrill of helping other Commodore users. Help make this magazine one which will continue to grow in quality and readership.

### A Cheap PET to VIC to CBM Interface

by R. Dale Connely

### General Information

If you have ever spent 'hours' uploading or downloading a PET and VIC (or any other CBM computer), then this 'black box' may be for you. I own a VIC-20, a SuperPET and half a PET 2001-32N with Toolkit. For modifying PET programs for the VIC, a Toolkit or BASIC-Aid is essential. To take a favorite 7K program, add color, maybe paddles, joystick or elaborate sound, then crunch it all down to 3.5K requires that kind of help. After 5 minutes saving a program on one machine and loading it on another just to read ?LOAD ERROR, I start pulling hair.

The idea soon came: why not just connect the cassette ports of the two units together? That would cut the time to less than half and remove taped media problems. Well, of course, that didn't work, but while looking through some old PET User Notes, I discovered that Commodore's tape recording (saving) signal is inverted by the tape deck; that is, the highs become lows (or the 0's become l's). However, the tape play (read) signal is NOT inverted. Hmmm.

Having attempted a PET interface once before, I developed a preference for SCHOTTKY ICs when dealing with PET's tape signals. Since A PET to VIC interface requires simple inversion, I chose a 74LSØ4 hex inverter. Its 5VDC power requirement is already available at the cassette port. Point of caution: it is neit her necessary nor desirable to join all six cassette lines from one computer to the other. The 5VDC line is used by the interface, but should be connected to only one computer. The 'motor' line is not used at all. The two 'sense' lines are buffered with steering diodes. I have often used this interface with reliability better than any tape has given, with no problems, even when left on for hours at a time.

Notes:

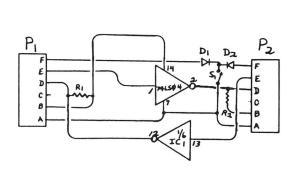
Cassette port pin 'C' is not used.

DO NOT insert the IC until the socket leads are soldered.

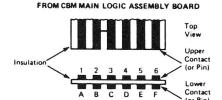
Only two of the six inverters on the IC are used.

Connect the upper and lower pins of each connector contact pair.

Pull-up resistors may be soldered on the connector contacts.



LOGIC SCHEMATIC



Rear or Edge-on View through slot in CBM
Figure 7.9. Simplified view of edge connector J3
with contact identification.

Note A-1, B-2, etc., imply a pin A to pin 1, pin B to pin 2, connection, In some special units, pins 1 through 6 were not connected.

Pin Identification Characters	Label	Description		
A-1	GND	Digital ground.		
B-2	+5	Positive 5 volts to operate cassette circuitry only.		
C-3	Motor	Computer controlled positive 6 volts for cassette motor.		
D-4	Read	Read line from cassette.		
E-5	Write	Write line to cassette.		
F-6	Sense	Monitors closure of mechanical switch on cassette when any button is pressed.		

Table 7.10. Second cassette interface port. CBM pin identification characters, labels and associated descriptions.

### Assembly

Glue the IC socket to the middle of the perf board. Mark pin #1 on the top side and pins #1, #7, #8, and #14 on the bottom or pin side. Locate the diodes and resistors on the socket side so that the pins are near the proper pins on the socket. Incoming wires should also route through the holes in the card near the desired pins from the component side and be soldered on the pin side. Switch Sl is wired off the board and mounted in the case or box top. This is a 'dump' control, not a direction control. It should be mounted as an 'on-off' switch.

Instructions for Use

- (1) Turn Sl off.
- (2) Enter LOAD or LOAD"", 2 on the receiving computer.
- (3) Enter SAVE or SAVE"", 2 on the transmitting computer.
- (4) Both units are prompting now; turn Sl on and leave it on until the transfer is complete. Sl could be wired ON all the time if you remember to enter the LOAD command before the SAVE is begun.
- (5) Check ST when the transfer is complete. You can even verify the dump!
- (6) Remember: when dumping from VIC to PET you may have to reset the PET's memory pointers. If you have a Toolkit, use APPEND instead of LOAD. The most universal method I've seen for LOADing VIC programs on the PET is to enter from direct mode on the VIC: SAVE and on the PET:

FORJ=0TO2: POKE4096+J,0: POKE 4608+J,0: NEXT

LOAD: LIST (if the program LISTs then you're ready, if not:)

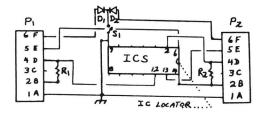
POKE 41,16: LIST (if the program still doesn't list, then:)

POKE 41,18: LIST (program should have LISTed by now.)

If the program STILL fails to LIST, then you had a bad dump and should try again.

### Parts List

Qty	Ref	Description	Shack's #	Price
1 1 2	ICS IC1 P1,2	IC socket, 14 or 16 pin 741SØ4 hex inverter 6/12 pin edge connector (cinch #250-Ø6-90-170) or	276-1999 276-1904	.45 .79
2	R1,2	a 22/44 one cut in two 2.2Kohm resistors	276-1551 271-Ø27	2.99 .19
4-10°		5 conductor wire cable 18-22 AWG 7 strand with		
		shield is best	N/A	
1	Sl	SPST toggle switch	275-612	1.69
2	D1,2	1N4001 (most any diode		
		will do)	276-1395	.49
1		2" by 3" box	270-220	1.69
1		1" by 1.5" perf board	276-1101	1.39



WIRING DIAGRAM

### PET Hi-Res on the MX-80

by Frank Chambers

\*\*\*\*\*

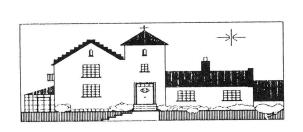
This report describes the high-resolution graphics printouts achievable on the MX-80 F/T Type II with a 16K PET and the Micro Technology Unlimited K-1008-6 Integrated Visible Memory hardware. The Type II is the British-market bit-image model, but similar results should be achieved with Graftrax on an MX-100. Traction-type paper drive is almost a necessity to obtain good paper alignment over any distance. The Type II and the MX-100 print an entire stripe of eight-dot-high bytes in one pass of the print head. This can be selected to be up to either 480 or 960 bytes in the case of the MX-80. The MTU hardware includes memory to store an entire screen's worth of 64000 dots, 320 wide by 200 high. These are also stored in groups of eight dots, but not in the same geometry as the printer. Instead, each byte corresponds to eight horizontal dots. These two schemes can be made to correspond to each other if the printout is oriented at 90 degrees to the screen display. The relations are shown in Figure 1 below.


12345	1	2	3	4	5
*	*****	*			
*				W 1900	
*	Fig lb:			the scree	en
*		memory	stores	them	
*	. 2				
*				• • • • • • • •	
*	3			• • • • • • • •	
****	1 ****			• • • • • • • •	
	T ~~~~	^^^			

Fig la: Five bytes as the printer prints them

Fig lc: Start in the lower left and scan upwards to make printer byte equal screen byte

The listing is a straightforward BASIC program for dumping such a display to the printer. It could be made much faster in machine language, but for my purposes, speed was no advantage. In my system the visible memory resides at \$4000. This may be different in other installations, depending on memory capacity and intended use. To make a cassette or disk record of such a screen, use the monitor to record 8K starting at the visible memory address. This requires 33 blocks per screen for disk. Note that the printout area is not limited to one screen. The dimension corresponding to picture height can be up to 960 dots, limited only by paper width; the other dimension is limited only by paper length.





The program uses only dual-density mode and offers four aspect ratios through use of single or multiple line print. The effects are shown in Figure 2. It's very handy to be able to flip the screen (reverse the on-off status of all dots instantly). The software I use, offered by MTU's British representative, includes this feature - a great improvement over MTU's Keyword Graphics Package.

One control code reported for GRAFTRAX which my Type II does not have is one which homes the printing head after each line to make the printing uni-directional. This prevents vertical alignment from being adversely affected by play in the head drive. However, due to the slowness of the program, the head writes the 128 bytes stored by the printer, and then returns part-way while the printer register is being refilled, so it always prints from left to right. Vertical alignment is so much better than on Commodore printers which use an earlier Epson mechanism that there is no comparison!

```
100 REM: DENSE DUMP: VM TO MX PRINTER: F. CHAMBERS 11/81
110 REM: FOR 16K PET WITH MTU VISIBLE MEMORY AT $4000
120 REM: AND EPSON MX-80 TYPE II WITH IEEE INTERFACE.
125 REM: MODIFY MEMORY LOCATION BY CHANGING UL.
130 PRINT CHR$(147) "ASPECT RATIOS AVAILABLE ARE:
140 PRINT:PRINT "A: 1/2 TO 1
150 PRINT:PRINT "B: 1 TO 1
160 PRINT:PRINT "C: 1 1/2 TO 1
170 PRINT:PRINT "D: 2 TO 1
180 PRINT: INPUT"SELECT ASPECT RATIO (A, B, C, OR D)"; AR$
190 IF AR$="A" THEN LSD=200:MSD=0:RP=1:GOTO 240
200 IF AR$="B" THEN LSD=144:MSD=1:RP=2:GOTO 240
210 IF AR$="C" THEN LSD=88:MSD=2:RP=3:GOTO 240
220 IF AR$="D" THEN LSD=32:MSD=3:RP=4:GOTO 240
23Ø GOTO 13Ø
235:
240 PRINT: INPUT"HOW MANY COPIES"; NC
245 PRINT "OK."
250 POKE 48895,6
260 UL=16384: REM: UPPERLEFT
27Ø LL=UL+4Ø*199
275 REM: SCAN STARTS AT LOWER LEFT TO SIMPLIFY READING BYTES
28Ø OPEN1,4
290 PRINT#1, CHR$ (27) CHR$ (65) CHR$ (8): REM: SET LINE SPACING TO 8/72"
300 PRINT#1, CHR$ (27) CHR$ (67) CHR$ (0): REM: SET 6" FORM LENGTH
310 FOR DWG=1 TO NC:REM: NUMBER OF COPIES
320 : FOR COLUMN=0 TO 39
330 : : AD=LL+CO: REM: ADDRESS IN VM
340 : : PRINT#1, CHR$ (27) CHR$ (76) CHR$ (LSD) CHR$ (MSD);
345 : REM: SETS DOTS PER LINE
350 : : FOR ROW=0 TO 199
360 : : : ON RP GOTO 400,390,380,370
370 : : : PRINT#1, CHR$ (PEEK (AD));
380 : : : PRINT#1, CHR$ (PEEK (AD));
390 : : : PRINT#1, CHR$ (PEEK (AD));
400 : : : PRINT#1, CHR$ (PEEK (AD));
410 : : AD=AD-40
420 : : NEXT ROW
430 : : PRINT#1,CHR$(10);
435 : NEXT COLUMN
440 : PRINT#1, CHR$ (7) CHR$ (12)
445 : PRINT:PRINT"COPY NO. "DWG
450 NEXT DWG
455 CLOSE 1
```

### Easter Dates

by Zoltan Szepesi

\*\*\*\*\*\*

Easter is on the first Sunday after the first full moon of spring. The calculation of its date was the most important application of mathematics to nature in the Middle Ages.

Gauss gave a quite complicated algorithm for this calculation, and later Thomas H. O'Brien of Glasgow simplified it for the years between 1900 and 2099 inclusive. He memorized his procedure and was able to make the calculation mentally. I found his algorithm described by Martin Gardner in the <u>Scientific American</u>' Mathematical Games section (page 17, Feb. 1981) and programmed it in BASIC for the CBM/PET. This short program is shown below:

```
10 PRINT"(clr) DATE OF EASTER FROM 1900 TO 2099":P=0
15 PRINT"
20 INPUT" (down) *TYPE THE FIRST AND LAST YEAR YO WANT TO LIST (Y1,Y2)";Y1,Y2
30 FORY=Y1TOY2:N=Y-1900:P=P+1
40 N1=N/19:A=N-19*INT(N1)
50 Bl=7*A+1:B=INT(B1/19)
60 Ml=11*A+4-B:M2=M1/29:M=M1-29*INT(M2)
700 = INT(N/4)
80 \text{ W1=N+Q+31-M:W2=W1/7:W=W1-7*INT(W2)}
90 D=25-M-W:IFP=1 THENPRINT"(clr)
                                        DATES OF EASTER:Q"
100 IFP<=20 THENS=0
110 IFP>20THENS=20:IFP=21THENPRINT"SQQ";
120 IFP=41THENGOSUB160
130 IFD>0THENPRINTSPC(S);Y;": APRIL";D
140 IFD<=0THENPRINTSPC(S);Y;": MARCH";31+D
150 NEXTY:PRINT" (home) (21down) ":END
160 PRINT" (down) PRESS ANY KEY TO CONTINUE"
170 GETA$: IFA$=""THEN170
18Ø P=Ø:Y1=Y1+4Ø:GOTO3Ø
```

A simple explanation of what is in this program is given below:

```
Statement 40: A is the remainder of N/19
Statement 50: B is the integer part of (7 x A + 1)/19
Statement 60: M is the remainder of 11 x A + 4 - B
Statement 70: Q is the integer part of N/4
Statement 80: W is the remainder of N + Q + 31 - M
Statement 90: D=25-M-W is the date in April, if it is positive;
If D is zero or negative the date is 31+D and is in March.
```

The program can display 40 years' Easter dates at once. If you ask for more than a 40 year interval, the printing stops after 40 years and continues when you press any key.

### A Variable-Length-String Shuffler in RPL

by Tim Stryker

\*\*\*\*\*\*

The article "Card Shuffle" by Bill Batcher in Vol.IV, No. 1 contained an interesting card-shuffling method attributed to Don Coscia. Coscia's method involves taking a string consisting of all of the card names, and pulling randomly placed cards out of this string, compressing the string in the process, until all of the cards are gone. I thought that was pretty nifty, because the other two shuffling methods that Batcher presented had definite problems: the first could (in principle) generate a truly random ordering but would take forever to execute, whereas the second could never be said to generate a truly random ordering, and would take quite some time to run even so. Coscia's method is easily seen to be capable of generating a truly random card ordering, and to run much faster than the other two. The only problem with his method is that it is incapable of handling character strings of variable length.

Thinking about this, I saw that all that would be needed to remove this restriction would be to apply his method to a set of fixed length pointers to strings, rather than the strings themselves. BASIC, however, makes dealing with pointers very difficult (in some instances, pointers can be simulated through array indices, but in this case would be clumsy at best). So, the question became: how best to implement Coscia's algorithm using pointers? Not in BASIC, certainly. Assembly language? Ugh. Pascal? I don't have it (who does, at 175-300 bucks a pop?), and even if I did, I wonder whether it is really set up for this kind of thing. Actually, since I have recently begun marketing a new stack-oriented language of my own called RPL, the conclusion was somewhat foregone. As it happens, RPL is specifically set up to facilitate pointer manipulation of all kinds. And it also happens to incorporate a very nice little primitive called "rotate" (courtesy of Ken Wasserman) which is ideal for the purpose of extracting just one element from a list and compressing it out of the list when done.

The accompanying listing shows an RPL program for shuffling and printing out the English-language names of the 52 usual playing cards. It times itself, finding that it takes just 1.36 seconds to shuffle and print out the whole deck. All but 210 milliseconds of this are taken by the printing operation itself (change what follows the dollar-sign on line 200 to ". NEXT . RETURN" to do the shuffle without printing the results and the process says "FINISHED IN 0.21 SECONDS"). This should be fast enough for most purposes.

Since most of you are not conversant with RPL, the listing will probably not make much sense to you. In general terms, the program mainline consists of nothing more than zeroing the PET jiffy timer ("0 142 !), calling the shuffle routine ("SHUFFLE &"), and reporting how long it took to execute (the rest of lines 110 and 120). The shuffle routine essentially just pushes the addresses of the 52 card-name strings onto its stack (line 190), and then proceeds to apply Coscia's algorithm to that list (lines 200 and 210). The heart of the shuffling process takes place in line 200 with the sequence "RND; FN - (backslash) 2 + \$", which extracts a random one of the pointers from the set remaining on the stack at that point. This sequence is enclosed between the first FOR in line 200 and the NEXT in line 210, which cause it to be executed just 52 times, each time extracting its new random card from a "pool" on the stack with one less card in it.

The above, of course, is hardly an "explanation" of how the program works. Hopefully, your appetite has been merely whetted and you now want to find out more about RPL. It really is a great language: you can get it to do a lot with very few keystrokes, but it doesn't cost you anything in execution time or object space to put in voluminous amounts of comments. It uses the ordinary PET screen editor for program entry, and it compiles very quickly. It can come with an integral "symbolic debugger", if you like, which makes program debugging a

breeze. It generates object code that is exceedingly fast and small, it's very easy to learn and use...and the list goes on. Drop me a line c/o Samurai Software, 14650 Bull Runn Rd 126, Miami Lakes FL 33014 if you are at all curious about it.

```
10 *********************
20 *
30 *
             VARIABLE-LENGTH-STRING SHUFFLING PROGRAM
40 *
         USING THE METHOD OF RANDON-DEPTH STACK ROTATIONS
50 * THE STACK ENTRIES BEING POINTERS TO THE STRINGS THEMSELVES
60 *
7Ø *
       BY TIM STRYKER 12/81 (WITH APPRECIATION TO DON COSCIA)
90 ******************************
110 TESTSHUF: 0 142 ! STRINGSEQ SHUFFLE & 142 @ INT "FINISHED IN " PRINT #
120 60 / STR$ PRINT "." PRINT 60 \ 5 * 3 / STR$ PRINT " SECONDS" PRINT STOP
130 REM
      SHUFFLE IS THE SHUFFLE ROUTINE ITSELF. IT EXPECTS TO BE PASSED THE
15Ø
      ADDRESS OF THE ZERO-TERMINATED SEQUENCE OF STRINGS TO BE SHUFFLED,
      AND IT THEN PRINTS OUT THESE STRINGS IN RANDOM ORDER, WITH COMMAS
16Ø
17Ø
      BETWEEN THEM. IT POPS THE ADDRESS PASSED TO IT BEFORE RETURNING.
18Ø REM
190 SHUFFLE: 0 SETUP: 1 + ; PEEK IF ; # PEEK + 1 + % SETUP GOTO END
200 % . # 1 - 1 FOR RND ; FN - \ 2 + $ # PEEK 1 FOR # FN + PEEK 1 PRINT NEXT
210 . # FN - 1 > IF ", " THEN 13 1 END PRINT NEXT . RETURN
22Ø REM
230
      STRINGSEQ IS THE SEQUENCE OF VARIABLE LENGTH STRINGS TO BE SHUFFLED,
      IN THIS CASE THE NAMES OF THE CARDS IN A STANDARD PLAYING DECK.
25Ø
      THIS LIST MUST BE TERMINATED BY A ZERO.
260 REM
270 STRINGSEQ: ("ACE OF SPADES" "KING OF SPADES" "QUEEN OF SPADES"
280 "JACK OF SPADES" "TEN OF SPADES" "NINE OF SPADES" "EIGHT OF SPADES"
290 "SEVEN OF SPADES" "SIX OF SPADES" "FIVE OF SPADES" "FOUR OF SPADES"
300 "THREE OF SPADES" "TWO OF SPADES"
310 "ACE OF HEARTS" "KING OF HEARTS" "QUEEN OF HEARTS"
320 "JACK OF HEARTS" "TEN OF HEARTS" "NINE OF HEARTS" "EIGHT OF HEARTS"
330 "SEVEN OF HEARTS" "SIX OF HEARTS" "FIVE OF HEARTS" "FOUR OF HEARTS"
340 "THREE OF HEARTS" "TWO OF HEARTS"
350 "ACE OF DIAMONDS" "KING OF DIAMONDS" "QUEEN OF DIAMONDS"
360 "JACK OF DIAMONDS" "TEN OF DIAMONDS" "NINE OF DIAMONDS"
370 "EIGHT OF DIAMONDS" "SEVEN OF DIAMONDS" "SIX OF DIAMONDS"
380 "FIVE OF DIAMONDS" "FOUR OF DIAMONDS" "THREE OF DIAMONDS" "TWO OF DIAMONDS"
390 "ACE OF CLUBS" "KING OF CLUBS" "QUEEN OF CLUBS"
400 "JACK OF CLUBS" "TEN OF CLUBS" "NINE OF CLUBS" "EIGHT OF CLUBS"
410 "SEVEN OF CLUBS" "SIX OF CLUBS" "FIVE OF CLUBS" "FOUR OF CLUBS"
420 "THREE OF CLUBS" "TWO OF CLUBS")
430 (0)
```

The PAPER 40 Oct/Nov 1982

### A Random Bit Generator

by Jim Fowler

Do you have any use for a really fast machine language routine that generates pseudo-random bits? It's not as good as a pseudo-random number generator, since it only outputs a bit at a time, but the bits are arranged in a sequence, so no pattern of bits predominates. That means 100 appears the same number of times as 101, 110, 111, and so forth. Eventually the sequence repeats. One nice feature is that you can assure the repeat length of the sequence is over some minimum value you select in advance. The longer the repeat length, the longer the routine, but even if the repeat length is long the routine is still quite short. I use a program with two constants, A and B. The values you choose for these will determine the repeat length up to 65,535 bits. If you want a longer sequence, let me know. I have the data to write one that will only repeat after more than an octillian bits!! Incidentally, there is a rigorous mathematical proof of the 'randomness' of these bits. The data for the constants (A and B below, but for longer sequences you may need more constants) comes from an article by E. J. Watson, "Primitive Polynomials (Mod 2)" in Mathematics of Computation, vol. 16, pp 368-369, 1962.

The program has a two byte shift register (X1,X2) you can locate anywhere convenient. You must seed this with a non-zero number. Then the sequence will be random once the leftmost bits are transformed. (This could take up to 9 runs of the routine). From that point on, it leaves the carry bit SET or CLEAR in a 'random' way. The accompanying table gives A and B values for the various repeat lengths, up to the maximum in a two byte register. Thus, seed the register, JSR to the routine and use the carry bit as random output.

```
; RANDOM BIT GENERATOR
   Ø33A
                   ; LEAVES CARRY FLAG 'SET' IN
   Ø33A
                  ; A RANDOM WAY AFTER EACH CALL
   Ø33A
                  ; SYS 916 FOR EACH USE
   Ø33A
   Ø33A
                   ;
   Ø33A
                             ORG $0392
   Ø392
                                         ; SET UP TWO BYTE
   Ø392
                   SHIFTl
                             BYT $Ø5
   Ø393
                   SHIFT2
                             BYT $22
                                         ; SHIFT REGISTER
   Ø394 18
                             CLC
                                         ; CLEAR CARRY EACH TIME
   Ø395 ØE 93 Ø3
                             ASL SHIFT2 ; SHIFT BYTE 2 OF REGISTER LEFT
   Ø398
         2E 92 Ø3
                             ROL SHIFT1 ; ROTATE BYTE 1 OF REGISTER LEFT
   Ø39B 9Ø 1Ø
                             BCC END
                                         ; IF CARRY CLEAR, BRANCH TO END
   Ø39D AD 92 Ø3
                             LDA SHIFT1 ; LOAD FROM REGISTER BYTE 1
                                        ; EXCLUSIVE OR W/ A FROM TABLE
   Ø3AØ 49 Ø8
                             EOR #$Ø8
                             STA SHIFT1 ; STORE ACC AT REGISTER BYTE 1
   Ø3A2 8D 92 Ø3
   Ø3A5 AD 93 Ø3
                             LDA SHIFT2 ; LOAD FROM REGISTER BYTE 2
   Ø3A8 49 8Ø
                             EOR #$8Ø
                                        ; EXCLUSIVE OR W/ B FROM TABLE
                             STA SHIFT2 ; STORE ACC AT REGISTER BYTE 2
   Ø3AA 8D 93 Ø3
                                         ; RETURN TO CALLER
   Ø3AD 6Ø
                   END
                             RTS
       TABLE
Rep't length
                    B
                          Rep't length
                                         A
                                               В
              Α
                                              D8
    255
             1D
                    Ø
                              8191
                                         Ø
              8
                                         Ø
    511
                   8Ø
                             16383
                                              AC
              2
                                         Ø
   1023
                   40
                             32767
                                              Ø6
   2047
              Ø
                   AØ
                             65535
                                              2D
              5
   4095
                   3Ø
```

\*\*\*\*\*\* The Midnite / PAPER \*\*\*\*\*\*\*

### COMING UP NEXT ISSUE

Companies have submitted the following programs for Review:

- 1) Marilyn Achtepohl is reviewing Norm Eisenberg's MASTER GRADES 2.1.
- 2) HES's VIC FORTH is available for review by a FORTH user who has a VIC. We have seen the following programs, but not yet reviewed them:
- 1) UCSD PASCAL 4.0 is out, but is unhappy with my graphic 8096.
- 2) VERSACALC exists, but has not yet been reviewed.
- 3) A legitimate VISICALC for the 8096 is a \$20 upgrade—not yet reviewed.

We have lots of fine articles on hand for next time, including an errata sheet for the new Osborne/McGraw-Hill CBM Guide, courtesy of KRP.-JS



### **CAN'T MAKE ENDS MEET?**

We couldn't either. At least, not until 1978 when we began connecting RS-232 devices to IEEE-488 computers with our family of serial interfaces. Three units available for use with Commodore's PET/CBM, the HP-85, Osborne-1 and others, plus our IEEE-488 auto-answer/auto-dial 103 Modem and data communications software. Each interface complete with cabinet, one-year warranty, documentation. Priced from \$129-389. Details from George Masters:



Dept. M., 3444 Hancock St., San Diego, CA 92110 (714) 296-2115 • TWX 910-335-1194 VISA/MasterCard • Dealer Inquiries Welcome



NFW! • DISK-O-MATE™

(Write for Price)

A must for 2040/4040 disk owners. Write protect indicators/switches, power indicator and error beeper.

• "Real World" SOFTWARE (\$17 - \$25)

Word Processor, Mailing List, Catalog, Ham Radio, Frequency Counter.

"OLD" 8K PETs---

• 2114 - TO - 6550 RAM ADAPTER (\$12-\$25)
Replace 6550 RAMs with low cost 2114s. Hundreds Sold!

● 4K MEMORY EXPANSION (\$16-\$62)

Low cost memory expansion using 2114s for bigger programs.

OPTIMIZED DATA SYSTEMS

Dept. G, P.O. Box 595 - Placentia, CA 92670



DISK-O-MATE trademark Optimized Data Systems -- PET/CBM trademark Commodore

# INTELLIGENT SOFTWARE

## FOR THE VIC 20 AND 64

# CHTHLOG 9/1/

My line of Programs (such as it is) consists of the following Products. are written for Commodore computers, and all are written in BRSIC.

1. WORD PROCESSOR; \$30. As its name implies, this program is a word processor. It includes the following features: (1) Right- or left-justified rinting; (2) Full screen-editing for text; (3) Disk and tape file capability; (4) Easy modifiability for use with text-quality RS-232C printers; (6) againation and automatic perforation skipping on tractor-feed printers; (6) is ser-selectable repeating keys, margin size, and double-spacing; and (7) lock-delete, block-insert, and error-trapping in editing mode. The program lock-delete, block-insert, and error-trapping in editing mode. The program sleeve that it is the finest word processor available at this time at the list the finest word processor available at this time at the price, for any machine. (This catalog was written using word processor and a VIC-1515 printer.) Requires a minimum of 12k of memory (8k expansion).

2. MORD PROCESSOR PLUS; \$50. This is the same word Processor as above with the following additional features: output to EITHER the VIC Printer or a RS-232 printer, a disk file catalog, and a spool routine (formatted output to disk for later printing). Included with the program is MRIL LIST, below Requires 12k and a disk drive.

3. MAIL LIST; \$20. This program allows the user to create and edit an addressee file; prints mailing labels; and prints the formatted spool file, addressing it from the addressee file, and printing any number of individually addressed copies, allowing mass-mailing tasks to be accomplished. Requires 12k and a printer (disk drive recommended).

4. COPYCALC; \$20 (\$13 if ordered with another program). Copycalc is a simplified version of the 'electronic spreadsheets' that are becoming extremely popular for use on Personal computers. It allows the user to set up a visible grid of numbers on the screen, and use the VIC's screen-editor to make changes in the grid, with the totals reflecting the changes. It does NOT have the Power of a machine-language spreadsheet program, but it does not cost \$200 either. It is available for the standard (5k) VIC, or, (with added functions), for the 8k-and-up expanded VIC.

 BRSEBALL MRNAGER; \$20. This program maintains offensive statistics for baseball or softball league of up to 150 players. It generates reports on a super, team, or the entire league. It requires 12k of memory (8k expansion).

All programs: support the VIC printer (modifiable to other printers), so cassette, and include documentation. BASIC 4.0 versions available, as specify hardware configuration when ordering. Programs available from

S E

Robbins

BOX

3740

Dealer

inquiries

invited.

Rafae

S

94912

### **NEW PET/CBM SOFTWARE**

Let Computer Mat turn your Pet into a Home Arcade!

ASTEROIDZ — Its your ship vs. a swarm of killer gammaroidz. You are on a collision course and must destroy them before they blast you into the next galaxy. Four levels of play. Has hyperspace keys that move you around. Arcade style entertainment at its finest. Great graphics and sound.

MUNCHMAN — How many dots can you cover? It's you against the computer munchers ZIP and ZAP. Can you clear the maze first or will they get you? Number keys move you up, down, right and left. GREAT GRAPHICS AND SOUND.

Cass 8K \$9.95

TARGET COMMAND — Its you against a barrage of enemy lazers that are aimed at your ammo dumps. Sight in on the targets and score as many hits as you dare. As your skill increases so does the the difficulty — (5 levels to select). This is an arcade-style game with great graphics and sound effects. A must for your PET/CBM.

ALL OUR SOFTWARE RUNS IN 8K
OLD NEW ROM — 40 CHR. SCREEN
WRITE FOR FREE CATALOG OF VIC/PET SOFTWARE
PLEASE ADD \$1.00 PER ORDER FOR SHIPPING
COMPUTER MAT • BOX 1664M • LAKE HAVASU CITY, AZ. 86403

### Having trouble learning to use your computer?

Reference manuals don't teach. Most BASIC texts don't cover specific personal computers.

TIS solves these problems with step-by-step books tailored for your machine.

For PET/CBM

For OSI CIP/C4P

Understanding Your C1P/C4P ......\$ 9.95
A Workbook of BASIC Exercises

For VIC

Money Back Guarantee. VISA/MC accepted All prices include UPS or 1st Class postage.

TIS INC

Total Information Services, Inc. Box 921, Dept. MSG Los Alamos, NM 87544



### Northampton, Massachusetts 01060

programs are supplied on a C-30 cassette and run in the basic, unexpanded Catalog of software currently available for the VIC-20 computer. All VIC-20 memory (approximately 3500 bytes free) unless otherwise noted.

- Interactive program plays a version of the popular card game "Five Card Charlie". Card-counting facilitated by use of 52-card color-coded decks, reshuffled after every eight hands or so. Automatically revalues aces down from eleven to ome if total of player's hand exceeds Colors and sound. Player begins with \$100.00 and attempts to parlay sum into huge fortume. Dealer pays double for "Blackjack" or \$7.95 plus \$1.00 shipping and handling. ä
- 8K BLACKJACK. Requires at least an 8K memory expander to rum on the VIC-20. As above, but more sound effects and colors. Also uses a 6-deck (312-card) shuffled shoe just as casinos do, and automatically counts the cards played; the "COUNT" command gives total number of cards played from the shoe and how many of each value card have been dealt. Makes development of a "card-counting" system to "beat the house" even easier. This however, the special commands to cheat will not be included with the program unless specifically requested with your order. \$12.95 plus \$1.00 version of the program even allows the player to cheat, by either seeing the next card before you draw, or by "peeking" at the machine's hand; since this may detract from the enjoyment of the game for some players, shipping and handling. 3
- ace, for example). Select your play option (go on through the pack, place the card on the board, or move any card or string of cards in accord with customary playing rules). You've won when (and if) you've managed to build four ace-high strings (running from ace down to two) of alternating out a 7-card by 13-card board (7 columns, 13 rows), and deals out seven remaining cards to find ones playable on the board (red king on a black SOLITAIRE. This program allows you to play one of the many versions of the card game "solitaire" using your VIG-20 and your color television The player then goes through the pack of engrossing screen instead of a pack of cards. On your screen, the program prints color. Program also allows play from two up if that is your preferred method... will even allow you to cheat! This one is hours of engrossing fun. \$10.95 plus \$1.00 shipping and handling. cards face up in the top row. ÷
- screen. "Palette" cassette actually contains two versions of this program: one completely automatic with machine-selected color-changes, another more "pictures" on video cassette (if you own a video recorder). An responsive to user control -- stop the picture's progress and change the color in mid-stroke. This one's great to put on and have running at a party— your guests will find it very absorbing to watch. Save your abstract artist of our acquaintance found these programs spellbinding-Paints abstract wividly-colored artworks on your television we hope you will too! Both "Palette" programs available on the same for \$7.95 plus \$1.00 shipping and handling. PALETTE. 4.

All orders shipped within three working days of receipt. Specify the program or programs desired and enclose your check payable to Recreational Software We appreciate your order! or program

### ATHENA SOFTWARE

### \*ロバーいにく H H H SOFTWARE FOR EDUCATIONAL

SCreen HUNT & PECK - Find the letter or number displayed on the and set a color/sound reward. Don't you wish you were typing at 4. For ages 4 to 8.

#4 . UD

BALANCE - This Program teaches the concept of equality using addition problem appear on one side of the balance. On the other side the easily understandable idea of a Pan balance. The student sees an value of the unknown that will balance the equation. Correct answers are rewared with sound and a colorful display. After 10 Problems an evaluation is given. For ages 7 to 10. is a number added to an unknown. The student is asked to supply the MAHH

\*6.95

Ó

9

errors are counted and a total score is given. Each problem is randomly generated. B, b, c and x are Positive or negative integers. The number of problems per quiz is easily changed. For ages 10 to 16. ALGEBRA - The on screen instructions clearly explain a method of solving the equation ax+b=c for x. The student, after studying the instructions, types '9' and the quiz begins. For each Problem, a timer counts down from 188 to give the student a score. After 5 Problems,

numbers NUMBERS - This Program teaches the student to factor and to determine if a number is Prime. The student controls the Pace of the lesson. If a mistake is made, the Program will review. For ages 9 PRIME

CONVERSIONS - Do you need to convert from Pounds to kilograms? Inches to centimeters? Fahrenheit to Celsius? With 'Conversions' you get over 50 combinations of length, weight and temperature. Angstroms, ight-years and degrees Kelvin included. For ages 11 to adult. 9

#6.95

9

VECTORS - This program adds over 10 vectors. The magnitude and angle for each vector is entered. When a magnitude of 0 is entered, the program computes the resultant x, y and total magnitudes, and resultant angle. You may use de9rees or radians. For a9es 12 to adult. ≉6.95 6 9

9

þ

Add \$1.50 for Postage and handling. All tapes will run on the standard memory and are school tested. New Programs are being Produced. Send for a free catalog. \* Vic-20 is a registered trademark of C.B.M. Inc

### ATHENA SOFTWARE

19711 DE Swarthmore Dr., Newark, 727

### VIC PET APPLE SOFTWARE

**GRAPHVICS** - super graphics package adds 18 commands to VIC BASIC. Plot 152 x 160 points. Hires & Multicolor modes on same screen! Text & graphics screens. Save/load pictures to/from tape or disk. Req. 3K/8K expander. W/sample programs & user's manual. \$25 [\$30].

VIC/PET VIGIL - Interactive Games Language - Program your own or play the 9 games included. With 60+ powerful commands. Easy to learn. VIC version has color and sound (requires 3K/8K expander). Complete with user's manual. \$35 [40].

VIC/PET PIPER THE MUSIC MACHINE - Simplest way to compose, conduct and play music. Complete control of notes, rests, volume, repeats, tempo. W/sample compositions and user's manual. \$25 [\$30].

VIC HIRES/MULTICOLOR GRAPHICS UTILITIES - Add graphics to VIC BASIC. Requires NO extra memory. Plot points, lines and boxes in fine detail. 104 x 152 points. W/sample programs and manual. \$20 [\$25].

- VIC/PET TINY BASIC COMPILERS Produces true 6502 code. Subset of BASIC supports all floating point operations. Compiler listing optional if you have memory (16K PET, 8K expander VIC). For OLD, NEW, 4.0, 8032 PET or VIC with 3K/8K expander. \$25 [\$30].
- NEW VIC JOYSTICK DRAWING Paintbrush for VIC MULTICOLOR mode pictures. Requires 3K/8K expander and a joystick. \$15 [\$20].
- NEW I-CHING for VIC colorful fortune teller gives you insite into your life from an Oriental perspective. Includes manual and 275 page guide. Requires 8K expander. \$30 [\$35].
- NEW VIC BASIC Reference Card Only \$2.50 [\$3.00].


**PET MACHINE LANGUAGE GUIDE -** hidden talents in your Old, New or 4.0 ROM PET/CBM. 30+ routines fully detailed. \$9 [\$11].

**PET TINY Pascal PLUS** + - structured language. Editor, Compiler and Interpreter. All programing constructs and graphics. For NEW/4.0/8032 ROMS & 32K memory. Disk \$50 [\$55]; cassette \$55 [\$60].

APPLE II DYNASOFT PASCAL - complete dev't system. Editor, Compiler, Interpreter & Supervisor. Data types: scalars, char, array, pointer, integer. Hires, Lores, machine language interface, sample programs, user's manual. Disk \$50 [\$55]; W/optional source code \$85 [\$90].

VIC BUDGETEER - Get control of your expenses with this visual planner. Requires 3K/8K expander. Available September. \$25 [\$30].

VIC MACHINE LANGUAGE GUIDE - Available September. \$10 [\$12].



### **ABACUS SOFTWARE**

P.O. Box 7211 Grand Rapids, Michigan 49510 **616/241-5510** 






### **ORDERING INFORMATION:**

**FREE POSTAGE.** Unless noted, prices are for cassette. **Add \$3.00 per DISK package.** Foreign prices in [ ]. Manuals available separately for inspection, creditable towards purchase of software \$5.00 each [\$7.00 foreign]. All orders must be prepaid in US Dollars via International Money order or by VISA, MC, ACCESS, Eurocard.

### **Skyles Electric Works Presents**



### The VicTree™

- ...Leaves your new Vic (or CBM 64) with 35 additional commands.
- ...Branches out to most BASIC 4.0 programs.
- ...Roots into most printers.

New from Skyles: the VicTree, a coordinated hardware and software package that allows your Vic to branch out in unbelievable directions and makes it easier than ever to do BASIC programming, debugging and to access your disk. And the new VicTree provides routines to interface the Vic to the powerful ProNet local network. 8kb of ROM — 4kb for the BASIC commands, 4kb for disk commands and interfacing to ProNet — plus 4kb of RAM for miscellaneous storage. Perfect not only for the new Vic but also for the Commodore 64. Unbelievably simple to use and to install, the VicTree gives you all the additional BASIC 4.0 commands to allow most BASIC 4.0 programs to work on your new Vic or CBM 64.

Now only \$89.95...or \$99.95 complete with Centronics standard printer cable. (Cable alone \$19.95.) Available now from your local dealer or order through your Visa or MasterCard toll free: (800) 227-9998 (California, Canada, Alaska, Hawaii: (415) 965-1735) or send check or money order directly to:

Skyles Electric Works

231E South Whisman Road Mountain View, CA 94041 (415) 965-1735